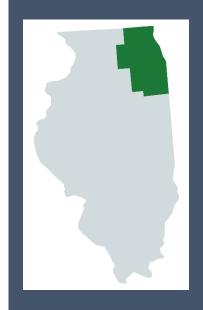
NORTHEAST ECONOMIC DEVELOPMENT REGION (NEEDR)

Regional WIOA Plan, 2020-2024





CHAPTER 1: ECONOMIC & WORKFORCE ANALYSIS

A. Provide an analysis of the:

1.	. Economic conditions including existing and e	emerging in-demand	industry sectors a	and
00	ccupations (Sec. 679.560(a)(1)(i))			

Targeted industries, high-impact industry clusters, and in-demand occupations
Industries and occupations with favorable LQ
Industries and occupations with demand projections based on growth
Industries and occupations with demand projections based on replacements
Industries and occupations considered mature, but still important to the economy
Industries and occupations considered emerging in the Regional economy
Sources of supply and demand data used to determine the targeted industries,
occupations, and skills

Introduction to Labor Market Information

The data analysis update is based on a two-year timeframe of 2018-2020. There were many moving parts during this time from an extreme low unemployment in the region pre-pandemic to an erratic 2020 and 2021. The 10-year projections are a best guess based on 2018 data or 2020 data. The labor force landscape is changing with a decline in the region's workforce and real-time data is not available to assist the region in analyzing the true impact of the pandemic on industry and underserved groups.

Using the data to map out a plan for recovery is going to require enhanced work from the Regional Integrated Business Team to best understand the industry pains and areas of opportunity for real-time services. Looking at this data through an equity lens requires an analysis of the workforce in 2021. This population makes up the region's labor force decrease from 2018 to 2020 and have rejoined the workforce. There are lingering challenges contributing to certain groups not rejoining the workforce and these challenges pose needed service strategies that the region can focus on in the near and long term. The current data sets do not capture this information.

As industry continues to be challenged with filling open positions, the region will continue to see changes in the skills and education requirements, changes in wages and benefits, and movement in the workforce seeking out better jobs, wages and work/life balance not readily captured in data.

Overall and based on the following data snapshot – Illinois has not experienced a slight increase in employment from October 2020 to October 2021 and the region has not experienced any additional decline in industry employment during the year. The state of Illinois and region have remained relatively consistent and stationary in terms of 2021 industry data. This does signify a level of resiliency in the region due to the diversity of the industry and workforce. The rest of the chapter will provide updated data and discuss more about the COVID-19 National Health Emergency and workforce equity.

Through the Illinois' Workforce Innovation and Opportunity Act (WIOA) Unified State Plan, the State has provided direction on analysis of economic conditions. The Illinois Northeast Economic Development Region (NEEDR) plan will use similar analysis in this plan update. Table 1 details the changes in gross domestic product (GDP), employment, and earnings for the NEEDR, Illinois, and United States between 2008-2013, 2013-2018, and 2008-2018 and 2008-2020. Data was collected through the U.S. Bureau of Economic Analysis.

Between 2018-2020 the NEEDR's GDP fared well when compared to the state and trailed slightly to the national GDP rate. The NEEDR experienced employment growth during the ten years of 2008-2018 – outpacing the state and national growth but that employment growth changed in 2020 with the NEEDR experiencing a measurable decrease between 2018-2020 (-25.08%); a greater decrease than the state (-22.34%) and experienced and a substantial decrease compared to the national rate which actually reports a growth rate of 3.35%. Earnings increase in NEEDR, state and nation were reported between 2008-2018. A data set has not been made available for 2018-2020 but based on the experience it can be inferred an earnings increase continues across the NEEDR, state and nation.

Table 1: Region vs. Illinois vs. Nation: Change in GDP, Employment, and Earnings Over Last 10 12 Years

	Gross Domestic	Product (\$)		% Change				
	2000	2042	2020	00.40	40.40	00.40	40.00	
	2008	2013	2018	2020	08-13	13-18	08-18	18 -20
NEEDR ¹	4797B	5464B	6544B	650,1B	13.9%	19.8%	36.4%	-0.64%
Illinois	646.4B	739.6B	865.3B	837.0B	14.4%	17.0%	33.9%	-3.27%
USA	14.7T	16.8T	20.6T	20.6T	14.1%	22.6%	39.9%	
	Employment		% Chang	ge				
	2008	2013	2018	2020	08-13	13-18	08-18	18-20
NEEDR	5,350,959	5,372,343	5,804,719	4,348,549	0.4%	8.1%	8.5%	-25.08%
Illinois	7,553,059	7,503,158	7,952,370	6,175,547	-0.7%	6.0%	5.3%	-22.34%
USA	141,576,000	141,103,000	153,133,000	158,257,411	-0.3%	8.5%	8.2%	3.35%
	Earnings				% Chang	je		
	2008	2013	2018	2020	08-13	13-18	08-18	
NEEDR	235,057,437	247,876,619	302,130,647	NA	5.5%	21.9%	28.5%	NA
Illinois	303,356,416	320,099,420	382,942,059	NA	5.5%	19.6%	26.2%	NA
USA	6,534,248,000	7,113,178,000	8,888,491,000	NA	8.9%	25.0%	36.0%	NA

Source: U.S. Bureau of Economic Analysis; Regional Data, GDP & Personal Income; Personal Income and Employment by County and Metropolitan Area, Compensation of Employees by Industry; Gross Domestic Product by County and Metropolitan Area, GDP in current Dollars.

Location quotient is a helpful way of better understanding how concentrated a specific industry is in a Region compared to the nation and what makes a Region "unique" in comparison to the

¹ The NEEDR Region is comprised of 10 Illinois counties: Cook, DeKalb, DuPage, Grundy, Kane, Kankakee, Kendall, Lake, McHenry, & Will

national average. Industry sectors are defined in three separate groupings based on location quotient. These grouping detail the level of demand the industry is in the Region:

- **Leading Industries**: industries that are expected to grow during the projection period, and which are important within the state (i.e., have a location quotient greater than 1.0)
- **Emerging Industries**: industries that are not strongly represented in the current economy (i.e., have a location quotient that is less than 1.0), but are expected to grow during the projection period.
- **Maturing Industries**: industries that are important within the state but are not expected to grow during the projection period.

Table 2 details industry sectors in the NEEDR at the 2-digit NAICS (North American Industry Classification System) level, as well as employment changes between 2018-2028, location quotient and demand.

The top industries in the NEEDR at the 2-digit NAICS level based on projected employment numbers in 2028 are Professional & Business Services (823,948 jobs); Health Care & Social Assistance (607,025 jobs); Leisure & Hospitality (473,404 jobs); and Retail Trade (411,425 jobs). These top industries have not changed but each industry's projected job growth is being reported at a much smaller percentage with Retail Trade reporting the greatest decline in jobs, losing over (8,000) jobs. The Health Care & Social Assistance industry reports the greatest job change of 7.1% or 40,000 jobs. Manufacturing and Wholesale Trade are two of the leading industries from the previous reporting period of 2016-2026 that are now reporting a decline in jobs: Manufacturing losing 7,548 and Wholesale Trade losing 3,141.

Leading industries in the NEEDR include are now reported as Transportation & Warehousing; Professional & Business Services; and Financial Activities.

Table 2: Regional Employment By Sector

NAICS Title	2018 Employment	2028 Employment	Net Employment Change	Percent Employm ent Change	Locatio n Quotie nt	Demand
Professional & Business Services	806,801	823,948	17,147	2.1%	1.28	Leading
Health Care & Social Assistance	566,862	607,025	40,162	7.1%	0.93	Emerging
Leisure & Hospitality	447,417	473,404	25,987	5.8%	0.95	Emerging
Retail Trade	419,677	411,425	(8,252)	(2.0%)	0.92	Maturing
Educational Services	379.868	385,456	5,588	1.5%	0.93	Emerging
Manufacturin g	381,748	374,200	(7,548)	(2.0%)	1.04	Maturing

Financial Activities	315,852	323,986	8,134	2.6%	1.28	Leading
Wholesale Trade	230,195	227,054	(3,141)	(5.2%)	.093	Maturing
Government	219,570	215,284	(4,286)	(2.0%)	*	Mature
Transportatio n & Warehousing	237,481	242,125	4,644	2.0%	1.36	Leading
Self Employed Workers	194,382	192,014	(2,368)	(2.0%)	0.69	N/A
Other Services	190,691	188,243	(2,448)	(1.3%)	1.00	Maturing
Construction	160,843	163,635	2,792	1.7%	0.76	Emerging
Information	75,849	71,904	(3,945)	(5.2%)	0.93	N/A
Utilities	12,823	13,124	301	2.3%	0.80	Emerging
Agricultural Production	10,708	10,984	276	2.6%	0.24	Emerging
Natural Resources & Mining	1,408	1,522	114	8.1%	0.07	Emerging

Source: Illinois Department of Employment Security

Referencing Table 2 above, data shows industry clusters in the Region identified as LEADING, EMERGING and MATURING based on employment projections 2018-2028. Attachment A provides a crosswalk between the detailed (3-digit) industry clusters and the occupational pathways for the Region. This crosswalk identifies occupations related to the industry clusters identified LEADING, EMERGING and MATURING.

Table 3 below details the top occupations at the 2-digit SOC (Standard Occupational Classification) level. The top occupations in the NEEDR in 2018 included Office and Administrative Support Occupations (598,305 jobs); Sales and Related Occupations (443,897 jobs); Food Preparation and Serving Related Occupations (355,783 jobs); Transportation and Material Moving Occupations (460,632 jobs); and Management Occupations (360,619 jobs).

Office and Administrative Support Occupations makes up the largest percentage share of occupations in the NEEDR in 2018 and is projected to experience a decline in jobs between 2018-2028 (-72,269 jobs) (as is Food Preparation and Serving Related Occupations (-72,457)). It also has the greatest number of average annual job openings due to replacement jobs. Sales and Related Occupations is projected to experience the greatest decline in jobs between 2018-2028 (-88,453).

The job change in NEEDR is being reported at a -337,493 with only seven to the top twenty-two occupations reporting a level of positive job change. Healthcare Support Occupations is projected to add the greatest number of jobs during that same time period (19,747 jobs) and Transportation and Material Moving Occupations employment change reports the largest number of average annual job openings due to growth.

Occupations with the high LQ score include: Transportation and Material Moving Occupations (1.26); Management Occupations (1.26); Legal Occupations (1.26); Business and Financial Operations Occupations (1.13).

Table 3: Regional Employment by Major Occupational Sector

			% Share		Employment Change		LQ	_	Annual Job s Due To:
SOC	Job Title		of 2018 Jobs		Job Change	% Change		Growth	Replace- ment
43- 0000	Office and Administrative Support Occupations	598,305	12.9%	526,036	(72,269)	(12.1%)	1.05	2,775	61,371
41- 0000	Sales and Related Occupations	443,897	9.5%	355,444	(88,453)	(19.9%)	0.95	1,092	48,934
35- 0000	Food Preparation and Serving Related Occupations	355,783	7.6%	283,325	(72,457)	(20.4%)	0.87	2,729	52,736
53- 0000	Transportation and Material Moving Occupations	460,632	9.9%	461,725	1,093	0.2%	1.26	5,866	56,827
11- 0000	Management Occupations	360,619	7.7%	343,131	(17,488)	(4.8%)	1.26	2,800	27,298
51- 0000	Production Occupations	291,967	6.3%	248,154	(43,813)	(15.0%)	1.09	2,380	28,849
25- 0000	Education, Training, and Library Occupations	276,062	5.9%	275,880	(182)	(0.1%)	1.07	2,651	23,871
13- 0000	Business and Financial Operations Occupations	278,816	6.0%	290,562	11,746	4.2%	1.13	2,651	24,446
29- 0000	Healthcare Practitioners and Technical Occupations	251,834	5.4%	252,780	946	0.4%	1.00	2,137	13,703
49- 0000	Installation, Maintenance, and Repair Occupations	153,994	3.3%	145,509	(8,485)	(5.5%)	0.87	1,306	14,008
15- 0000	Computer and Mathematical Occupations	144,249	3.1%	146,169	1,920	1.3%	1.02	1,613	11,647
39- 0000	Personal Care and Service Occupations	134,403	2.9%	116,826	(17,577)	(13.1%)	0.91	1,508	17,772
37- 0000	Building and Grounds Cleaning and Maintenance Occupations	151,310	3.3%	139,602	(11,709)	(7.7%)	0.91	890	19,346
47- 0000	Construction and Extraction Occupations	153,588	3.3%	139,240	(14,348)	(9.3%)	0.70	1,035	15,135
31- 0000	Healthcare Support Occupations	171,442	3.7%	191,189	19,747	11.5%	0.86	3,104	26,286

33-	Protective								
0000	Service	110,225	2.4%	93,528	(16,697)	(15.1%)	0.98	324	11,259
	Occupations								
17-	Architecture and								
0000	Engineering	3 61,705	1.3%	55,055	(6,200)	(10.0%)	0.77	400	4,521
	Occupations								
27-	Arts, Design,								
0000	Entertainment,	00.000	4.00/	70.404	(0.050)	(40.00()	0.00	674	0.070
	Sports, and Media	82,063	1.8%	73,101	(8,962)	(10.9%)	0.93	671	8,273
	Occupations								
21-	Community and								
0000	Social Service	71,036	1.5%	74,551	3,515	4.9%	0.92	990	8,071
	Occupations	, 2,000	2.570	7 1,332	3,313		0.52	330	3,072
23-	Legal	46 914	1.00/	46 702	(112)	(0.2%)	1.26	270	2 264
0000	Occupations	46,814	1.0%	46,702	(112)	(0.2%)	1.20	270	3,264
19-	Life, Physical,								
0000	and Social	27,274	0.7%	34,744	1,654	5%	0.84	595	3,602
	Science	33,090	0.770	34,744	1,034	370	0.04	333	3,002
	Occupations								
45-	Farming, Fishing,	5,640							
0000	and Forestry	6,139	0.1%	6.022	(118)	(1.9%)	0.18	96	1,027
	Occupations	·	100.00/	1017.70	(227 422)	(= ac()		27.000	-10.000
	TOTAL	4,653,261	100.0%	4,315,768	(337,493)	(7.3%)		37,890	510,366

Source: Emsi Burning Glass 2021.4 Occupational Data

2. Employment needs of employers in existing and emerging in-demand industry sectors and occupations (Sec. 679.560(a)(1)(ii)

The NEEDR has chosen to focus sector efforts on the following industries, with the understanding that information technology (IT) underlies all of these and is an important economic driver in its own right:

- Healthcare and Social Assistance (and Life Sciences)
- Manufacturing (with an emphasis on Advanced Manufacturing)
- Transportation and Warehousing

As outlined in Table 2, these sectors are critical to the NEEDR economy and are emerging or leading sectors. NEEDR has broadened its understanding of the Healthcare industry to include the broader Life Sciences industry, in keeping with the State Plan, and recognizing the value to the local economy of industry that bridge sectors such as pharmaceuticals, food manufacturing, environmental and ecological sciences, biotechnology and more. Local Workforce Innovation Areas (LWIA) in the NEEDR also focus on additional sectors as warranted by local conditions.

The economic impact these industries have in the NEEDR is considerable. Table 4 details the aggregate effect on jobs for the Region by industry.

Table 4: NEEDR Annual Impact By Sector (Event Size = 100)

Added	Direct Jobs	Indirect Jobs	Induced Jobs
Jobs			

Healthcare (62)	100	25	13	77
Jobs to Earning Multiplier	100	\$1,988,247.75	\$1,054,373.72	\$5,394,450.23
Manufacturing (31-33)	100	47	29	164
Jobs to Earning Multiplier	100	\$4,880,979	\$2,537,140	\$12,13,942
IT	100	35	14	141
Jobs to Earning Multiplier	100	\$2,710,298.4	\$1,034,898	\$9,359,893
Transportation and Warehousing	100	37	14	93
Jobs to Earning Multiplier	100	\$ 3,069,717	\$ 1,405,264	\$ 8,081,305

Source: Emsi Burning Glass 2021.4, Illinois Department of Employment Security, Bureau of Economic Analysis

Table 5: NEEDR Changes in Taxes on Production and Imports (TPI) 2022

	Local	State	Federal
Healthcare	\$826,568	\$648,893	\$351,451
IT	\$1.3 M	\$1.1 M	\$734,489
Manufacturing	\$4.8M	\$4.1M	\$2.6M
Transportation and Warehousing	\$ 2.5M	\$ 2.0 M	\$672,166

Source: Emsi Burning Glass 2022.1

Manufacturing is, and continues to be, a sector with tremendous innovation. The Region has always been at the forefront of technological innovation in this industry and intends to maintain that place in national leadership. The manufacturing sector also is a driver in terms of sales and employment creation in the Region.

Table 6 shows the percent change of Total Nonfarm Employment in the region for the LWIAs and the state of Illinois. NEEDR and Illinois have experienced similar rates in some Total Nonfarm Employment categories; all NEEDR rates determined are positive.

Table 6: Total Nonfarm Employment

Over the Year Percent Change (October 2021)

	NEEDR	Illinois
Total NonFarm Employment	1.5%	3.4%
Construction	2.3%	5.2
Education & Health Services	1.4%	1.2
Financial Activities	.7%	(1.1)
Leisure and Hospitality	12.1%	13.1
Manufacturing	.2%	.8
Professional Services	5.0%	5.6
Retail Trade	.9%	.8
Transportation, Warehousing & Utilities	10.4%	8.4

3. Knowledge and skills needed to meet the employment needs of the employers in the Region, including employment needs in in-demand industry sectors and occupations (Sec. 679.560(a)(2))

What are the targeted	career pathway	v clusters in	the Region
what are the targeted	career patriwa	y ciusteis iii	tile negioi

- ☐ What are the skills that are in demand in the Region?
- ☐ How well do the existing skills of job seekers match the demands of local businesses?

The Region is targeting the four main industry sectors of Healthcare and Social Assistance, Manufacturing, Transportation and Warehousing, and Information Technology for its work overall, and each is also an area where the Region has developed comprehensive career pathways.

In 2016 the Region received funding from DCEO and hired a consultant (EDSI, Inc.) to develop industry guides and manuals, industry and occupational focused PowerPoint templates, industry sector information sheets, and demand occupation information sheets. This project is intended to aid both One-Stop staff and job seeking customers in understanding opportunities in the nine county Region in the four main industry sectors:

- Healthcare
- Information Technology (industry-occupation hybrid)
- Manufacturing
- Transportation/Logistics (including Wholesale Trade)

The guides and manuals incorporate career pathway materials and information to help individuals, workforce career counseling staff, other staff and business customers in developing pathway-focused training and worker preparation activities. Additionally, the Region utilizes the Illinois Pathways web platform as well as tools developed and utilized by community colleges in the Region and from other sources to provide graphic pathway maps and the details that align with them.

The table below details the most in-demand technical skills for each of the targeted industries in the NEEDR as identified in job postings within those industries in the Region. Technical skills

are updated with a focus on more advanced technological skills, process improvements, customer service and direct care.



Table 7: Technical Skills for Targeted Industries in the NEEDR

Healthcare	Information Technology	Manufacturing	Transportation & Logistics
 Nursing 	 Salesforce 	 Packaging & 	 Warehousing
Basic Life	 Finance 	Labeling	 Palletizing
Support	 Customer 	 Auditing 	 Forklift Truck
 Cardiopulmonary 	Success	 Warehousing 	 Auditing
Resuscitation	 Agile 	• Finance	 Supply Chain
(CPR)	Methodology	 New Product 	 Packaging And
 Medical Records 	 Customer 	Development	Labeling
 Caregiving 	Relationship	 Process 	 Colocation
 Nursing Care 	Management	Improvement	Flatbed Truck
 Treatment 	 Software as a 	Supply Chain	Operation
Planning	Service (SaaS)	 Forecasting 	
	 Automation 	 Accounting 	

Source: Emsi Burning Glass 2021.4; Job Posting Analytics

4. Regional workforce considering current labor force employment and unemployment data, information on labor market trends, and educational and skill levels of the workforce, including individuals with barriers to employment (Sec. 679.510(a)(1)(iv) and Sec 679.560(a)(3))

- ☐ How is the Region changing in terms of demographics, labor supply, and occupational demand?
- ☐ What special populations exist in the Region, what is their magnitude, and what are the policy and service implications to meet the needs of these individuals?

Labor Force Size, Demographics, Employment and Unemployment

Table 8 details the labor force statistics of the NEEDR between 2008-2020. The greatest employment figure was reported in 2018 when the NEEDR had a total of 4,318,702 individuals employed; it has since declined to under 4M in 2020. Unemployment in the NEEDR has continually decreased since 2010 and has hit its lowest mark in 2019 with 174.008. 2020 reflects the economic downturn as a response to the pandemic with the NEEDR reporting the highest number of unemployed since 2010 and subsequently the lowest number reported in the labor force over the twelve years of data and lowest number reported employed. A greater number exited the labor force in 2020.

Table 8: Labor Force Statistics in the NEEDR, 2008-2020

Year	Labor Force	Employment	Unemployment
2008	4,535,480	4,254,512	280,968

2009	4,516,319	4,054,537	461,782
2010	4,510,185	4,032,421	477,764
2011	4,495,876	4,045,713	450,163
2012	4,519,778	4,104,093	415,685
2013	4,538,130	4,123,341	414,789
2014	4,521,819	4,198,899	322,920
2015	4,521,725	4,254,200	267,525
2016	4,559,757	4,298,215	261,542
2017	4,526,044	4,307,103	218,941
2018	4,499,862	4,318,703	181,159
2019	4,488,081	4,314,073	174,008
2020	4,350,675	3,914,978	435,697

Source: U.S. Bureau of Labor Statistics, Local Area Unemployment Statistics, 2010-2020

The unemployment rate for the NEEDR was experiencing a continued decline since the Great Recession in 2010 when the unemployment rate was reported at its highest at 10.7% and experienced the lowest unemployment rate in 2019 at 3.9%. In 2020 the region experienced a jump in the unemployment rate to 10.0% - contributing to this rate was the labor force participation and the number employed were reported at it lowest during the 2008-2020 reporting timeframe. NEEDR unemployment rate trends along the line of Illinois and the United States and experienced a higher unemployment in 2020.

12.0 10.0 8.0 6.0 4.0 2.0 0.0 2008 2009 2012 2017 2020 2010 2011 2013 2014 2015 2016 2018 2019 NEEDR - Illinois U.S. Rate

Figure 1: Unemployment Rate, 2008-2020

Source: Illinois Department of Employment Security, Local Area Unemployment Statistics, 2008-2020

The NEEDR population in 2020 was reported at 8,838,190 – an increase of 138,132 since 2010 and reporting a higher portion of Illinois population in 2020 at 68.98%. The largest demographic population was White, followed by Hispanic (22.9%), Black (16.3%), Asian (7.8%), Two or More Races (1.65%), and American Indian or Alaskan Native (0.1%). Two populations, Hispanic and Asian groups have shown marked increases in the region during the past decade. The diverse population in the region contributes to the region reporting over 30% of the residents speak a language other than English at home – this percentage is higher than the statewide level of 23.1% and national level of 21.6%.

The NEEDR Region has an aging population. The population cohorts that increased the most between 2011-2021 were the cohorts from 55-64 and over 65 years of age with a net increase of 440,421. All other age cohorts experienced a decline in the population numbers with the greatest decline in the working-age cohort of 35-54 with a decrease of (213,407) and the future workforce under the age of 19 recording a decline of (207,520).

The statewide median income for all households was \$65,886, which is 5% higher than the national level of \$62,843. In Illinois, median income for married couples with children was \$107,172 and the counties in the region range from DuPage County reporting just under \$140,000 and Kankakee and DeKalb counties reporting below \$100,000.

Table 9: Population by Age in the NEEDR, 2011-2021

Age Cohort	2021 Population	2011-202	21 Change	2021 % of Cohort
Under 5 years	495,766	(81,249	(14.1%)	5.8%
5 to 19 years	1616,636	(207,520)	(11.4%)	18.8%
20 to 34 years	1,799,091	(61,880)	(3.3%)	20.9%
35 to 54 years	2,249,512	(213,407)	(8.7%)	26.1%
55 to 64 years	1,085,836	81,844	8.2%	12.6%
65 years and over	1,369,019	358,577	35.5%	15.9%
TOTAL	8,615,860	(123,635)	(1.4%)	100.0%

Source: Emsi Burning Glass 2021.4

Table 10: Population by Race/Ethnicity in the NEEDR, 2011-2021

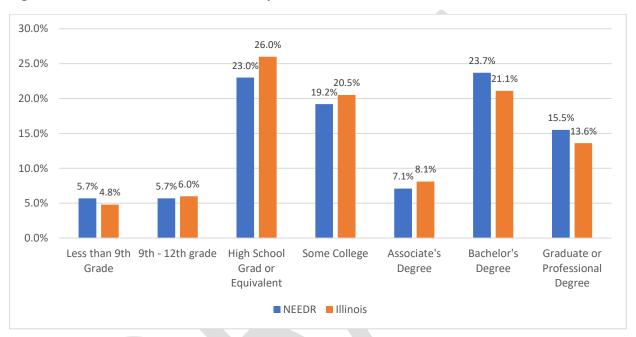
Race/Ethnicity	2021 Population	2011-2021 Change		2021 % of
				Cohort
White	4,366,042	(332,218)	(7.1%)	50.7%
Hispanic	1,972,964	130,842	7.1%	22.9%
Black	1,407,969	(83,536)	(5.6%)	16.3%
Asian	672,723	126,377	23.1%	7.8%
Two or More Races	141,800	28,578	25.2%	1.65%
American Indian or Alaskan	10, 10,653	(620)	(5.5%)	0.1%
Native		(020)	(5.5%)	0.176
Native Hawaiian or Pacific	2,124	197	10.2%	0.0%
Islander		197	10.2%	0.0%

Total	8,615,860	(123,635)	(1.4%)	100.0%
-------	-----------	-----------	--------	--------

Source: Emsi Burning Glass 2021.4

NEEDR reports a more educated population of 25 and over, reporting over 65% continued education past high school compared to Illinois reporting over 63%. The NEEDR has a higher educational attainment of those with a four-year degree or higher than the state. Nearly a quarter of the Region's population has a Bachelor's degree (23.7%) and 15.5% have a Graduate of Professional Degree.

Figure 2: Educational Attainment of Population 25 & Over, NEEDR



Less Than 9 th Grade	9 th – 12 th Grade	High School Graduate or Equivalent	Some College	Associate's Degree	Bachelor's Degree	Graduate or Professional Degree	Total
340,964	337,900	1.365,774	1,142,113	420,840	1,403,954	922,622	5,934,167

Source U.S. Census Bureau, 2015-2019 American Community Survey, Table S1501

Labor Market Trends and Education and Skill Levels including individuals with barriers to employment

The NEEDR's labor market is characterized by high educational attainment and a large labor force. Since 2018, there has been a decline in the workforce for NEEDR, the distribution across typical entry-level education has not shifted but the median income has increased at all levels. As has been the trend, occupational skill requirements continue to increase in many industries, both across the nation and in the northeast Illinois Region, as are the typical entry-level educational attainment. Table 10 details the 20120 employment by typical entry-level education in the United States.

Table 11: Employment, Wages, and Projected Change in Employment by Typical Entry-Level Education (employment in thousands)

Typical entry-level education	2020 Emplo	2020 Employment		Median annual wage, 2020 ⁽¹⁾
Total, all occupations	153,533.8	100.0	7.7	\$41,950
Doctoral or professional degree	4,204.0	2.7	8.9	\$110,160
Master's degree	2,782.8	1.8	16.4	\$76,800
Bachelor's degree	36,407.8	23.7	9.9	\$78,020
Associate's degree	3,274.8	2.1	10.5	\$55,870
Postsecondary nondegree award	9,542.7	6.2	9.7	\$41,520
Some college, no degree	3,868.9	2.5	3.0	\$37,770
High school diploma or equivalent	59,150.7	38.5	5.1	\$39,070
No formal educational credential	34,302.1	22.3	8.9	\$27,510

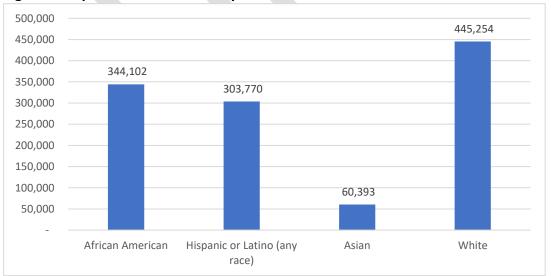
Footnotes:

Note: The occupational employment and growth rates shown in this table include projected growth in all jobs from 2020-30, not just entry-level jobs. Entry-level education reflects 2020 requirements—BLS does not project educational requirements.

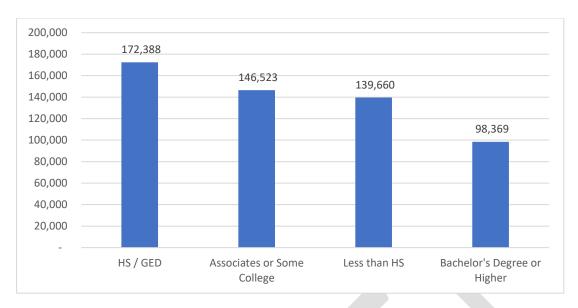
Source: Employment Projections program, U.S. Bureau of Labor Statistics

The education and skill levels of individuals with barriers to employment are an ever-present challenge in the NEEDR. Approximately 12.5% of the population in Illinois are below the poverty level compared to 13.4% nationwide. About 44.6% of the population in poverty worked full-time, year-round. In contrast, 32% of the working age population living in poverty do not work and 23.3% of the population living below poverty report working part-time or seasonally. Figure 3 details the population living below poverty in the NEEDR.

Figure 3: Population Below Poverty



⁽¹⁾ Data are from the Occupational Employment and Wage Statistics program, U.S. Bureau of Labor Statistics. Wage data cover non-farm wage and salary workers and do not cover the self-employed, owners and partners in unincorporated firms, or household workers.



Source: U.S. Census Bureau, 2015-2019 American Community Survey, Table S1701

The NEEDR has approximately 837,608 people with disabilities in the region. Over one-third of individuals presenting with a disability are of working age between the ages of 35-64 and an additional 11% between the ages of 18-34. Only 21.4% of the individuals with a disability in the NEEDR are reported as self-cared.

The NEEDR has approximately 302,962 veterans in the region. Over 55% of the veterans are age 65 and older. Overall, the 67% of the veteran population in the region has some college or post-secondary degree.

Table 12 provides a snapshot of additional target population statistics in the NEEDR, as provided by the state.

Table 12: Target Population Statistics

Low-Income Indicators	
SNAP Households, Monthly Average 2020	673,651
SNAP Cases, Monthly Average 2020	1,270,996
TANF Cases, Monthly Average 2020	14,762
TANF Persons, Monthly Average 2020	39,010
Foster Care Indicators	
Total Foster Youth, October 31, 2021	8,835
Foster Youth- Foster Care	3,737
Foster Youth- Relative	4,363
Foster Youth- Institution or Group Home	394
Other Foster Youth	341
DOC Indicators	
Adult Prison Population by Sentencing Region, June 30th,	15,513

Adult Parolee Population by Region of Residence, June 30,	11,912
Average Daily Juvenile Detention Population, June 2021	225.3
Other Indicators	
Single Parents	
Male Householder with own children, no partner present	33,239
Female Householder with own children, no partner	173,029
Adult Population at Risk	
Foreign Born Population	1,640,432
Age 18+ without high school diploma	773,633

Source: EDR 4 Northeast 2022 Data Packet

Subpopulations with barriers to employment in the Region which are targeted by the Regional system include:

- Basic skills deficient. Title II entities throughout the Region work directly with individuals to raise basic skill levels. Title II adult basic education plans align with WIOA Regional and Local plans.
- Individuals with Disabilities. The Illinois Department of Human Services Division of Rehabilitation Services (DRS) works to ensure that individuals with a disability have access to assistive technology throughout the One-Stop system, access to Employer Networks/Ticket To Work programs, and a coordinated Regional network of organizations. Vocational Rehabilitation is an active, vibrant partner in the Region providing professional services to this population, including job readiness for youth, Pre-employment training services, comprehensives evaluations, vocational counseling and access to assistive technology, and staff that serves customers at various sites such as, local high schools, and community-based organizations. The Bureau of Blind Services offers individualized services for the blind and visually impaired individuals and businesses that hire these individuals throughout the Region.
- Returning citizens. There is an effort across the Region to prepare returning citizens for reentry into the workforce. The One-Stop system across the Region partners with local court, health and mental health groups, county jails, the Department of Corrections and a network of organizations and providers to deliver work-readiness training and make connections to employers hiring.

Service/policy implications of these targeted population groups include the need for more intensive career services including more intensive upfront job readiness/essential skills services prior to employment and training. Making it imperative that partners implement service integration to ensure the right mixture of career services are being delivered to the priority populations throughout the one-stop system. The One-Stop service integration action plans provide the framework for partners to leverage programs and services to increase service strategies when working with individuals with barriers to employment.

Local Workforce Innovation Boards set priority of services policies. These local policies include priority of service for veterans and qualified spouses, persons receiving public assistance, and low income and/or basic skills deficient individuals as well as individuals with a disability. Local areas take steps to promote awareness in the employer community about the benefits of hiring special populations, particularly Veterans, Individuals with Disabilities, and others prioritized for workforce services by the State of Illinois. As noted in Chapter II, local areas invest in a variety of strategies to serve individuals with barriers to employment across partnering agencies including TANF, Title II, CDBG, Title V, IDES, the Department of Corrections, Veterans Affairs, community based organizations and Small Business Development Centers among others.



B. Describe the development and implementation of sector initiatives for in-demand

- ☐ Identify any regional sector partnerships that are inactive or have disbanded since the prior planning cycle. What other public-private partnerships exist in the region that could support sector strategies and what is their role in planning?
- ☐ What neutral conveners with the capacity to help establish sector partnerships exist in the region and what is their role in planning?

The NEEDR has significant experience in sector-based workforce initiatives. The Workforce Partners of Metropolitan Chicago (WPMC) is a consortium comprised of the Directors of the Workforce Development Boards (WDBs) and the Title I providers in the NEEDR. This group formed a formal partnership more than 15 years ago. Since then, WPMC has been working together for the purpose of conducting WIOA planning and implementation, integrating Regional business services, developing workforce sector strategies, and coordinating activities with WIOA core partners, economic development entities, community colleges/training providers, and other stakeholders. WPMC recognize that the economic vitality of each local area and county is impacted by cross-geographic issues and that geographic boundaries are often meaningless to businesses and residents. WPMC also realize the importance of collaboration to produce a greater impact across the Region. WPMC focuses on Regional initiatives aimed at supporting business and sustaining the Region's economic vitality. By building a progressive system of change strategies and initiatives, WPMC support an education and workforce system that can be more closely aligned with what industries need in a quality workforce and ensures continued economic growth of the Region and the state.

The Workforce Partners of Metropolitan Chicago are committed to building a demand-driven

workforce system that provides skilled employees for employers and develops real career opportunities for job seekers and career changers. The system makes it easy for business to access qualified applicants and an abundance of workforce development services. In terms of the COVID-19 National Health Emergency, regional leadership will keep track of industries such as Transportation & Logistics, Ecommerce, and Hospitality that experienced lingering effects of the pandemic.

Each local area has a Business Service Team (BST) that implement job development and job placement and layoff aversion initiatives and a range of work-based opportunities including On-the-Job Training (OJT), Customized or Incumbent Worker Training, Paid Work Experience, and Re-Entry. BSTs are the teams that facilitate services and workshops in response to the Worker Adjustment and Retraining Notification (WARN) and coordinating and delivering hiring events and resource fairs. BST serve the Regional business community contributing to various sector-focused committees and/or initiatives.

The WPMC have initiated a Regional Integrated Business Services Team (BST) for NEEDR made up of the individual BST's from each of the seven local workforce areas, including all partners' business facing staff. The goal of the Regional Integrated Business Services Team is to coordinate business services across the Region, including addressing needs of Regional businesses, integrating core partner agencies (and other partners in the future), identifying and sharing best practices, discussing challenges and identifying solutions, and engaging in professional development activities. Key accomplishments include hosting regional hiring events, Business U, sharing promising practices, joint business meetings, and coordinating responses to major employers with large and critical needs. The BST works with local, Regional, state and federal elected officials and others on the creation of policy and implementation of workforce initiatives designed to decrease unemployment and increase skilled workers. As businesses and employers relocate to the Region and expand across the Region, the BST has responded through customized hiring and talent connection events. Amazon is the most recent employer to open multiple facilities across the Region and utilize the local One-Stop systems to meet immediate and ongoing hiring needs.

In LWIA #7, the Business Relations and Economic Development (BRED) Unit collaborates with local and national business communities to develop diverse and innovative projects and programs to meet their business workforce needs as well as the needs of those seeking employment opportunities. BRED has modeled specialization for the wider BST, with their Business Relations Specialists each assigned to focus one or more of the Region's high growth, high demand industry sectors. They support the wider Regional BST by offering expertise in each of their targeted industries.

The WPMC have formed a coalition with the Community College Presidents in the NEEDR – the Northeastern Illinois Workforce Coalition (NIWC). The coalition was originally formed as a result of the Critical Skills Shortage Initiative (CSSI) sector work more than a decade ago and continues to coordinate sector-driven and employer-focused initiatives. The members of the coalition meet quarterly, have developed key strategies to work together on, have joined together on

grant applications, shared information and coordinated resident and business services throughout the Region. NIWC has continued to expand this in-district tuition model for WIOA customers receiving tuition vouchers. It is an agreement that workforce boards and community colleges have agreed to, charging in-district tuition for all students accessing WIOA ITAs.

In 2019 WPMC received a grant from the Illinois Department of Commerce and Economic Opportunity (DCEO) to hire and support two Regional Apprenticeship Navigators. Working primarily in the Healthcare, Manufacturing, and Transportation, Distribution and Logistics sectors (and the technology related to these sectors), the Navigators are working with local business service teams or resource teams to identify employers interested in establishing or expanding apprenticeship programs, including pre-apprenticeship and youth apprenticeship programs.

In 2019 WPMC began working together on incumbent or current worker training projects. WPMC received a grant from DCEO to support incumbent worker training in the TDL and manufacturing industries. WPMC targeted projects that cover at least three of the seven workforce areas in the Region. WPMC completed a project with Ford Dealerships throughout the Region training current technicians. In addition, WPMC has completed Regional training projects with multiple TDL businesses across the Region training incumbent workers in equipment maintenance management.

While individual areas regularly interact with their philanthropic peers in the workforce development space, no major coordinated projects have been developed at the Regional level. The NEEDR partner workforce areas and WPMC have this as a priority and will capitalize on existing relationships such as that with the Chicagoland Workforce Funders Alliance, a partnership of more than 30 foundations and other funders focusing on workforce development.

Working together on Regional sector initiatives goes as far back as the state's Critical Skills Shortage Initiative (CSSI) through which the Region applied sector-based labor market analysis to workforce investments across the Region. More recently workforce, education, economic development and human services entities have collaborated on significant sector projects. The infrastructure, relationships and lessons learned from these projects will drive the Region's sector-based programs into the future. These Regional initiatives tend to be grant-funded and the NEEDR has been competitive in receiving these funds. All initiatives are driven by the Region's employer-led local workforce boards.

The Region works across a broader range of sector-based partnerships, including business-led partnership and not contingent on grant funding including partnerships with Regional economic development groups, state and Regional business and industry associations; community college advisory boards; Small Business Administration; and Anchor institution advisory committees.

Collaboration across partners and the Region will continue to focus strategies around Regional partners engaging with small employers and employers in in-demand industry sectors and

occupations. Work with community colleges will continue to focus around industry sector talent development especially where industry-recognized credential attainment is necessary. Business service teams and One-Stop partners work with partners such as IDES, DRS, DCEO RED team to work with local businesses and Regional employers.

The Region will promote entrepreneurial skills training and microenterprise services working with the IWIB and the Business Integration Team to meet the goals set out by the Illinois Integrated Business Services Team. A representative from the Region serves on the Illinois Integrated Business Services Team and shares information with WPMC and partners as the Region works towards integrated business services. In addition, the Region actively fosters relationships with Regional foundations with a vision and mission on workforce strategies and ongoing coordination with Illinois Office of Minority Economic Empowerment to develop outreach and training grants for workforce skills enhancement

In addition to sector initiatives in the Title I program, there has been significant development in Title II programs to align adult education with sector-specific career planning and skills training. A number of the Region's community colleges offer the Integrated Career and Academic Preparation System (ICAPS) model, through which adult education students (including ESL, Adult Basic Education, and Adult Secondary Education) simultaneously receive basic skills instruction that is contextualized to a specific industry sector and credit-bearing, industry-recognized college coursework that leads to a credential for jobs with family-sustaining wages. These programs offer robust support services, cohort models, team-teaching strategies, and yield high completion rates in various career cluster areas, such as Manufacturing, Healthcare, IT, and TDL. All Title II- funded adult education providers (colleges and community-based organizations) in the Region also provide at least one bridge program for adult learners, which help transition underprepared adults to career pathway programs. These programs deliver contextualized instruction and career planning in Healthcare, Early Childhood Education, Industrial Arts/Manufacturing, IT, TDL/Automotive, and Office Administration.

One example of a provider that has established a sector partnership and developed a career pathway training program in the Region is the Jane Addams Resource Corporation (JARC). JARC operates the Manufacturing Career Pathways Bridge Training Program which is a training program to equip job seekers with industry-related skills needed to secure employment and progress along their career pathway in the manufacturing sector. Career pathways training allows low-skilled job seekers to combine work and education while obtaining in-demand postsecondary credentials. Orientations include an overview of the targeted industry including labor market data, a map of the pathway or occupational ladder within the industry, a listing of occupations and average earnings as well as a thorough overview of the specific Career Pathway Bridge Training Program pre-requisites and WIOA eligibility requirements. Prior to starting the training program each participant must have a thorough understanding of the expectations and rules of the program. The program includes career exploration, contextualized instruction that integrates reading, math and language skills with industry and occupation knowledge and "hard" or technological skills as well as instruction in soft skills and

job seeking skills such as job interviewing and resume development. The training may also include internships, work experience and site visits to employers.

The Region's local areas have been successful in utilizing WIOA funding as well as private funds to implement a wide array of business-led sector initiatives. These include:

- The Chicago Cook Workforce Partnership (The Partnership)'s workforce system includes One-Stop "Sector Centers" in three industries in the Region. National ABLE Network operates a sector center for IT businesses and job-seekers interested in information technology careers. The Chicagoland Retail & Hospitality Sector Center is operated by Pyramid Partnership, Inc. and the Chicagoland Healthcare Sector Center is operated by ResCare Healthcare. Additionally, the Partnership delivers ConstructionWorks, a contract from the Illinois Toll Highway Authority (Illinois Tollway), somewhat similar to a sector center with a focus on expanding access to employment opportunities in construction for populations traditionally not well represented in the skilled trades. ConstructionWorks delivers recruiting, facilitates pre-apprenticeship and builds career pathways through apprenticeship and into employment, as well as focusing significantly on retention and advancement in the industry.
- Four Chicago-area hospitals (Ann & Robert H. Lurie Children's Hospital of Chicago, NorthShore University HealthSystem, Rush University Medical Center, and the University of Chicago Medicine) are partnering with the regional workforce entities to create a new healthcare pathway program to help existing employees in entry-level and majority non-clinical roles transition to medical assistant roles. Healthcare system partners view this innovative collaboration as a vehicle to fill high-demand jobs and increase talent retention and advance front-line employees. The hospitals, all members of the employer-led Chicagoland Healthcare Workforce Collaborative, worked with partners, including Malcom X College, West Side United, Civic Consulting Alliance, World Business Chicago, and the Chicago-Cook Workforce Partnership to create a structure that provides incumbent worker training to employees at no cost while mitigating risk for the employers.
- The Workforce Partners of Metropolitan Chicago (WPMC) have successfully implemented sector initiatives over the past decade. Several of the initiatives noted here have demonstrated results that met the needs of the industries, increased the number of customers earning industry credentials and obtaining employment, and developed regional promising practices that continue to be replicated in like projects.
 - The Accelerated Training for Illinois Manufacturing (ATIM) program brought together a regional network of manufacturers, Local Workforce Boards Illinois workNet Centers (also known as WorkNet Centers but referenced as Illinois workNet Centers throughout this Plan) economic development organizations, and industry associations working together to develop industry awareness tools and communications; screening candidates and identifying workplace competencies. Participants earned industry credentials and occupational competencies in paid work experiences/internships or

employment.

- The Health Professions and Opportunity Program (HPOG) grant from the U.S. Health and Human Services Department trained low-income individuals in healthcare occupations. The initiative was a unique partnership among the Region's Local Workforce Boards, the Illinois Department of Human Services (IDHS), community colleges and community-based workforce organizations Through bridge educational programs and occupational training the initiative provided access to healthcare careers for TANF participants and other low-income individuals.
- A Job Driven NEG Grant funded a Regional project that provided services, occupational
 and work-based training, certification(s) and job placement in the information
 technology sector, focusing on long-term unemployed job seekers, recipients who have
 been profiled as likely to exhaust benefits, and foreign-trained immigrant workers who
 qualify as dislocated workers and face barriers to obtaining employment in their trained
 field or profession.
- Lake County Workforce Development has worked with partners to launch the Lake County Workforce Ecosystem – a business outreach and workforce solution initiative led by a core partnership of Lake County Workforce Development, Lake County Partners, and College of Lake County. The Ecosystem drives talent development through an industry sector strategy.
- The Workforce Board in Will County is a part of the Will County Community Friendly Freight Plan. This unique plan is aiming to address issues of land-use and community livability in this fast-growing business sector in the County. The Freight Plan will encompass a holistic planning approach covering freight mobility, land-use integration, workforce development, education/training and community livability. Workforce issues were identified by Freight companies in the County to be one of the top concerns of growing the industry locally and as such will be carefully considered and addressed in the plan.
- DuPage County has developed a healthcare talent pipeline in conjunction with Edward-Elmhurst Health and Northwestern Medicine to increase volume of patient care technicians and medical assistants in the local workforce area-- conducting outreach for those career paths, steering more WIOA eligible individuals toward that need, using incumbent worker training to train/promote current workers in areas like housekeeping or patient transporting, etc.

There are many other sector-based initiatives in the Region that are either led by local areas or with which Local Workforce Boards and system partners collaborate. Sector initiatives not described above are listed in the table below. These are examples and not meant to be a comprehensive list of sector initiatives that have been discussed regionally for purpose of sharing innovation, identifying areas of improvement, expanding participation locally and regionally, and documenting processes and successes for possible regional replication.

Table 13: Other Regional Sector Initiatives

Initiative	Key Partners	Geographic Area	Industries Targeted
Pharmacy Tech Program	 Waukegan High School College of Lake County Walgreens 	Lake County	Healthcare
Healthcare Professional Education Consortium Rosalind Franklin University led consortium of education leaders focused on workforce solutions in healthcare sector	 Rosalind Franklin College of Lake County McHenry Community College Universities/Colleges Lake County Partners Lake County Workforce Board McHenry County Workforce Network Northwestern Medicine Private Sector 	 Lake County McHenry County 	• Healthcare
National ABLE Network IT cohort training and work experience	 Nation ABLE Network Job Center of Lake County Lake County Tech Hub IDES 	Lake County	• IT
Manufacturing and Healthcare Career Training and Internship Program for O/S Young Adults	Private BusinessMcHenry County College	McHenry County	ManufacturingHealthcare
Harvard and Woodstock Enterprise Zone	Local Economic Development	McHenry CountyBoone County	Agriculture and Food ProcessingManufacturingHealthcare
Manufacturing Careers Internship Program	Business Career Services (BCS)	• Kane County (youth ages 18-21)	Manufacturing

(MCIP); Designed to help employers find and hire young adults interested in manufacturing and provide out- of-school youth with an opportunity to start a career in manufacturing		Cook County	
My Way	Private Business	DuPage County	ManufacturingTDLHospitality
Disability Employment Initiative Grant	Downers Grove High SchoolCollege of DuPage	DuPage County	• IT
1E Grant	 Business and Training Providers 	DuPage County	ManufacturingTDLHospitalityIT
Title 1 Sector-Based Career Pathway Training and Bridge Programs	 Greater West Town Instituto del Progresso Latino Jane Adams Resource Corporation Symbol 	Cook CountyChicago	 Manufacturing Shipping & Receiving
TWL (CDL) Employer Services	Local TDL Employers	Grundy CountyKankakee CountyLivingston County	• TDL
Community Friendly Freight Plan	 Will County Center for Economic Dev Will County WDB Will County Private Business 	Will County	• TDL
One-Stop Sector Centers	 The Chicago Cook Workforce Partnership Pyramid Partners ResCare Healthcare 	Cook CountyChicago	HealthcareRetailIT

National ABLE	
Network	
 Private Business 	

C. As part of the 2022 modification, if needed, describe the impact of the pandemic on the ability to collect and analyze regional labor market information not mentioned in the previous sections. Include what steps, to the extent known, that will be taken over the next two years to adapt to the impact of the pandemic.

The impact of the pandemic is still being understood and COVID-19 continues to affect the way people live and work. Therefore, data is still being collected and analyzed about COVID-19. The Integrated Business Services Team will continue to utilize data to grasp how the regional workforce is operating. The region is trying to understand the totality of COVID-19 on the workforce. Some residents have retired earlier than expected, moved outside of the region, or have had to put in-person training on hold due to the pandemic. The region will work to understand changes in the workforce.

It will be important for workforce boards and staff to use "real-time" data, meaning current, vital data points about the workforce. For example, IDES has been providing current data on unemployment insurance (UI) claimants. This data shows very recent trends and fluctuations in UI claims that are significant to workforce service delivery. Regional data sharing will also be important in the future to address regional needs and issues. The Workforce Development Network sees an opportunity for growth and retention strategizing with local economic development councils, which relates to sharing of labor market data and achieving similar goals for the region. Also, it will be helpful check the data more often and keep data on websites and shared with staff updated. For example, the region can utilize 2021 labor market data as soon as sources have fully published this information. This will allow for the most accurate data.

Another step that the region will take is to determine mechanisms for tracking data in a COVID-19 world. Consideration is being given to continue virtual offerings and have hybrid service delivery models. The LWIAs found that enrollment and referrals numbers, for example, can be difficult to track. This data provides information on who is receiving and following up about services. The data would also give information, such as demographic background of a customer, into who exactly is taking advantage of workforce offerings. This would assist the regional in catering their services and offerings to populations and participants who need them most and in determining the highest needs.

D. As part of the 2022 modification, describe how a *workforce equity lens* is incorporated into the local planning requirements for collecting and analyzing labor market information.

The workforce equity lens will be taken into account by collecting and analyzing data about demographics, race, ethnicity, among other characteristics of participants in the workforce

system. The region will ensure inclusion of Census data and other credible data sources to understand the diverse workforce and how to best serve them. As will be discuss further in the document, the region has created a workforce equity lens definition that will provide guidance about representative data.



CHAPTER 2: STRATEGIES FOR SERVICE INTEGRATION

A. Provide an analysis of workforce development activities, including education and training, in the Region. This analysis must include the strengths and weaknesses of workforce development activities and capacity to provide the workforce development activities to address the education and skill needs of the workforce, including individuals with barriers to employment, and the employment needs of employers (Sec. 679.560(a)(4)). Plans must respond to the following: ☐ Analyze the strengths and weaknesses of the workforce development activities in the Region Analyze the capacity of the Regional partners to provide workforce development activities to address the education and skill needs of the workforce including individuals with barriers to employment Analyze the capacity of the Regional partners to provide activities to address the needs of employers How well do existing training programs in the Region and local areas prepare job seekers to enter and retain employment with Regional businesses Summarize the commitments of each program partner to implement the selected strategies described in the "Action Plan for Improving Service Integration in the Region."

Title I is operated through the Local Workforce Innovation (LWIAs) There are seven LWIAs in the Northeast Economic Development Region and ten counties: Cook, Dekalb, DuPage, Will, McHenry, Lake, Grundy, Kane, Kankakee and Kendall. Residents are served through a range of comprehensive One-Stop Centers, affiliate organizations, and training providers. Title II (Adult Education) is administered through community colleges and providers throughout the Region. Title III (Wagner-Peyser) is administered through Illinois Department of Employment Security. Title IV (Vocational Rehabilitation) is administered by the Illinois Department of Human Services Vocational Rehabilitation. Each partner delivers services and activities at partner sites as well as through co-location in the comprehensive One-Stop Centers. There are 17 community college districts in the NEEDR.

The Northeast Economic Development Region faced the COVID-19 National Health Emergency in 2020 and 2021 and the workforce boards came up with ways to adapt their service delivery models. The LWIAs abided by federal, state, and local health guidelines and procedures. LWIAs experienced temporary closing of in-person services and moved to virtual service delivery. The LWIAs completed Local Reopening Plans for American Job Centers and utilized the Governor's "Restore Illinois" checklist. The Reopening Plans discussed open by appointment only, use of masks and social distancing, and instituting referral systems to assist clients to partners. Partners were often off site and saw return to in-person work late 2020 or within 2021, depending on the partner and LWIA. Additional details will be mentioned throughout this chapter. The Region has developed important points of coordination that provide ongoing opportunities to deploy integrated strategies in the Region. One is the Northern Illinois Workforce Coalition that convenes quarterly meetings of the Community College Presidents

and Local Workforce Board Directors. The coalition was originally formed as a result of the CSSI sector work; the partnership was formalized 6 years ago. The coalition has joined together for grant applications, shared information and coordinated individual and business services throughout the Region.

As described in Chapter 1, the Workforce Partners of Metropolitan Chicago (WPMC) is the coalition of Local Workforce Boards developed nearly 15 years ago that is the platform for developing many of the NEEDR's sector strategies. The Workforce Partners of Metropolitan Chicago undertakes join grant applications, project coordination and information sharing. Providing services during the COVID-19 National Health Emergency was one of WPMC's regional initiatives. The WPMC discussed customer and workforce center pivots, which was a major activity in 2020. The WPMC also prioritizing data to make COVID-19-related changes and congressional outreach about effects to funding.

Due to the large geographic size of the NEEDR and the diversity of its economy, level of development, and needs of residents and businesses, the types of workforce development services offered vary. Each local area has different strategies, toolboxes and areas of focus for best servicing the needs of its residents and employers. There are, however, many commonalities of workforce development activities and types of services with promising return-on-investment (ROI) that warrant continued focus and development.

- Work-Based Learning Opportunities: Several of the Local Workforce Boards use On-the-Job-Training (OJT), Apprenticeships, internships and work-experiences to provide the skills needed for job- seekers to be successful in the workplace. In addition, all of the community colleges coordinate internships, on-the-job-training, apprenticeships, and incumbent worker training within the Region. Efforts have begun to better connect adult education students to these opportunities. Overall, these types of programs are an opportunity for growth under WIOA. A model example is the Nicor Gas Co partnership with the Quad County Urban League which launched the Nicor Gas Career Academy a six-week job-readiness program designed to prepare participants for entry-level work in the utility industry, with a focus on natural gas.
- Career Pathways: Workforce development and education partners in the NEEDR are increasingly developing Career Pathway programs to prepare individuals to be successful in secondary and post-secondary education as well as help individuals enter or advance within a specific occupational cluster. Community colleges offer stackable credentials in many sectors, providing a pathway approach for adult learners, who can complete one credential and advance to the next credential. ICAPS programs, bridge programs, transition coordinators, faculty (through specialist job-skills courses), and career development service areas provide goal-setting, academic advising, and enrollment assistance. This type of coordination/advising will be necessary within the One-Stop centers in order to meet the needs of clients/students.
- Sector Strategies: As detailed in Chapter 1, the NEEDR provides an extensive array of sectorbased workforce development services for residents and businesses including comprehensive sector centers and multiple business-driven, multi-area partnerships, many

funded through competitive grants the region has secured.

Many promising cooperative service delivery strategies are currently present within the Region. Additionally, the Regional plan will provide opportunities for new Regional cooperative agreements.

NEEDR Strengths and Weaknesses of Workforce Development Activities

An online survey was distributed to Partners in NEEDR to identify the strengths and weaknesses of Regional workforce development activities.

Strengths of the Region's workforce system as identified by core partners.

Demographic/Location Strengths

- Access to large quantities of diverse talent
- Access to transportation and transportation routes (i.e., highways, roads, etc.)
- Overall, a highly educated workforce with sub-Regional differences
- Diverse industry and employer base
- Wage and employment growth, acting as the economic driver of the state

Relationship and Partner Advantages

- Long history of partnership and collaboration through the Workforce Partners of Metropolitan Chicago
- WIOA system partnerships are strong across all of the mandatory partners of the WIOA system and beyond.
- Partners are committed greater service integration and beginning to work on service integration action plans (see Service Integration section)
- Existing local partnerships across the WIOA system
- Strong employer partnerships
- Commitment to work-based learning opportunities
- Strong partnership with Regional education systems (high schools/K-12, community colleges, and other training institutions)
- Economic development partnerships with shared goals
- Customer-centric

Existing Training Programs That Meet the Needs of Employers

- Apprenticeship There are many apprenticeship efforts happening in the Region and these are well coordinate among many partners
- Organized work-based learning (on-the-job training, incumbent worker, work experience, internships)
- Strong training programs in multiple career paths, especially in transportation and logistics, building trades, manufacturing, and healthcare
- Quality workforce
- Funding The Region and the local areas are able to leverage many sources of funding including competitive grants in addition to WIOA formula funds

• Strong partnership with training and educational providers

Policy and Advocacy Capacity: The Workforce Partners of Metropolitan Chicago are skilled at analyzing the current state of the workforce system and advocating for policies that can support improved systems and services.

Challenges of the Region's workforce system as identified by core partners.

Resource Challenges

- Federal funding inconsistencies and aggressive timelines which affect planning and implementation of programs over time
- Lack of awareness of all the resources available to jobseekers
- Lack of sufficient and flexible resources to serve jobseekers that present in the WIOA system with multiple barriers to employment, including basic-skills deficient, criminal records, and undocumented workers.

Geographic Challenges

- Lack of consistent public transportation throughout the NEEDR
- Minimal access to services to rural communities in the NEEDR
- Deteriorating infrastructure in rural communities
- Lack of transportation access and options to less urban areas

Demographic Challenges

- Large number of non-English speaking individuals
- Cultural barriers to employment of diverse population
- Lack of technical skills
- Aging population
- Decline in overall population numbers with sub-Regional differences

Systems-level Challenges

- Shared responsibility among partners and expectations of collaboration. In terms
 of governance and service integration, Title I shares most responsibility for the
 success of the MOU, coordination and core service delivery while other partners
 may not receive consistent levels of guidance from national and state agencies.
- Silos among Titles (opportunities for coordination under WIOA) remain at the Federal and State level.
- Lack of an integrated, shared data system across the core partners for job seeker and business customer data and case management.

The LWIAs convened in January 2022 to discuss strengths and weaknesses in service delivery experienced during the pandemic. Some strengths and weaknesses regarding the COVID-19 National Health Emergency include the following:

Pandemic Era Strengths:

Use of technology and equipment for continued service delivery

- Smooth transitions to virtual service delivery and changes to in-person staff
- Safe at home remote work for AJC staff
- Virtual partner meetings and easy access to partners
- Online applications that could go directly to staff such as a WIOA application to an eligibility specialist
- Expansion of service offerings since available outside of normal weekday hours;
 recordings posted on websites
- Resiliency and strength of the NEEDR; met together regularly and collaborated strategies about COVID-19 National Health Emergency

Pandemic Era Weaknesses:

- State shutdown and stay-at-home order, but had to navigate alternative continued service delivery
- Ability to get technological equipment short-term due to supply chain issues
- In some cases, online partner program meetings resulted in less interaction with LWIAs
- Some service delivery functions were harder to accomplish virtually such as job search workshops
- The vast influx of unemployed individuals due to the pandemic
- Measuring outcomes could be difficult due to the virtual service delivery strategies,
 i.e. different than capturing foot traffic at an AJCLow collaboration with local economic development councils

NEEDR will continue to address challenges posed by COVID-19 in 2022 and long-term in the areas.

Capacity to provide workforce development activities to individuals with barriers to employment

Due to the large geographic area and the differences in population throughout the Region, as well as access to different funding sources, each local area focuses on individuals with different barriers to employment. Examples are provided in the sub-sections below related to key populations. It should be noted that individuals with barriers to employment were hit particularly hard by the COVID-19 National Health Emergency. NEEDR continued to address these populations throughout the pandemic. However, changes to workforce development activities such as limited in-person offerings or cancellation of in-person education and training programs affected activities such as access to and for some completion regarding individuals with barriers.

Low-Skilled Adults

The Region's education partners including the community college partners of each local workforce area are also focusing on deliver of the Integrated Career & Academic Preparation System (ICAPS). ICAPS aims to provide an integrated pathway in Career and Technical Education (CTE) for college credit and program certificate opportunities for Adult Education and Literacy (AEL) students that lack basic skills. Through ICAPS programs students work to complete their

high school equivalency and are co-enrolled in credit CTE courses/certificates through an integrated instructional model including contextualized and industry-focused basic skills education. The model provides career pathway/employment opportunities for students while enabling their transition into additional postsecondary certificate/degree programs.

The adult education programs at many of the region's colleges are working to incorporate workforce development activities into programming for low-skilled adults. At Triton College, adult education will work with The Chicago Cook Workforce Partnership to create and promote accelerated high school completion courses and short-term job skills courses to reduce the time between school and employment. Many adult education providers in the Region include career readiness activities within the ABE/ASE/ESL curriculum. For example, at South Suburban, it is mandatory for students to complete a resume with a transitions coach, and this is a classroom activity, along with attending an on-site job fair as a field trip once per year. The College of Lake County makes available workforce activities lesson plans to its instructors through a Blackboard community page. Elgin Community College's adult education division includes a workforce development department wherein various employment-related programs and services are available, including unemployment services, resume assistance, a TANF program, two WIOA programs for youth, and an AARP program for adults. The College of Lake County has and Adult Education Student Success Team that provides coaching, mentoring, and job assistance to students and to clients at the Job Center of Lake County. Co-enrollment for adult education students in these programs is common. McHenry County, Kankakee and Grundy counties offers ABE/ ESL / GED on site at the One-Stop center.

Many areas in the region utilize WIOA funding to support Bridge programs, which enroll adults with basic skills deficiencies in literacy and numeracy and transition them into occupational training and employment. Bridge programs typically enroll participants at a 6.0 grade level in reading and math, contextualize their education to a specific industry and occupation, and offer supportive services to adults. The Partnership currently funds four Career Pathway and one Bridge programs across two industries. The region supports those bridge programs that have a strong track record of increasing participants' education levels to at least an 8.9 in reading and math, offering entry-level industry recognized credentials, and transitioning participants to occupational training and employment. As a supporter of career pathway models, The Partnership recognizes the importance of collaborating with those adult education programs that enroll participants at lower levels than 6.0 – those programs are some of the strongest feeders for the bridge programs. The Partnership has representation in the Illinois Community College Board Area Planning Council (APC) in Chicago. The APC is a mandated group of local adult education providers that come together on a quarterly basis to provide the development and coordination of adult basic education programs in the city.

Individuals with Disabilities

Local Title I providers coordinate with Vocational Rehabilitation staff and other WIOA system partners in delivery of services for people with disabilities. Local areas have Disability Navigators embedded within the One-Stops or within the system to target and serve people with disabilities.

As part of service integration and coordination activities, the Region has engaged an expert trainer to deliver training to companies (leadership/owners, managers and line staff) on key disability issues, how to develop and maintain an inclusive workplace and ensure accessibility both physical and cultural. This includes a model disability inclusion training: Training and Performance Management for Employees with Disabilities. This training is based on real-world scenarios and includes practice interactions and includes:

- An overview of disability types, common accommodations used and guidance for etiquette when interacting with individuals with those disabilities.
- Guidance on and techniques for specific learning and communication modalities
- How to leverage these techniques with people with a variety of different kinds of disabilities to maximize their job performance.

Examples of some innovative projects in local areas that can be replicated or expanded throughout the Region include:

- Waukegan Housing Authority participated in the Mainstream Voucher Program (MVP). The purpose of MVP is to assist non-elderly person with disabilities and their families (age 18-61) who meet certain requirements to live independently in the community.
- Will County has a pilot on-the-job training project for individuals with disabilities, which includes both work experience and a job coach.
- Parents Alliance Employment Project is a community based organization located in the workNet DuPage Career Center which provides a variety of programs and services to individuals with developmental disabilities including career counseling, job training and preparation, job development, job placement, and job coaching and follow-up services. Project Search, which is administered by Parent Alliance Employment Project, is in place in McHenry, Kane, Kendall and DeKalb counties as well as in DuPage. Project Search is focused on providing education and training to young adults with intellectual and developmental disabilities through an internship format. It is a one-year program geared toward selected high school seniors who are entering their last year of a transitional high school program. Funding for teachers is from Vocational Rehab and Parents Alliance provides the job coaches who are funded through WIOA. Central DuPage Hospital provides the space and wages for the students who are rotated through multiple positions at the hospital and then hired full time in the position they are best suited for upon completing the program. Other partners include SASED, Cadence Health, Community High School 84, District 200, and the Department of Commerce (Commerce).
- In addition, in DuPage County, there is a Disability Employment Initiative (DEI) grant that
 is a partnership with Vocational Rehabilitation, the College of DuPage and Downers
 Grove High School to transition youth with disabilities from high school to community
 college.

- Lake County Workforce Development has created partnerships through formal MOU
 agreements with Department of Rehabilitation Services (DRS) and several agencies that
 serve disabled individuals. The partnerships are based on creating a referral network
 among the agencies and participating where appropriate as part of the integrated
 resource teams.
- College of Lake County delivers the Personal Success Program (PSP) which provides
 vocational skills training to students challenged with mild to moderate cognitive
 disabilities. PSP opens the door to students who may not otherwise enter postsecondary education. The purpose is to introduce basic skills and concepts for a variety
 of professions, while also providing opportunities to experience college life.
- In 2017, the Mayoral Task Force on Employment and Economic Opportunity for People
 with Disabilities was created in Chicago. Comprised of 26 members representing
 workforce agencies, disability leaders, job seekers, employers, and representatives from
 local and state government agencies, the Task Force has focused on four (4) areas to
 improve employment outcomes of people with disabilities:
 - o Encourage economic development through entrepreneurship
 - o Align, enhance, and promote comprehensive job training and placement
 - Facilitate greater participation of students in higher education for careers
 - Examine the City of Chicago policies that promote and/or discourage employment

Adult education providers have always been strong in serving individuals with learning disabilities. Excellent professional development is available, leading to a Special Learning Needs credential for adult educators and staff working with potentially learning disabled students. Accommodations are available to adult education students with disabilities through the ADA coordinators at each college campus, as well.

Vocational Rehabilitation staff has a regularly scheduled presence and meetings with center managers and is co-located in most workforce areas One-Stops. In addition, there is cross training of staff in proper and effective processes for providing services to customers with disabilities. All One-Stop centers are required to provide auxiliary aids and accommodations to customers with disabilities upon request. Vocational Rehabilitation provides technical assistance in these and other areas to the One-Stop centers. Vocational Rehabilitation and career center business services staff work together to share information on how to effectively work with employers to provide employment opportunities for individuals with disabilities. Through the Regional Integrated Business Service Team, these discussions will be formally scheduled on a quarterly basis and will be included in the memorandum of understanding. Under WIOA, The Chicago Cook Workforce Partnership will have a standing committee for providing services to customers with disabilities. This committee will develop policies and procedures related to the memorandum of understanding to enhance the coordination of career center services with those offered by Vocational Rehabilitation.

Returning Citizens

The NEEDR includes a number of communities that are major points of re-entry for those being released from the Corrections system. The WBMC and local areas collaborate closely with the Illinois Department of Corrections (IDOC) and key providers of re-entry and other services for returning citizens (formerly incarcerated individuals) and in particular those recently released. Several areas (Lake County, Kane DeKalb Kendall, and Will County) provide mini-One-Stop services on-site at local prisons and jails, in order to deliver services prior to an individual's release.

Lake County Workforce Development and College of Lake County participate in the Lake County Coalition to Reduce Recidivism providing community-based reentry services and assisting returning individuals in becoming productive members of the community through programs and supportive services. This includes Revive Lake County, a five-week program that is delivered at two location - the Lake County Adult Corrections Facility and the Job Center of Lake County – to provide accessibility to individuals throughout all stages of the rehabilitation process. Training topics include career awareness, employability skills, communication pointers, and transferable skills. The program includes a hands-on curriculum organized in five distinct modules. Each module is designed to instill foundational workplace values and behaviors that are critical to obtaining and keeping a job, including: career awareness, employability skills, communication pointers, and transferable skills. In addition to the modules, participants complete activities in "Bring Your 'A' Game" — a workforce development curriculum shaped by input of 1,500 national employers regarding essential workplace skills. The program concludes with a capstone presentation prepared by each participant and presented at a ceremony attended by program partners, participant supporters, and local business leaders. The participants summarize new skills, individual goals, and a plan for success. The capstone empowers participants to take ownership of their professional development by identifying personal hinderance, sharing progress, and planning for success alongside peers. The College of Lake County's Adult Education program delivers ESL and High School Preparation classes at the Lake County Jail to develop their skills necessary for life after release. Lake County also has a Transitional Jobs program delivered in conjunction with area adult transition centers and other partners.

In 2019, The Chicago Cook Workforce Partnership, together with the Chicago Justice Advisory Council, received a grant to design a coordinated re-entry system for returning citizens in Chicago and Cook County. The Partnership is convening a Re-entry Council to generate system-wide recommendations and design a demonstration project. The demonstration project will attempt to provide appropriate pre- and post-release services to participants with the goal of reducing recidivism.

Cook County received a major Department of Justice grant of \$1M to integrate services across all the agencies that work with returning citizens. The Partnership also funds the Safer Foundation for adults who are returning citizens for job preparation and other services.

McHenry County partners with the Stateline Society of HR Managers (SHRM) and Leadership

Greater McHenry County on an initiative to work with states attorneys and parole offices to provide soft-skills trainings, pre-apprenticeship, and other services for ex-offenders. McHenry County also offers re-entry workshops and counseling and acts as a referral for the drug and mental health courts.

Out of School Youth

All areas report that this population is by definition difficult to reach because they are often not engaged with public entities and traditional community and other recruiting partners. Also, in a low unemployment economy, many young adults successfully secure some employment and do not always see the value of participation in a workforce program or education or have the ability to balance their employment with training or education. However, the Region knows that this population's employment is too often at a low wage, often even at the minimum wage, and without further training and support, is too often precarious and lacking in career pathways.

The Chicago Cook Workforce Partnership is part of the local Opportunity Works initiative which has the goal of creating the largest employer-led private sector coalition committed to creating pathways to employment for opportunity youth (OY). Thrive serves as the backbone organization to lead local 100K efforts in Chicago, and The Partnership leads the implementation of the100K employer-facing work. The Partnership's Business Relations and Economic Development (BRED) team leverages its existing employer relationships to focus more specifically on the OY population. BRED staff will lead the OY efforts supported by 100K to cultivate employer relationships, identify open positions, and aggregate demand to be met through bi-monthly hiring events and other innovative engagement activities. BRED works closely with Thrive to lead the planning of hiring events as well as the development of other placement, retention, and career advancement strategies for OY. In 2019, 126 businesses hosted Opportunity Works interns, and over 80% of participants were connected to a career pathway. In the initiatives' first two years, 751 young adults have been impacted.

Other local areas provide specific initiatives for out-of-school youth as well. In Will County, the Connect to Your Future youth program provides occupational training and work based learning opportunities and, in both Will, and DuPage counties all youth funding is for programming for out- of-school youth. WorkNet DuPage offers the "My Way" program which was replicated from Northern Cook County. The program serves out-of-school youth and young adults. It includes pay for three weeks of career and employer exploration, placement in a paid internship of up to eight weeks and job search assistance and help with further funding for school or technical training. The program currently offers training and internships in office/admin, manufacturing, hospitality and logistics. McHenry County offers GED boot camp for opportunity youth as well as career pathway programs in healthcare and manufacturing which focus on classroom and work based learning opportunities. In Kane, Kendall and DeKalb Counties, WIOA services focus on pathways to employment and education through several components. In Lake County, two YouthBuild Lake County and Youth Conservation Corp are DOL YouthBuild grant recipients. The YouthBuild programs serve out-of- school youth with multiple barriers in a pre-apprenticeship model program leading to additional training,

internships and/or employment in key industry sectors. These programs include work based learning initiatives, which are employment opportunities that allow youth to experience a specific occupation through relationships that youth services develop with community employers as well as programs that focus on vocational exploration, aiming to broaden a youth's awareness of available careers as they develop a plan for their future. Additionally the College of Lake County works with the Youth Conservation Corp in providing HVAC career programs and Adult Education programs to its youth clientele.

The Illinois Immigrant Funders Collaborative and the Chicagoland Workforce Funders Alliance are working together on an initiative to ensure Deferred Action for Childhood Arrivals (DACA) eligible residents can access WIOA services. As part of this project, the Chicago Community Trust approved a grant to the National Council of La Raza (NCLR) to spearhead the project that will target DACA youth and enroll them into WIOA services. NCLR will be partnering with agencies that have both WIOA and immigration/legal services programs, including Erie Neighborhood House, Instituto del Progreso Latino, Chinese American Service League and the Polish American Association. These projects will create assessments and tracking mechanisms that can follow participants that enroll into DACA to make the WIOA referrals and follow-up with DACA recipients. NCLR will facilitate the cross-training between staff so the immigration staff learn about the WIOA system and vice-versa. The Chicago Jobs Council, Chicago Citywide Literacy Coalition, Illinois Coalition for Immigrant and Refugee Rights, and Illinois Business Immigration Coalition will help facilitate the cross-training.

Several areas have added Individual Training Accounts (ITAs) for Youth to their WIOA service strategy, enhancing the ability to deliver skills training for out-of-school Youth specifically and to more seamlessly weave together adult service strategies with the youth program.

Veterans

Veterans receive priority of service, as required by WIOA. IDES provides veteran representatives and WIOA managers in each workforce area who coordinate job fairs and host quarterly meetings with veterans representatives from community colleges and other veteran entities. In addition, the IDES staff host workshops and do presentations to veteran groups. IDES hosts workshops for veterans and performs intakes of all veterans with priority of service. Other targeted veterans programs in the Region include:

- The U.S. Chamber of Commerce and IDES sponsor the Hiring Our Hero's program which
 connects veterans, transitioning service members, and military spouses with
 meaningful employment opportunities. A large hiring and information event will be held
 in 2020 in Chicago and the Partnership will coordinate with WIOA agencies to increase
 attendance and discuss Title I services available to veterans in the Region.
- The Chicago Federation of Labor, with support from the Partnership, has a specialized training program with Peoples Gas to train veterans for jobs with opportunities for advancement and family-supporting wages. WIOA Individual Training ITA) account funds support these efforts.
- Will County has a Disabled Veteran representative located full-time in their One-Stop Center and the Will County Veteran's Assistance Commission is located across the hall

from the One-Stop Center for ease of client referral.

- Waukegan Housing Authority participated in Housing and Urban Development's (HUD)
 VASH program providing housing vouchers to veterans.
- McHenry County has 45 veterans' vouchers.

English Language Learners

One-Stop centers provide referrals to the ESL programs at community colleges. In addition, the College of DuPage offers transition courses in ESL, including workforce prep and/or college prep at the workNet DuPage Career Center, ESL is offered onsite at the McHenry County One-Stop center and onsite at the Grundy and Kankakee County workforce services offices. In Lake County, the Job Center of Lake County is co-located in the same building as the College of Lake County's Adult Education program providing easy referral for ELLS. ELLs at the Advanced level are provided opportunities for career exploration through career fairs and job fairs sponsored by CLC and the Job Center of Lake County. Bridge programs have proven successful in serving ESL learners. Many ELLs at the College of Lake County's Adult Education program take Bridge to Career courses that help them set career goals and prepare to transition to college career programs. These ELLs are provided wrap-around services, that includes retention and job places services, when they transition to college by the Adult Education Student Success Team DuPage County was awarded a youth contract to World Relief in 2020 to serve youth who are asylum seekers and refugees. The program includes career counseling, job readiness training as well as the opportunity to attend training to earn credentials in in-demand occupations.

The Chicago Cook Workforce Partnership awards WIOA Title I funds to delegate agencies that work with large populations of English Language Learners, including the Chinese American Service League, Polish American Institute, and Instituto del Progresso Latino. Staff are workNet job centers are trained in a Limited English Proficiency program.

Kane County has partnered with World Relief to boost earning potential for asylum seekers and refugees.

Homeless Individuals

In DuPage County there is a Community Partner Mutual Service Agreement with DuPage Pads serving individuals and families who are at risk or homeless in DuPage County. This includes a referral program, as well as career counseling, job search assistance and resume writing to individuals referred to the workNet Center. Lake County Workforce Development works with local community agencies such as Northpoint to provide specialized workforce services to individuals with disabilities as well as a disability case manager. In McHenry County, workforce staff partners with the Housing Authority to provide staff outreach at various locations around the County. In Kane, Kendall and DeKalb Counties, Title I staff coordinate with the local Continuum of Care system and have attended meetings to convey information regarding employment and training services and opportunities to homeless providers in the area. Staff will continue to incorporate homeless service strategies related to employment and training in collaborating with the Continuum of Care boards.

Older Workers

The Senior Community Service Employment Program (SCSEP) program sponsored by the Illinois Department on Aging and designed to assist the mature worker (at least 55 years old) in reentering the job market is an active partner in the region's Illinois workNet Centers. SCSEP places eligible individuals, usually for 20 hours a week at minimum wages, in nonprofit agencies or community service agencies community assignments. Mature workers will also be assisted in skill enhancement opportunities and assistance in the transition to unsubsidized employment.

National ABLE Network, on-site at the workNet DuPage Career Center and the Job Center of Lake County, provides recruitment and workshops for older workers and SERS is on-site to provide services at the One-stop in McHenry County. The workNet Center in DeKalb coordinates with Experience Works to serve the population 55 years of age and older.

The "Back to Work 50+ Cook County" grant from AARP serves Cook County jobseekers through workshops, career coaching, and vocational training services (including computer training) in order to help them obtain employment. Through this grant, The Chicago Cook Workforce Partnership will link older workers to the Region's high demand sectors: Business & Professional Services, Healthcare, Retail, Culinary and Hospitality, Information Technology, Manufacturing and Transportation Distribution & Logistics. Job Seekers will be connected to training that prepares them for one of 40 occupations that have strong projected growth, including health information technician, retail supervisor, and computer support specialist. Joliet Junior College received a Plus 50 Grant to assist older workers in returning to the workforce. They work collaboratively with the WIOA system to offer training and workshops to job seekers over 50 who are re-entering the workforce.

"5 Steps to Your Next Job" – This is a 5-day workshop series that is offered monthly at the Job Center of Lake County and is being considered for use in other areas within the Region and beyond. Completion of the program leads to a Job Center 5 Steps Certificate of Completion. The five steps include:

- 1. <u>Research</u>: aligning the jobseeker with current workforce demand with online research tools. They will take inventory of their skillsets, research local companies, and use an online tool to determine their next job move
- 2. <u>Prepare</u>: the jobseeker examines industry trends and educational requirements to get into their next job. They will learn about free resources and funding options to take their training to the next level.
- 3. <u>Document:</u> the jobseeker will fully document their knowledge, skills, and experience with written tools including applications, social media, email, letters, and resumes.
- 4. <u>Find</u>: the jobseeker will develop their elevator speech, identify target companies and practice targeted networking techniques in order to find their next job opportunity.
- 5. <u>Land</u>: lastly, the jobseeker will learn how to prepare for an interview and negotiate salary and benefits.

COVID-19 National Health Emergency and Individuals with Barriers to Employment

Education and training providers have engaged in remote learning delivery models throughout the pandemic and responsive to fluctuations in employment demand. NEEDR finds provision of wraparound services and addressing digital equity to be important for aiding certain target populations in order for them to succeed when engaging in educational training opportunities.

Capacity to Address the Needs of Employers

Employer services include occupational and labor market information to inform economic forecasting, no-cost human resource services for recruiting, retaining, and hiring qualified employees and accelerated and a range of customized employer-based training initiatives for increasing skills of existing and new employees.

Each local area's WIOA system includes a business services team made up of staff from all partners who are business-facing and focused on job development and business services. These teams:

- Engage the business community to identify industry-hiring trends and industry-recognized credentials.
- Support industry-specific sector strategies designed to facilitate in-depth focus on particular industries with business partnerships in these areas.
- Analyze and disseminate labor market information to project job growth, wages, and training requirements.
- Provide comprehensive analysis of our Regional labor market.
- Provide Area wage and benefits analysis for targeted positions.
- Create custom recruitment plans.
- Post jobs online.
- Conduct targeted recruitment through email and social marketing tools.
- Provide an application collection center.
- Conduct applicant screening using business' key criteria and assessment tools.
- Organize job fairs and special employer events.
- Provide interview scheduling service and facilities.
- Provide pre-hire training for eligible applicants.
- Provide On-the-job training program funds.
- Facilitate employed worker training for industry certifications and credentials.
- Respond to WARN notices, facilitating workshops on behalf of the State, City, and County by providing information on rights, responsibilities, and resources for the workforce.

As noted above in Chapter 1, Section B on sector initiatives, the NEEDR convenes a Regional Integrated Business Service Team with the focus of bringing together these groups and coordinating and streamlining services to employers, and in particular those larger employers with sites in multiple areas or with a workforce drawn from across the Region. A 2020-2021 Business Services Work Plan was completed and approved. A goal is to reduce the employer's work in engaging with the public workforce system and ensure they can access workers,

training and other services from any of the workforce areas in the Region once they engage with any one of the areas.

The NEEDR is committed to ensuring training programs in the region and local areas prepare job seekers to enter and retain employment with regional businesses. It will continue to work with the IWIB and the Business Integration Team to meet the goals set out by the Illinois Integrated Business Services Team. Representatives from the region serve on the business services teams and shares information with local boards and partners as each local area works towards more integrated business services.

Each local area in the NEEDR conducts formal and ongoing efforts to ensure the existing skills of job seekers match the demands of local businesses. Each area reviews training programs and meets with industry advisory groups and board members who are business representatives to review their list of programs on the Eligible Training Provider List (ETPL) to ensure that training and curriculum is aligned with the needs of industry and that training programs prepare workers for specific positions that are in-demand and provide industry-recognized credentials for these in-demand opportunities. An annual analysis of labor market information is conducted to ensure training programs meet the needs of the regional economy.

The WPMC has tried to address the needs of employers due to the COVID-19 National Health Emergency, which had immediate effects on layoffs, scheduling and safety of workers, and which industries were most affected. The Regional Business Services team was trained on rapid response activities, incumbent worker training, and targeted outreach to employers. In 2020, the WPMC received grant funding close to \$650,000 for Apprenticeship Navigator and Apprenticeship Intermediary purposes. These Apprenticeship endeavors include a Business Advisory council for the region, partial funding for three regional apprenticeship programs, and assistance with DOL registration. Other ways to address employers needs in 2020 and 2021 included Business U Trainings on topics like "Overcoming Employer Objections" and "Prospective for New Business Customers." At least two Illinois Manufacturing Excellence Center (IMEC) Employer Panels and discussion occurred. The collection and distribution of data through surveys and discussion of implementation continued to occur during the pandemic as well.

Illinois Department of Employment Security provide the following services to employers throughout the Region:

- Assists employers with creating an Illinois Job Link registration, posting job orders and searching for resumes in illinoisjoblink.com.
- Assists employer with their recruitment events, either at the One-Stop centers or at their assigned location.
- Facilitate quality job matches, conforming to State labor laws.
- Create customized Phone Notifications and e-mail blasts to job seekers to inform them to attend events in an effort to assist employers with their workforce needs.
- Conduct outreach efforts to assist the business community.
- Provide employer seminars to keep employers informed on new laws and regulations

in Unemployment Insurance and employment services.

- Provide Labor Market Information to employers.
- Provide mass notification of local hiring events.
- Provide assistance with Work Opportunity Tax Credits (WOTC), Fidelity Bonding, Apprenticeship Information, On-Job-Training (OJT), Veteran Programs and Federal Contractor Regulations.

Commitments of each program partner to implement the selected strategies described in the "Action Plan for Improving Service Integration in the Region."

The NEEDR partners have completed in 2019 and early 2020 the State facilitated process of conducting local assessments and developing Action Plans for Service Integration in each of the one-stops and throughout the Region. All partners in each workforce area commit to implement the strategies in the local areas' Action Plans. Major priorities in the Region include communication across partners which includes improving and expanding technological capabilities that can facilitate referrals; joint case management; coordination of services across partners for individuals, cohorts and the entire system; coordinated employer services; and shared performance reporting and management. Because many of the challenges of integrating services across multiple areas and multiple programs cannot truly be solved at the local level, the Region continues to request from the State technological solution(s) that are system-wide, cross-program and customer-centered such as a single system-wide case management system.

The LWIAs identified goals for service integration in their action plans. In January 2022, NEEDR convened together to assess their current priority of plan goals and to update this Regional Plan. The LWIAs thought through how the goals may have changed in regard to the COVID-19 National Health Emergency and workforce equity. The LWIAs were also surveyed about altering goals with these two topics in mind. The following is the compiled list of the goals in order of priority across the Region:

Goal
Goal 4 Communication occurs across One-Stop partners
Goal 9 Processes are streamlined and aligned
Goal 11 Access to services is timely and aligned
Goal 3 Cross training provided to staff
Goal 8A Services delivered by function: Business Services
Goal 1 Customer input used to design and deliver services
Goal 2 Job expectations communicated to staff
Goal 13 Customer information is shared
Goal 12 Partners share an understanding of Career Pathways
Goal 5 All staff valued and respected
Goal 8 Services delivered by function
Goal 15 Board expectations drive One-Stop expectations
Goal 7 Staff collaborate on customer assessment
Goal 6 Customers provide basic information once

Goal 10 Service plans are living documents

Goal 14 Current LMI informs services and programs

The LWIAs identified Goal 4 as very important when dealing with service delivery changes and other obstacles of the pandemic. Goals 9 and 11 were also highlighted as important during the COVID-19 pandemic. The LWIAs discussed how they reinvented themselves during the pandemic and thought through streamlining and aligning processes, which are apparent in these goals. The Goals of 4, 5, and 8a were noted in particular when thinking about applying a workforce equity lens. LWIAs mentioned the gathering insight from staff partners who work with special populations, professional development opportunities and best practices for staff when working with special populations, and workshops or seminars on hiring those of special populations. This feedback corresponds with Goal 3 and Goal 5 about cross-training and respecting staff too. LWIAs also found that customized services are important for a balanced workforce equity lens and these goals. NEEDR did come to an agreement on a workforce equity lens definition, which will be discussed in more detail later on, and used these goals thinking through areas in the definition.

Goal 4 - Communication across partners

- Use technology to share information via social media and websites, which has become even more significant due to the COVID-19 National Health Emergency
- Develop/improve communication vehicles such as newsletters, meetings, calendars, partner meetings
- Improve the partner referral form; finalize the process and share information
- Create work group to review referral system and develop a feedback process
- Create detailed handbook of partners services
- Increase knowledge of Career Pathways using common language across partners

Goal 9: Processes are streamlined and aligned

- Administer common needs assessments to all customers
- Develop a cross-agency follow-up process
- Create, train staff, and implement uniform policies/procedures in referral and follow up services, then evaluate effectiveness
- Obtain waiver to assessment testing for customers with associate degrees; work with community college to "hold spots" for students with ITA vouchers
- Create a committee to map participant flow of services and identify gaps as well as opportunities for process streamlining

Goal 11: Access to services is timely and coordinated

- Identify/implement common electronic referral system for partners
- Review referral outcomes monthly
- Increase partner presence at AJCs
- Inventory marketing/social media resources and communicate to customers

- Produce workNet Center orientation video
- Improve TANF referral outcomes
- Create master calendar of workshops/sessions throughout the region

Goal 3: Cross-training provided to staff

- Create work group and set schedule meetings for cross-training
- Create onboarding/cross-training program, supported with training materials
- Establish shared vision for customer service
- Include agency tours with training
- Bus tour of all agencies/services
- Encourage staff contribution for continuous improvement

Goal 8a: Business services

- Expand the current Business Service Team (BST) with a focus on capacity and partner representation
- Develop a script for BST staff to follow up on employer visits/contact protocol
- Track outcomes via Illinois JobLink
- Integrate BST members into Perkins Tech Advisory Committee, Talent Pipeline Management efforts, other business led groups
- Asset mapping
- Identify sector champions to strengthen partnerships and increase engagement with small and medium employers requiring specialized attention
- Increase frequency of BST meetings
- Host coordinated hiring events with all system partners
- Use the LWIB and BST to guide strategic planning
- Obtain information from the community needs assessment
- Create employer list by sector

Goal 1: Use customer input to design and deliver services

- Continue to use/revise/update existing customer satisfaction tools
- Use a universal intake form
- Institute customer navigators
- Automated tracking system
- Form a Job Seeker Service Team of frontline staff
- Create FAQ on partner programs
- Create a One-Stop customer pledge
- Implement focus groups with all partners
- Third party follow-up calls
- Secret shopper visits

Goal 2: Job expectations communicated to staff

- Establish core staff competencies
- Continue/increase frequency of partner meetings for updates, share feedback
- Update staff procedures manual
- Require new staff to attend OSC orientations
- Establish a vision for customer service
- Update partner service quarterly

Goal 13: Customer information is shared

- Create OSC manual of all partner services
- Develop shared database/case management system
- Explore use of Career Connect for electronic referral system
- Select a workNet Center to pilot a shared database.
- Hold quarterly BST/employer roundtables
- Review customer satisfaction survey to represent all programs/services
- Hire a career navigator to liaise between partners and customers
- Share Integrated Career Plan for customers during referral

Goal 12: Partners share an understanding of Career Pathways

- Use the CIS information; provide training for all staff
- Develop Career Pathways training for frontline staff
- Host industry representatives to inform staff of career pathways
- Provide info from WIOA regional plan survey and Perkins needs assessments to frontline staff

Goal 5: All staff valued and respected

- Solicit frontline staff input into policy at the State level
- Include frontline staff at center-level workNet Center meetings
- Ensure staff provided with time to discuss customer service, continuous improvement service integration, working relationships at regular staff meetings

Goal 8: Services delivered by function

- Map flow of all customers and services
- Review services by function for each title and identify opportunities for collaboration
- Create Business Services Team and client organizational charts and reevaluate the referral process

Goal 15: Board expectations drive One-Stop expectations

- Conduct anonymous survey of LWIB and partner staff
- Provide WIOA 101 for all staff
- Program Services Team invites LWIB to quarterly meeting
- Evaluate plan for all OSCs

Goal 7: Staff collaborate on customer assessment

- Share assessment information at Partners Meetings
- Develop collaboration tools for jobseekers
- Create matrix of assessments currently in use across partners
- Share workforce data more frequently to build bridges across partners agencies

Systems Level Coordination

- The Illinois Department of Human Services is a partner in each one-stop center throughout the NEEDR. This includes formal MOU's and informal agreements. In addition, IDHS has agreements with some of the community colleges for TANF Job Placement Programs.
- At Elgin Community College, a new Workforce Development Council has been established (inclusive of an employee from the Kane County Office of Community Reinvestment) to improve collaboration and employer outreach efforts college-wide, co-led by adult education and career-technical education.
- In Will County, OJT service delivery is provided through a contractor who has staff located at the One-Stop center. Youth programming is provided through Joliet Junior College and Joliet Junior College Workforce Development is a partner in the One-Stop System, provides staff to assist in resource room, provide workshops, and to advise customers on JJC. IDES and Workforce Services Division of Will County coordinate joint job fairs, employer recruitment events and workshops. In addition, the Local Workforce Board and Will County Center for Economic Development are co-located and have a formal cooperative arrangement to do joint marketing, outreach, and communications, sharing of staff/costs, business attraction/retention, coordination of workforce and training support, enhancement of training opportunities and skill enhancement funding, and coordination of talent pipeline development.
- Title I Business Services collaborate with the Workforce Development Department at Waubonsee Community College to identify and address workforce needs, develop services and curriculum to address those needs, as well as to exchange referrals. The DeKalb workNet center partners with Goodwill Industries to co-host a computer literacy class once a month at the center and also on site at Goodwill's facility. Experience Works has maintained an on-site SCSEP employee at the DeKalb workNet center for the past 4 years, providing valuable work experience for the participant and helping the center with its staffing needs. Title I staff also attend monthly workforce development meetings to discuss the needs of Elgin area businesses and residents.
- The Chicago Cook Workforce Partnership is collaborating with the Chicago Housing Authority on the CHA Employment Training and Placement Program, which takes place at all of the Chicago based workNet Centers and in the Washington Heights community. This program helps CHA family housing and housing choice voucher recipients join the workforce, increase earnings and advance in the workforce through career readiness training, technology skills training, vocational education, and job placement services.
- Lake County Workforce Development integrated its TABE testing services with the College of Lake County's Adult Education program. Both WIOA partners are co-located in the same building at the Job

Center of Lake County and College of Lake County administers the TABE test to all participants.

Key Service Integration Solutions

- Adult education partners with numerous agencies in the cooperative delivery of services.
 The majority of adult education programs in the Region offer classes at outreach sites
 located throughout their communities in public schools, churches, municipalities, and other
 locations. Often, these agreements provide free or low-rent locations in order to expand
 the local delivery of basic skills education. Some adult education programs offer classes
 within Illinois workNet locations or unemployment offices, and some affiliate One-Stop
 locations are located within adult education programs.
- Elgin Community College and Harper College partner with The Chicago Cook Workforce Partnership at the Hanover Park Education and Work Center, offering adult education and workNet services within one location.
- College of DuPage employs a Workforce Development Liaison who is co-located at the One-Stop. She provides career counseling and information on the College's Career and Technical programs. Staff from ABE are also co-located in the Center; they asses and enroll students into the ELA and HSE programs offered at the College. Additionally, DuPage County partners with College of DuPage to administer TABE testing for WIOA clients.
- Oakton Community College serves as a satellite location for The Chicago Cook Workforce
 Partnership and is operated by National ABLE network, offering on-site career services and
 WIOA orientation sessions as a satellite of the One-Stop. They coordinate TABE testing to
 avoid duplication of services, allowing one test to meet the needs of both agencies.
- Elgin Community College assists with coordinating TABE testing options for Title I participants residing in their district.
- Lake County Workforce Development provides career services to adult education students
 at multiple College of Lake County sites. In addition, two College of Lake County adult
 education staff are co-located at the Lake County Job Center to provide direct services to
 customers needing basic adult education services and workshops. Workforce Development
 and College of Lake County Adult Ed have partnered to deliver career and employment
 services directly to the students enrolled in classes during and after classroom times.
- The Kane County Office of Community Reinvestment sends an employee to ECC one-half day per week to conduct on-site WIOA eligibility screening. South Suburban College partners with IDES and offers on-site adult education classes at this location, which will be expanded soon.
- College of DuPage currently provides adult education and career technical education staffing at their One-Stop and will offer classes on-site in the near future.
- McHenry County College offers ESL classes, which are now offered within the One-Stop center, where the college also supports a part-time employee. In addition, McHenry uses Community Service Block Grant (CSBG) funding to provide training funds for customers that are not WIOA eligible but who meet CSBG guidelines. Through the braiding of these two funding streams the McHenry LWIA can provide coordinated serves and training.
- Kankakee Community College and Joliet Junior College offers on-site adult education classes in both the Kankakee and Grundy Counties workforce services office.

Technological Solutions

- Kankakee is planning to install computers with Skype capability at the Bradley One-Stop extension center to offer face-to-face communication for students/clients rather than a referral.
- Many of the areas are considering methods such as shared spreadsheets for tracking referrals and other activities, though very often these are challenging due to confidentiality needs and data management considerations. As noted elsewhere, areas would welcome statewide solutions wherever possible.
- All LWIAs have engaged in technological based solutions due to COVID-19 virtual operational and service delivery adjustments
 - B. Describe how transportation and other supportive services are coordinated within the Region (Sec. 679.510(a)(1)(vi)). Plans must respond to the following questions:
- □ What Regional organizations currently provide or could provide supportive services?
 □ What policies and procedures will be established to promote coordination of supportive services delivery?

The NEEDR is fortunate to have an extensive transportation system, including public transit, although, as mentioned above, outside of the core, transit can be a challenge. The Regional Transportation Authority (RTA) provides more than two million rides each weekday on bus and rail services in Cook, DuPage, Kane, Lake, McHenry, and Will Counties. The Region's transportation system includes the Chicago Transit Authority (CTA), Metra and Pace bus and (ADA) Paratransit Service. The RTA's system covers approximately 3,700 square miles and serves approximately 8.4 million residents. The RTA also provides rider services, including online and telephone travel planning assistance and travel training for seniors and people with disabilities. Public transportation is less available in the lower-density, outlying areas of the Region. The RTA does not cover Kendall, Kankakee, Grundy or DeKalb counties, which have smaller, local bus services and paratransit services. Some of the local areas provide gas cards to clients in training in areas with less public transportation options and some will work with suburban bus lines to provide easy to understand information for job seekers on transportation services. Although there is an extensive transportation system in the Region – there are areas underserved including rural, last miles, off-hours and weekend services, service off main routes and across county lines.

One-Stop clients are referred to entities or organizations that are not available at the One-Stop center for supportive services. Examples include housing, health, transportation, services for individuals with disabilities and financial counseling. Veterans have assistance available to them for transportation needs and expediting referral to housing and medical services. In addition, supportive services are available for IDHS customers receiving TANF and/or SNAP benefits that agree to participate in any approved program with the partners. In some local areas, youth receive incentive payments and gas cards for training and work experience transportation.

WPMC received a TDL grant worth in total about \$780,000. A component of the grant money

was to go over incumbent worker training focused on Disability Inclusion. This resulted in Disability Inclusion training program for TDL employers. The training was postponed for COVID-19-related reasons, but plans to be implemented could occur in 2022. WPMC and IMEC also completed other trainings with employers and incumbent workers. Employers who were involved in these trainings included Chicago Welding & Fabrication, Chicago Circuits, and PDP Machining. Furthermore, apprenticeship monies can continue to support TDL-related work-based learning.

Some adult education providers are able to collaborate and deliver childcare services. Many adult education programs have a transitions coordinator to assist underprepared adults with the transition to college. Some colleges offer special services for all students on campus, such as a women's center providing support in the case of emergency. Many colleges provide credit waivers of differing amounts for high school equivalency (HSE) graduates and/or ESL completers, and many have a scholarship fund for high scoring HSE graduates. Foundations on campus are often able to provide various types of support to students, such as funding the cost of the GED test.

Resource guides from IDES are available in all areas to serve individuals with barriers to employment. These resource guides provide a list of supportive services available in the community and are updated regularly. Statewide IDES offices and staff have access to these resource guides. In several areas these are supplemented by content gathered by the other partners. In a number of counties in the region, the 2-1-1 non-emergency telephone line is available. 2-1-1 connects people with essential community information and services. Callers can receive live assistance with needs such as food and shelter, counseling and mental health services, income and employment support, help for the elderly and people with disabilities, and resources for children and families.

- C. Describe the coordination of services with Regional economic development services and WIOA service providers (Sec. 679.510(a)(1)(vii)). Plans must answer the following questions:
 - ☐ What economic development organizations, WIOA service providers, or businesses are actively engaged in Regional planning?
 - ☐ What economic development organizations, WIOA service providers, or businesses were invited to participate but declined?

Due to the large population and geographic size of the Region, and the smaller scope of many economic development entities at the county level, much of the coordination with economic development services and providers happens at the local level rather than region wide. For example, in many of the local areas, the local economic development department or authority has a seat on the Local Workforce Board and is included in policy making decisions and a range of activities.

Local Workforce Boards across the Region work with county and municipal economic

- development offices to address workforce issues associated with companies relocating to the Region. For example, The Partnership works closely with the City of Chicago Department of Planning Development and the Mayor's economic development team. In this capacity, the Partnership has assisted with supporting the expansion of local companies and participated in "pitch" meetings whereby the City, World Business Chicago, and The Partnership have met with companies considering locating to Chicago.
- In DuPage County, Choose DuPage Regional Economic Development Corporation works
 consistently with the DuPage Business Services Team to identify training needs for
 businesses. The Workforce Development Core Partner's Business Services Representatives
 meet quarterly along with a representative from Choose DuPage Regional Economic
 Development Alliance to coordinate team visits and share information on the businesses in
 DuPage.
- Lake County Workforce has partnered with the local economic development group, Lake County Partners (LCP), to provide Business Service Outreach. LCP partners with Lake County Workforce Development in meeting with employers as part of the business outreach visit related to expansion, retention and attraction. LCP provides referrals back to Lake County Workforce as appropriate from interactions/conversations. These services include additional partners and stakeholders including the local community college, College of Lake County.
- In Lake County, the Workforce Ecosystem was formed to ensure that local businesses have access to talent, training, and development resources for retention and expansion purposes. The Ecosystem consists of a partnership between Lake County Workforce Development, College of Lake County, Lake County Partners, and Lake County High Schools Technology Campus, local high schools, and the Lake County University Center. A major element of this collaboration is the use of a shared CRM system to manage the business outreach visits and relationships.
- In Will County, the Local Workforce Board conducts joint planning with the Will County Center for Economic Development (CED) and all Local Workforce Board staff are located at the CED. This partnership enhances coordination with economic development and provides additional services to employers.
- In Cook County, The Chicago Cook Workforce Partnership's CEO is a member of the County's Economic Development Advisory Committee (EDAC). EDAC is the forum where certain tax credit and loan applications are reviewed and approved. Additionally, the Committee also provides advisement on the allocation of Community Development Block Grants, HOME Investment Partnership, Emergency Solutions Grants, and other eligible projects. As part of EDAC, The Partnership connects with the entities receiving these grants to promote the business services of the workforce system. The Partnership provides workforce development advisement on capital planning projects with diversity goals and manages the workforce recruitment activities associated with these projects. The Partnership also engages any of the more than 100 Cook County municipalities around their workforce development needs by supporting their economic development interests and presenting to companies that are expanding and/or considering location within the municipality. The Partnership supports strategy development in the City of Chicago's master planning initiative to accelerate growth in priority growth sectors (Tourism and Hospitality,

Transportation, Distribution, and Logistics; Technology, and Healthcare and Life Sciences). These working groups are facilitated by World Business Chicago.

- The Chicago Cook Workforce Partnership participates in various forums created by the Mayor's Office to address underserved communities throughout Chicago at mini town hall meetings and provides support in the planning and implementation of the City of Chicago's resource fairs for residents and for business owners. Recently, the Mayor's Office created Invest South West, a community improvement initiative led by the Department of Planning and Development with collaboration from multiple City departments, community organizations and corporate partners to support development in 10 neighborhoods on Chicago's South and West sides.
- In McHenry County, representatives from the Department of Commerce Economic Development unit and local economic development agencies participate on the business services team. McHenry County partners with economic development groups in the Northern Stateline EDR for grant applications, business outreach activities, and the implementation of a comprehensive economic development strategy.
- Grundy Livingston Kankakee Workforce Board staff are co-located with the Economic Alliance of Kankakee County in order to continue to coordinate economic and workforce development.

At the Regional level, an example of coordination with economic development entities is the Chicago Metro Metal Consortium. The Chicago Metro Metal Consortium is one of 24 'Investing in Manufacturing Communities Partnership' (IMCP) designated by the U.S. Department of Commerce. With leadership from Cook County's Bureau of Economic Development, it is an unprecedented collaboration of more than 70 partners, including the 7 counties of northeastern Illinois and the City of Chicago. Representatives from The Chicago Cook Workforce Partnership and the McHenry County Workforce Board co-chair the workforce development committee.

Additionally, at least one Local Workforce Board Director is a member of the Chicago Metropolitan Agency for Planning's (CMAP) Economic Development Committee and regularly provides input on the Regional planning efforts that CMAP is responsible for. CMAP has addressed challenges posed by the COVID-19 National Health Emergency. Most importantly, Chicago and county leadership leaned on CMAP and Choose Chicago to create a Regional Economic Recovery Task Force at the end of 2020. The Regional Economic Recovery Task Force completed its work by November 2021. This Task Force warranted collaboration and engagement across workforce, tourism, and economic development; within this engagement, equity and addressing communities facing barriers was a chief concern. The Task Force raised a need for collaboration on business and retention efforts so CMAP will be working with industry experts to improve these efforts. LWIAs that were on the Economic Recovery Task Force include DuPage Workforce Innovation Board, McHenry County Workforce Network Board, and the Workforce Investment Board of Will County. The WPMC was also cited on the list and several economic development-focused organizations. Examples of economic development and business organizations on the Task Force include the Will County Center for Economic Development, Chicagoland Chamber, and the GOA Regional Business Association.

The NEEDR invited feedback from workforce system partners during this planning process. First, an online survey was distributed broadly to contacts of each of the local workforce areas including all local system partners, local economic development organizations, businesses, WIOA service providers and other community stakeholders, and through contacts of the Workforce Partners of Metropolitan Chicago. The survey remained open for 2 weeks to secure input on the strengths and challenges of the region and how partners are working collectively to support job seeker and business customers. LWIA Directors attended a webinar to solicit feedback and provide detailed information of initiatives taking place in their local areas. Another webinar was hosted with stakeholders from across the workforce system including education, economic development, business service teams, and other partners to gather additional content for the Plan.

There were not any economic development organizations, WIOA services providers, or businesses that were invited to participate but declined.

D. Describe the coordination of administrative cost arrangements, including the pooling of funds for administrative costs, as appropriate (Sec. 679.510(a)(1)(v))

The Local Workforce Boards work together on the cost sharing for the operations of the local AJCs. The LWIAs each contribute to improvements in service integration and delivery, which ultimately contributes to the region as a whole. Additionally, partners have identified cost contributions based on available funds and system use. The partners will work together towards continuous system improvements through shared costs, leveraging of resources and a foundation of cooperation.

The NEEDR pools a significant portion of WIOA funds toward collaboration. For more than 15 years, the Workforce Partners of Metropolitan Chicago (formerly Workforce Boards of Metropolitan Chicago) have agreed to pool funds to execute Regional projects identified through strategic planning. Activities include:

- A half day Workforce Board Strategic Planning event
- Customer Service/Cross-Training Series with Core Partners
- Common Customer Tracking System
- Common Customer Relationship Management (CRM) Systems
- Shared Labor Market Information data

The convener of these activities, the Regional Coordinator, is responsible for:

- Convening meeting of WPMC partner staff
- Assisting with the development and management of an annual Regional cost share agreement and budget
- Assisting with the development and execution of activities to support the strategic Regional plan
- Assisting in fostering Regional partnerships with stakeholder and employers to support

Regional workforce development and economic development initiatives

- Planning and convening events designed to advance Regional initiatives, address capacity building needs of One-Stop system staff, and actively engage workforce development stakeholders and employers
- Facilitating ongoing communication among WPMC
- Performing tasks that support Regional communication strategies
- Maximizing the Region's benefit from each of the local workforce area's initiatives by fostering the sharing of information
- Managing procurement processes related to Regional initiatives, in accordance with applicable competitive and small purchase procurement requirements
- Preparing progress reports and materials on Regional initiatives
- Adapting Regional reports and project deliverables for use at the local level

The local Title I staff will negotiate with partners to include Regional Planning costs in the MOU. The MOU, which is to include administrative cost sharing arrangements among the partners.

E. As part of the 2022 modification, if needed, describe the impact of the pandemic on the regional service strategies, including use of cooperative service delivery strategies and the connection of job seekers with employers, not covered in the above sections. Include what steps, to the extent known, that will be taken over the next two years to adapt to the impact of the pandemic regarding the regional service strategies, including use of cooperative service delivery strategies and the connection of job seekers with employers.

In addition to the previous sections, WPMC engaged in trainings as a part of pandemic regional service strategies. Examples of trainings include "Safety and Security Training for One-Stop Staff" and "Utilizing Technology." The safety and securing training discussed procedures and options for handling difficult customers; One-Stop staff learned how to deescalate situations and manage COVID-19-related issues. The technology training offered ideas for customers who lacked technology devices and figuring out resources they can access. The "Recruitment and Enrollment of Jobseekers" discussed diversification of recruitment strategies, engagement of a population, and using data to inform recruitment. Some of these sessions were provided multiple times and attracted a multitude of workforce participants.

In terms of the next two years, NEEDR plans to continue learning about the circumstances surrounding COVID-19 and abiding by federal, state, and local recommendations and guidelines. The changes in service delivery did result in some advantages such as access to services outside of business hours and flexibility of online meetings with partners or staff. It is likely that practices and ways of service delivery utilized during the height of the pandemic will continue to an extent. Some LWIAs mentioned the possibility of exploring hybrid service delivery models. The WPMC and other regional collaboration such as meetings, training sessions, and initiatives will be ongoing. The COVID-19 National Health Emergency and its rippling effects on the regional workforce, industry, training providers, and supportive services, among other areas, will be continually evaluated. As previously noted in Chapter 1, the regional

will utilize data in various forms to understand areas impacted by the COVID-19 National Health Emergency.

F. As part of the 2022 modification, describe how a *workforce equity lens* is or will be incorporated in the regional service integration strategies, including the coordination of service delivery strategies to job seekers and employers.

The region has created a workforce equity lens definition: "We actively work to expand access and eliminate disparities people experience, especially those from marginalized communities, by providing a customized service approach to all clients." The region will use this when it comes to thinking through regional integration strategies. The Workforce Development Network can share this definition or information about this definition when interacting with partner programs and employers. Partners and employers should be addressing various populations for recruitment and retention that should be in line with areas that the workforce system would like to address. The region can continue to work towards initiatives and discussions about equitable practices. Additionally, the Hiring Initiative to Reimagine Equity (HIRE) initiative was recently created by the Department of Labor (DOL). The LWIAs were informed about this initiative, and it entails removing barriers, stressing equal participation and opportunity, and expanding job access for workers in underrepresented communities. Regional workforce leaders and partners can be mindful of the HIRE initiative and how it could be applied in coordination of services. Lastly, training staff on how to work with diverse populations will be important for equity in service delivery processes.

CHAPTER 3: VISION, GOALS, & IMPLEMENTATION STRATEGIES

A. Describe the local strategic vision to support state and Regional economic growth (Sec. 679.560(a)(5)). Describe how this aligns with the State of Illinois' vision and principles.

The Northeast Economic Development Region WIOA partners from the onset of the global COVID-19 National Health Emergency pandemic frequently came together to discuss, learn and aid the local boards as a regional effort to ensure no disruption in WIOA program services were encountered. While for some they may have been paused to implement alternative service delivery models, the Region as a whole, never closed completely and successfully continued serving their businesses and participant labor market needs. We have learned much from the COVID-19 pandemic about what can be gained by reaching out and supporting one another to meet a challenge.

The pandemic almost immediately introduced the adoption and utilization of advanced technologies to address immediate business operational needs and keeping everyone safe. This called for teleconferencing platforms such as zoom or teams meeting programs. This enabled the Regional partners to engage in more frequent meetings with greater participation than the traditional scheduled in person meetings. The meetings were moved to online technology supported which availed them to increased interaction amongst themselves but also with their partner program leaders.

While not all workforce system programs and agencies were ready to collaborate due to their own specific program pandemic priorities established, they do recognize the need to begin to do so in the upcoming two years. Regional leaders will continue to invite workforce system partners to regional meetings where best practices, lessons learned and exchange of data outcomes can be explored in order to implement new practices, policies and more efficient service models.

The Northeast Economic Development Region WIOA partners will work collaboratively to deliver a workforce development system that provides opportunities for career growth for the Region's jobseekers and workers as well as ensures a skilled workforce to meet the needs of businesses.

The Region's workforce development system will be responsive to changes in the economy, including changes in dominant industry sectors, as well as changes in the skills and education needed for jobs. The workforce development system will assist the Region's workers and jobseekers to advance along career pathways and will effectively collaborate with educators and economic development agencies to provide an aligned system for the Region's stakeholders. Specifically, the One-Stop delivery system shall provide a true "One-Stop" experience, at which any employer, worker or job seeker can access the programs and resources they need, whether in-person or electronically.

Finally, the workforce system will utilize ongoing evaluations to assess programmatic success, providing for continuous system improvement.

Regional leaders have learned the COVID-19 pandemic brought about the implementation and sustainability of utilizing online technology for a broad range of services not only for the WIOA program delivery model but also for the business operations of those programs. The quick acceptance of utilizing teleconferencing in order to expedite meetings proved not only to be resourceful but successful in regional exchanges of the workforce needs, along with exploration of ideas and solutions in meeting those needs. Regional leaders now recognize not all services have to be provided in person.

The regional workforce system partner's goal will be to sustain the utilization of virtual services and operational practices in order to increase and expand access to business and industry workforce needs throughout the region. While business and industry adapted their business models to these new technology platforms, so did the public workforce system in aiding them in meeting their needs.

The region also will engage in analyzing best practices in WDB coordination from other similar metro urban regions in other states to better understand how to best serve their needs. Analyzing these other metro region comparable plans provides opportunities for operational optimization and alignment within the local boards. Our regional WDB leadership will commence a process designed to improve our alignment in serving the needs of our jobseekers, educators, and corporate partners.

Increasingly, our companies, educators, and strategies are multi-regional and require coordinated action. We understand more so now, than pre-pandemic, our workforce system should be more aligned with this trend and better support multi-regional planning and service delivery. Regional workforce leaders shared that efforts to shape the local workforce system would include a review of policies and procedures to ensure they are effective, flexible and to identify gaps and possible solutions to any service gaps that exist.

B. Describe the local goals for preparing an educated and skilled workforce (including youth and individuals with barriers to employment) and goals relating to the performance accountability measures based on performance indicators (Sec. 677.155(a)(1)).

Local goals include:

- Improved and expanded Regional sector partnerships, which increase the focus on critical in- demand occupations in key sectors
- Expanded career pathway opportunities, including work-based training models and integrated programs of study, that lead to industry-recognized credentials and improved employment and earnings
- Expanded workforce opportunities for populations facing multiple barriers to career advancement through improved career services, career pathway programs and expansion of bridge programs.

The Region recognizes and accepts the rapid technological change and workforce shortage the region's businesses are faced with. The Regional leaders are all engaged in implementation of

technology-based services into their service delivery models of not only WIOA services, but their partner providers such as approved training providers and partner programs. Many of the regional training providers implemented online learning platforms; hybrid programs of study and virtual training simulators for some occupational training opportunities. As new technology advancements are introduced into the workforce development industry, the region is committed to exploration and adoption as it may apply and enhance program services. Some recent examples that have come to light is virtual work-based learning opportunities, digital media rich career exploration, and oculus virtual occupational training programs.

With these new technology advancements, not all are affordable or equitable to regional partners, businesses and participants. The regional workforce leaders will continue to explore funding resource opportunities to engage in collectively for digital equity implementation and support.

The region has been nimble in order to ensure the public workforce system's performance is maximized and serves in the best interest of the client by meeting them at their point of need. It is noteworthy to add, as regional workforce leaders, we have learned the other side of the technology coin — that is the need to have a balance with all the service delivery models available — not all clients want or can even use technology-based service models — some want and need face to face service delivery models. There is a need now to achieve balance with them in order to meet the diverse clients the region serves. Further monitoring, evaluation and exploration will continue.

As mentioned in the earlier chapter, during the pandemic, the State did present a high priority of focus in supporting their reopening procedures with the local American Job Centers. With this high priority came state guidance and compliance issuances. Together as a region we were able to quickly respond to the State's guidance in full compliance.

For reopening practices, several boards noted the best practices included flexibility, sharing their use of split schedules and hybrid options that have utilized virtual methods of communication and ensured that staff were not all on-site together daily for public health safety measures. Respondents also noted that a regional effort, a best practice included the frequent pandemic regional meetings where an exchange of information at local levels was shared.

C.	pri	ovide a description of the <u>Regional and local strategies</u> that will achieve the vision and notiples. This must include a description of the strategies and services that will be used in a local areas:
		To facilitate engagement of employers in the workforce development programs, including small employers and employers in in-demand industry sectors and occupations
		To support a local workforce development system that meets the needs of businesses in the local area
		To better coordinate workforce development programs and economic development

To strengthen linkages between the One-Stop delivery system and unemployment
insurance programs
To promote entrepreneurial skills training and microenterprise services
To implement initiatives such as incumbent workforce training programs, OJT
programs, customized training programs, industry and sector strategies, career
pathways initiatives, utilization of effective business intermediaries, and other
business services and strategies to meet employers needs

NEEDR is committed to collaborate across partners and services to develop strategies to address the skills gaps across the Region, through the workNet Centers and led by the core partners. The partners will engage in a Regional planning process that explores career pathways, bridge programs, further development of ICAPPs, and workNet Centers tracking unemployed and underemployed individuals that lack a high school diploma, basic skills deficient, and post-secondary credentials. The NEEDR will develop additional strategies on how identified individuals will have access to the services and employment and training activities including providing access through the workNet Center, job readiness training integrated into classrooms, and working with training and service providers around stackable credentials.

The vision and principles of the NEEDR will be implemented through the following policy strategies that together are necessary to reach the NEEDR plan goals. The NEEDR has incorporated the following strategies, including several that align directly with strategies from the Illinois Unified State Plan and solutions addressing the bullets above within multiple strategies as well as specific strategies as appropriate.

The regional workforce leaders have worked together in building consensus for a regional equity lens definition in order for each local board to operate from: We actively work to expand access and eliminate disparities people experience, especially those from marginalized communities, by providing a customized service approach to all clients.

The above stated strategies as defined from two years ago will remain post pandemic and continue to serve the region and its business and industry needs. The pandemic did provide opportunities in how these strategies can be further supported through the use of advanced technology-based platforms. While many businesses are still altering their business models as state and local pandemic mandates are imposed upon them, they too are learning the value of how technology is aiding them in keeping their doors open and their workforce employed. We have learned now more than ever; the region is experiencing a lack of skilled workforce to these now technology based enhanced occupations.

Strategy 1: Strengthen relationships with local industry and enhance the ability to meet the needs of businesses

The NEEDR has been working to increase partnerships with businesses to better serve their needs through cooperative strategies with partners. For example, Will County developed a Business Service Team that identified the key employer services provided by the following entities: Joliet Junior College Career Services, Joliet Junior College Workforce Development,

Joliet Junior College Corporate and Community Education, Illinois Department of Employment Security, Employer and Employment Services, Workforce Services Division of Will County, Will County Center for Economic Development, and the Workforce Board of Will County. Two immediate projects are underway: the first is the identification and implementation of a Customer Relationship Management system to share employer connections and activities. The second is the development of a web-based information system to provide employers with an avenue to connect with the appropriate entity for specific employer services.

Lake County Workforce Development is also expanding and enhancing business services. As part of the work developing their local plan, workforce development staff have had opportunities to engage employers in surveys and focus groups to solicit new input into programming. Lake County Workforce Development also will review training programs and classes with employers to verify the relevancy of training programs to the skills needed in the workplace. Lake County Workforce Development is also developing solutions around the hiring needs of employers with a greater focus on the hard-to-fill jobs and positions that struggle with retention, as well as working with staffing firms and growing internship programs. In addition, Lake County Workforce Development is utilizing an on-the-job training strategy to assist small businesses that want to help employees move up the career ladder and create opening in entry-level positions.

In Kane, Kendall and DeKalb Counties, the Business Services Team has established contacts with small businesses that have participated or expressed interest in the on-the-job training and incumbent worker programs. Partnerships have also been established with the Aurora Regional Chamber of Commerce and the Elgin Development Group. Kane, Kendall and DeKalb counties are expanding the business services team to include two additional Business Service Representatives to strengthen the outreach to local businesses and to form mutually beneficial partnerships with employers. Existing relationships with the business centers at the Elgin, Kishwaukee, and Waubonsee Community Colleges will also be vital to maintaining open channels of communication with employers across all three counties in the local area. Kane County is currently developing web content to market and promote services to businesses on its website.

DuPage County continues to enhance and refine its business services offerings, with a renewed focus on work-based learning. New business services representatives were added in order to grow and strengthen relationships with employers, to learn of their workforce challenges and needs, and to provide them with a talent pipeline, especially for sectors experiencing a shortage of talent. A county-wide Business Services Team has been assembled to coordinate and synergize outreach to businesses. The team includes representatives from DuPage County Workforce Development Division, Illinois Department of Commerce, Choose DuPage (Economic Development), College of DuPage Business Solutions, and College of DuPage Center for Entrepreneurship. In addition to expanded outreach, the team conducts information sessions at which businesses can learn of the grants, tax credits, and other services available to help them become more competitive. The team is conducting a campaign to recruit additional business leaders to the DuPage Workforce Board in order to capitalize on the industry expertise

that they would bring to the Board and that would inform and guide local workforce development initiatives.

In order to coordinate business services as a Region, LWIAs in the NEEDR will explore ways to market Regional on-the-job training and incumbent worker opportunities to employers with multiple locations throughout the metro Region through coordinated efforts across local areas. The NEEDR is working to coordinate with IDES to provide system-wide services to employers and leverage employer relationships across funding streams. Local Business service team members held a Regional meeting to discuss best practices and Regional collaboration.

The Region's local boards are working to increase coordination around layoff events. Rapid response teams from each area will share their layoff events with others and encourage local employers to attend layoff event that might be outside of their county or city to recruit valuable workers from another location. The Region is working toward a Regional strategy that will include monthly communications that will approach layoffs from a Regional perspective.

The Workforce Partners of Metro Chicago have convened the Regional Integrated Business Services Team. The Regional BST meets regularly to discussion how each of the local areas have their business services structured and how different job functions are managed and delivered in each area. Incumbent worker training, on-the-job training projects, internships, adult work experience, files and monitoring, Rapid Response, and business services strategies are discussed, and promising practices are shared. The Regional BST provides an opportunity for building relationships among business service teams across the Region, exchanging ideas, and sharing job openings and company closures. For example, a large mail sorting company that recently moved into DuPage and contacted workNet DuPage's Business Services team for guidance on how to source candidates for roughly 30 openings. workNet DuPage shared the job information with counterparts within a reasonable commuting distance of those areas and connected the company to partners serving disabled and veteran job seekers. The Regional Integrated Business Services Team has made a commitment to meet six times a year and rotate meeting locations throughout the Region.

As mentioned in the earlier chapter, during the pandemic, regional BST meetings in 2020 were initially held in person but had to move to a zoom platform due to COVID. The inclusion of IDES and DRS has led to the team receiving information on what is going on at the state level and on upcoming events. Overall though their participation has also led to the development of special activities locally such as virtual or drive through job fairs for people with disabilities and enhanced coordination on rapid response events. Local area staff have also received training and information on IDES systems and greater assistance with outreach to dislocated workers through e-blasts. DRS has also provided information on their hiring events and business outreach activities so that referrals could be made across agencies where appropriate.

a. 2021 Plan: For 2021 the regional BST plan was recalibrated to be relevant to the current environment with COVID, mass layoffs and significant unemployment.

The plan was developed with input from the regional team and WPMC directors. It was decided that for 2021, the group would focus on three things: incumbent worker training, targeted business outreach and rapid response activities. The plan includes third party training, opportunities for peer discussion and learning, and the opportunity to work together on one to two projects in the coming months. The energy in this group and the interactions have been fantastic. It bodes well for future regional business services work.

b. Training needs: Training needs for regional BST members had been identified in late 2020 regarding the three focus areas for 2021: targeted employer engagement, rapid response and incumbent worker training. WPMC conducted a bid process to identify and obtain third party trainings for regional BST members. These trainings have been interspersed on the team's 2021 calendar of meetings, along with opportunities for discussion and planning regional activities. These trainings will initially need to be delivered virtually but hopefully by the third quarter of 2021, the team will be able to meet in person for them.

Engagement of Small Business and Promotion of entrepreneurial skills training and microenterprise services

The NEEDR and the local areas continue to target small business as well as larger employers, in recognition that small businesses employ nearly half of workers, including 48.3% working for firms with under 500 workers (the Federal threshold for "small business"), and 18% working for "very" small businesses employing fewer than 20 workers.²

Local WDB's coordinate with their Chambers of Commerce and Small Business Development Centers on entrepreneurship and a range of activities for small businesses and entrepreneurs, including hosting informational and networking events and workshops for small businesses. The region will explore offering workshops electronically and with coordination of other Regional partners. This work is often conducted in conjunction with the DCEO RED team. Local WDB's will engage SCORE (Service Corps of Retired Executives) to explore promoting entrepreneurial skills and microenterprises in the NEEDR.

NEEDR regional partners played a key role in the development of CMAP Bringing the Region Together for a stronger economic recovery report in 2020 and 2021. All regional partners understand and support greater coordination and investment in economic development in order to strengthen the region's competitiveness, by leveraging existing efforts to deliver more than the sum of their parts. Cooperation reduces intra-regional competition and enhances the region's global market reach, capital projects, and site readiness. New research shows the potential to sustain small- and medium-sized manufacturers by improving market growth and ecosystem initiatives across local boundaries.

Page **61** of **77**

² JPMorganChase, Institute: Small Business Data Dashboard, https://www.jpmorganchase.com/corporate/institute/small-business-economic.htm (retrieved January 26, 2020)

Strategy 2: Support employer-driven Regional sector initiatives

The NEEDR will gather information on promising practices throughout the Region and leverage these practices to support high-quality, customized, Regional and local initiatives in all of the targeted industry sectors. The many sector initiatives listed above in Chapter 1, Section B, provide further detail about how this strategy is being implemented in the Region and provide a sample of the type of initiatives that will be pursued in the coming years.

In September 2020, the seven county board chairs and the mayor of Chicago called on the Chicago Metropolitan Agency for Planning (CMAP) and Choose Chicago to assemble the Regional Economic Recovery Task Force and pursue robust economic growth that reduces inequity. Over the past year, this group helped the region focus on priorities, collaborate on solutions, and speak as one collective voice. With the task force completing its work in November 2021, we are pursuing these initiatives as a way forward for the region's recovery — working together, for the benefit of all.

Strategy 3: Provide economic advancement for all populations through career pathways and a strong focus on work-based learning activities

The NEEDR pursues a number of strategies focused on supporting economic advancement for all populations, with a specific focus on supporting entry into the workforce and movement along career pathways for our targeted populations as outlined above. The Region will pursue customized programs and work to build career pathways as outlined in Chapter 2, Section A, for populations including:

- Low-skilled adults
- Individuals with disabilities
- Returning Citizens (formerly incarcerated individuals)
- Out of School Youth
- Veterans
- English Language Learners
- Homeless individuals
- Older individuals
- Long-term unemployed individuals

A number of projects are being pursued Region-wide. In all cases, the WPMC will work to disseminate information about the project and support peer-to-peer learning so when an initiative is successful in one Region it can be replicated or adapted to succeed in another Region.

As outlined in Chapter 1, Section A.3, the Region worked to develop and implement industry guides and manuals, industry and occupational focused PowerPoint templates, industry sector information sheets, and demand occupation information sheets. The guides and manuals incorporate career pathway materials and information to help individuals, workforce career counseling staff, other staff and business customers in developing pathway-focused training and worker preparation activities.

Work-based learning activities are outlined specifically in Chapter 3, Section D, immediately below. The Region is strongly focused on delivering a broad array of work-based training initiatives in conjunction with Regional and local businesses.

The Accelerating Opportunity initiative helped Illinois implement ICAPS, The Integrated Career and Academic Preparation System, which moves Adult Basic Education from a system focusing on attainment of the GED or equivalency to one that transitions students to post-secondary education credentialed programs. ICAPS is a partnership between Adult Education and Career & Technical Education. It integrates technical training and basic skills education in a team taught environment, leading to industry-recognized credentials and opportunities to continue on a career pathway. The NEEDR WIOA partners will work to support expansion of ICAPS. Additionally, the WIOA partners will work within the local areas to develop or expand work experience, internship, and employment opportunities for adults and youth, including those with barriers to employment. In general, many of the local areas have been moving away from individualized training accounts toward on-the-job training and work-based learning and/or blending on-the-job training and internships with ITAs and will continue this trend under WIOA.

In Lake County, the Lake County Workforce Development Board is working to expand the current on-the-job training program, which will be used to move employees up the career ladder. The idea is to create openings in entry-level positions and work with employers to fill those openings. The Region will also work to coordinate incumbent worker trainings across counties so that employers interested in particular trainings can take advantage of nearby trainings in another local area.

The Region is working with IMEC, the local Manufacturing Extension Partnership (MEP) on a significant project to move students onto career pathways in manufacturing including the region's Apprenticeship Expansion grant in which IMEC serves as the regional Navigator. And as outlined in more detail below in Chapter 3, Section D, the Region is implementing a wide range of Apprenticeship initiatives both region-wide and in individual areas that support moving a diverse population through career pathways using the apprenticeship model.

The Universal Technical Institute in Lisle (DuPage County) hosted a Ford Motor Service Tech Training, which 35 students from Ford dealerships across the 10-county Region participated in 15 weeks of training. This is duly noted because it was the first incumbent worker training project the WPMC worked together to develop and fund. And in Chicagoland, the Medical Assistant Pathway Program (MAPP) offers a unique opportunity for current full-time healthcare employees to complete a Medical Assistant (MA) certification program at Malcom X College on Chicago's West Side over the span of 18 months. Members of the cohort will participate in a 160-hour externship to provide additional training and experience.

Regional workforce leaders going forward will now explore flexibility in their current policies that can better support advancing industry specific career pathways. One example shared among the group is where the current training/testing policy prevented a participant to timely industry training program enrollment due to a testing center being closed during the pandemic.

The participant did not have access to any other testing center in order to test out to meet enrollment criteria. Thus, causing the participant to drop out of the health care occupational training program. A Regional assessment of current policies will aid the regional workforce leaders to look at which policies can better support building a skilled workforce in a timely manner, including a global pandemic. As the pandemic recedes, the workforce leaders will explore a regional work group to begin to assess and inventory policies that need to be modified to further support regional workforce successes for businesses and enrolled participants.

Strategy 4: Expand service integration

This strategy integrates and enhances the career services now received through education and workforce funding streams and programs especially for populations facing multiple barriers to employment. The Region will implement state policies on how to integrate the delivery of enhanced career services resulting in individualized plans and coordination of case management services based on these plans. The Region will use career services and case management guides and training provided by the state and follow the direction of the state to implement integrated case management systems across applicable core programs that allow data sharing between multiple service providers and programs.

The NEEDR will work with partners throughout the Region to participate in the IWIB Integrated Service Delivery Team and begin to coordinate and implement strategies that have reported measurable outcomes.

The NEEDR has a history of successfully conducting referrals among counties, especially for customers who are located near the county border. Rapid response activities have required the LWIAs to work collectively as one Region to serve those affected. The LWIAs are committed to serving customers across the Region in a seamless manner and have developed the awareness of who to contact in neighboring counties for referrals. A common Customer Relationship Management (CRM) tool has been proposed across the NEEDR, however costs and security concerns have delayed those activities.

The NEEDR and the NIWC have partnered to provide career guidance and career skill classes to the Illinois Workforce Partnership (IWP). The NWIC has expanded its in-district tuition models for WIOA customers receiving tuition vouchers. This integrated model streamlines the class selection and enrollment process for WIOA customers and reduces the administrative burden for the local areas and community colleges within the Region.

As part of overall service integration across the Region, priority activities will include:

Regional Business Service Team – Building on the work done already by the Regional Business Team and the Region's wider Service Integration goals, the Region will continue to develop the Regional BST through activities both in terms of breadth (inclusion of more partners) and depth (more integrated activities). The Region has piloted several innovative activities that will be continued and expanded in coming years. The Regional BST has worked together on numerous rapid response activities as

- well as demand-side projects where a Regional employer has a major hiring need that demands the efforts of the entire Region to identify, prepare and refer large numbers of workers to fill a critical need.
- <u>Front-Line Staff</u>: Career Planner/Career Coach development and training: The Region is
 working to build on the BST model to more formally bring together Career Planners to
 share best practices, identify innovative ways to encourage and support partner
 integration, and to conduct cross training and program information/resources across all
 programs provided in the One-Stop Centers. This will be conducted through regular
 round-tables and other information-sharing methods.
- One-Stop Operator Development and Training Similarly, we have begun to bring together the One-Stop Operators from all seven LWIAs to give them a larger context for the work they do and provide them with an avenue to share information and receive exposure to Regional activities.
- Northeastern Illinois Workforce Coalition (NIWC) Seven Local Workforce Development Areas and twelve community colleges in Northeast Illinois have long partnered to provide career guidance and career skills classes to its customers. They have collaborated on special grants, such as the Health Professions Opportunity Grant (HPOG), and the Accelerated Training for Illinois Manufacturing (ATIM). These training grants and the community colleges agreed to in-district tuition for the WIOA grant-supported students. NIWC has continued to expand this in-district tuition model for WIOA customers receiving tuition vouchers.

As noted elsewhere in the Plan and immediately below, the Region would benefit from a common customer relationship management (CRM) system to better support the work of service integration system-wide.

Coordination with Wagner-Peyser and Unemployment Insurance programs is described below in Strategy 7.

During the COVID 19 pandemic, the region noted that business operations shifted initially at the onset of COVID-19 pandemic to that of survival to complete daily tasks and manage operations during COVID rather than sharing best practices or integrating/partnering with others. A few boards elaborated on their experience noting difficulties with workforce shortages, short-staffing, and overall stress on the unemployment system during COVID further hindering service integration. Regional workforce leaders were directed to accommodate the high priority service towards the unemployment insurance program in order for these UI claimants to have direct access to the public workforce system. The State assistance in implementing an online 24/7 WIOA participant application aided the program. The UI system did require access to the WIOA data system which aided the pandemic situation of serving UI claimants. The regional workforce leaders are looking forward to opportunities from the State that will serve helpful for more engagement and solutions in serving UI claimants.

While this shift in urgency to maintain day to day operations for all programs, a positive pandemic outcome to the overall state of strategy implementation shared during the COVID-

19 pandemic was the implementation of accelerated use of technology in the delivery of program services and it reemphasized the importance of working together as a system. The region is seeing virtual meetings occurring more so to expedite and to expand service integration which have allowed them to move forward with outreaching more community-based organizations that may have not been active participants in the past.

The regional workforce leaders will explore WIOA program and partner program policies in collecting data on referrals made among the programs in order to identify gaps that need to be addressed as well as further establish equitable access to all programs. This will apply to follow-up services back to the referral program in order for appropriate case management actions to be taken. One specific example was shared:

Job Center of Lake County's UNIFY Referral System -

In collaboration and support of the consortium and the Lake County Workforce Development Board, the internal partner Unify webpage was designed and launched in July 2021. The Unify webpage includes snapshots of each of the 14 Job Center partners and an electronic referral system. This internal partner webpage will increase understanding about partner programs among frontline staff members of each organization and facilitate referrals. Unify will also create a seamless process for our customers to receive a broader array of services in a more all-in-one manner. The success of this referral system was realized quickly with 240 customers being referred in the first 6 months between 13 partners. The One-Stop Operator for the Job Center of Lake County presented and shared the specifics of Unify with the regional partners. Since then, Job Centers across the region are now duplicating Unify and are implementing this process within their local area. This demonstrated the success in the focus on human experiences over processes.

Strategy 5: Promote improved data driven decision making

The Northeast Economic Development Region seeks to more aggressively use data (workforce intelligence) from a range of sources and at the qualitative and quantitative levels to better drive decision-making and support the state and Regional commitment to workforce development and job creation.

The Region will work to better capture labor market information that will allow employers and job-seekers to promote and access job openings, review changing labor market trends and opportunities, identify funding opportunities and find education, training and support services.

This strategy supports employers by establishing and managing Regional sector partnerships using talent pipeline management tools and resources. The region will provide easier access to career guidance and planning information for the delivery of enhanced career services, including information on career pathways within critical sectors of in-demand industries. It also will provide better information to employers on how to promote career opportunities and job openings and access business services, education, training resources and services.

All LWIAs in the Region have access to and purchase a variety of privately developed labor market information systems. These include: EMSI, Chmura (JobsEQ), Help Wanted online, and Burning Glass among others. The utilization of a combination of secondary data and real-time data for both employers and job-seekers has ensured a much richer perspective on the labor market, labor force needs, and future skill requirements.

The Region regularly collects and publishes key workforce intelligence by sector and posts it on the Regional website. Data mirrors the types of data that were gathered in preparation for this Plan development and included in Chapter 1 and is updated quarterly. More extensive detailed data is gathered and shared among the Regional Business Services Team and used by the LWIAs in identifying new initiatives, re-focusing the targeting of industries and in-demand occupations, and making other data-informed decisions. Data is shared with economic development partners and those entities also share their data with the local areas and the WPMC.

By sharing and expanding access to workforce intelligence of various types and levels, the NEEDR was able several years ago to successfully identify the TDL sector as a critically indemand sector and request grant funds that supported career pathways in the industry. These career pathways have placed an emphasis on incumbent worker training, upskilling the talent in TDL.

The NEEDR will look at promising practices from among the partners throughout the Region on how to use and expand access to workforce intelligence. The Workforce Partners of Metro Chicago received a grant to develop robust tools and user-friendly information about Regional key industry sectors and local high demand occupations. The tools bring together key, most up to date labor market data to assist job seekers in being better informed in making employment choices, career decisions, and researching training opportunities.

As noted elsewhere in the Plan, the Region would benefit from a common customer relationship management (CRM) system as noted in the section immediately below. for both job-seeker and business customer case management, across all partners. Some local areas have their own systems using proprietary or off-the-shelf systems (Salesforce, others), but all seek a more comprehensive solution across partners and hope for such a solution at the state level.

The region is data rich and will place emphasis on how to use the data, identify where the data gaps are and address those gaps with actionable strategies. Regional leaders will learn from partner programs data reporting and analysis to see if there are opportunities to further collaborate to improve upon policies and referral processes to ensure expanded and equitable access to all the programs.

Another area of importance that the pandemic has caused is many programs have seen a decrease in program enrollments and/or access in certain target populations during the pandemic. Cross pollination of the various program data taken during the pandemic will aid the region to address service gaps based on target population demographics. The regional workforce leaders will explore ways for the partner programs to collectively work on sharing

aggregate data in order to address partner program access, service gaps, and needs.

Strategy 6: Increase coordination between workforce development and economic development

Each of the Region's local areas will work closely with their respective economic development organizations, as outlined above in Chapter 2, Section C, in a variety of activities. The region will in particular work with economic development to identify the value add of specific employer driven programs, such as on-the-job training and incumbent worker training. The local WDBs will work to create expanded relationships with Chambers of Commerce on a range of activities around partnering with businesses, supporting employment at firms moving into the Region or expanding, and growing small businesses as noted above.

Workforce development business service teams have sponsored round tables with economic development partners and the Region plans to expand this practice to include additional core partners and to span across local areas. For example, in Lake County the public/private economic development organization, Lake County Partners, and the Lake County Workforce Development Board engage in formal quarterly meetings and other communication with the economic development departments in each municipality and local chambers of commerce to share information about new and growing businesses, technology incubators, and small business start-ups.

The NEEDR will gather information on promising practices of collaboration with economic development entities throughout the Region, including many efforts referenced in Chapter 2, Section C, above, and leverage these practices.

While the pandemic availed and continues to do so with various federal and state pandemic funding sources, regional workforce leaders are continuing to outreach to their regional leaders to access these funding sources in order to aid the local public workforce system to serve more, train more and become a more equitable workforce delivery model. A few local boards have outreached, and to date have been unsuccessful in attaining funding partnerships with local economic development, county and municipal organizations. Regional workforce leaders will continue to explore national best practices where regional efforts representing several local workforce boards have been successful in attaining a funding source to support implementation of regional workforce efforts. One example is the Connecticut displaced workers job training program, with funding made available through the CARES Act where the state Governors Workforce Council (GWC) partnered with their five regional workforce boards, employers, nonprofits, and the community college system to fund 19 workforce programs for displaced workers. They prioritized jobs with family supporting wages and strong career pathways, primarily in Healthcare, IT, and Manufacturing. This funding opportunity served 1,100 participants making available training and employment opportunities, access to childcare and transportation as well as a training stipend.

Strategy 7: Strengthen linkages between the One-Stop delivery system and unemployment programs

Wagner-Peyser staff are co-located in the One-Stop centers providing employment services to all job seekers. Title I and Wagner-Peyser (Title III) staff work together on joint business service committees, coordinating outreach to businesses at the policy level as well as participating together on individual business service teams and the regional BST. Efforts to further coordinate business services will be expanded. The NEEDR will work with partners to implement strategies and practices noted by the IWIB Integrated Business Services Team.

The Illinois Department of Employment Security (IDES) has integrated the UI system's Reemployment Services and Eligibility Assessment (RESEA) initiative into the One-Stops in the region. The RESEA program provides access to reemployment services through formula-based funding and a series of requirements intended to increase the use and availability of evidence-based reemployment interventions and strategies. The permanent RESEA program has four purposes:

- 1. Reduce UI duration through improved employment outcomes;
- 2. Strengthen UI program integrity;
- 3. Promote alignment with the vision of WIOA; and
- 4. Establish RESEA as an entry point to other workforce system partners.

Through the RESEA profiling process, UI claimants most likely to exhaust benefits are targeted and required to receive assistance with their reemployment efforts. IDES RESEA Workshops which are delivered at the start of services to each RESEA participant include Workforce Services-Title 1B staff presenting the WIOA Application and program eligibility information and orientations to other partner programs and services. Completing a WIOA Application is part of the RESEA Workshops in the region.

The State assistance in implementing an online 24/7 WIOA participant application aided access and participation into the program for new pandemic related UI claimants. The UI system did require access to the WIOA data system which also served well during the pandemic situation of serving UI claimants. The regional workforce leaders are looking forward to opportunities from the State that will serve helpful for higher levels of engagement and solutions in better serving UI claimants. Equitable engagement with partners, stakeholders, and the public is at the heart of building an inclusive and thriving region. The pandemic underscored disparities as well as common needs across our communities and partner programs.

CMAP and Choose Chicago brought together city and suburban leaders, industry experts, researchers, training and education providers, and nonprofits, among others. This included partnering with organizations whose communities face barriers to participating in the public process, including residents of color, low-income populations, people with disabilities, and those with limited English proficiency. Members shared insights through quarterly meetings, breakout discussions, small groups, surveys, and more. This process focused on immediate and long-term actions to accelerate a range of private and public initiatives already underway.

D. Describe Regional strategies that will increase apprenticeship and other work-based learning opportunities.

Apprenticeship

As noted above, WPMC received a grant from the Illinois Department of Commerce and Economic Opportunity (DCEO) to hire and support Regional Apprenticeship Navigators. Working primarily in the Healthcare, Manufacturing, and Transportation, Distribution and Logistics sectors (and the technology occupations within all these sectors), the Navigators are working with local business service teams or resource teams to identify employers interested in establishing or expanding apprenticeship programs, including pre-apprenticeship and youth apprenticeship programs.

The Illinois Community College board (ICCB) received a USDOL grant to expand apprenticeship programs in IT, a project active in the region. A number of other competitive Apprenticeship grants have been secured by Regional partners that continue to expand access to apprenticeship and expand the scope and diversity of industries in which apprenticeship is delivered. Apprenticeship projects in the area include multiple DCEO Apprenticeship Intermediary grants and the Chicago Cook Workforce Partnership's ConstructionWorks project in conjunction with the Illinois Tollway.

The 2019 regional grant mentioned in Chapter 2 of this plan ultimately served the region in engaging additional businesses for opportunities in apprenticeships and other business services offered. By the end of the grant, the navigators had engaged 204 new businesses, completed four newly registered apprenticeships with 13 more paused due to COVID, and enhanced three existing apprenticeships with five more paused due to COVID. A number of in-person scheduled meetings were canceled due to COVID, but it was possible to conduct some meetings virtually. Businesses became less engaged with the project as the impact of the pandemic became apparent. As a result of this project, the navigators WPMC were able to identify multiple businesses interested in partnering with the region to establish or enhance registered apprenticeship programs. The region was awarded a grant to cover part of the cost for three of the apprenticeship projects submitted. The three companies were Otto Engineering from Kane County, FSGI from DuPage County, and VO-TECH from McHenry County. In total, these companies will graduate 14-15 apprentices.

There was a significant impact from COVID on this project. Many company leaders decided they needed to put off employee training and focus on their core business as a result of the pandemic. One of the activities included in the grant was the creation of an Apprenticeship Advisory Council. Originally it was intended to have a mix of educational institutions, workforce development agencies, employer association and others. The WPMC, with input from the navigators, decided the council should just be representatives from businesses from across the

region because their input was the most important for the project. The meetings were held at business sites of the representatives on the council. COVID impacted the council's ability to continue to meet at business sites and share information, apprenticeship ideas, programming and site tours.

Other Work-Based Learning

The Region's broad array of work-based learning activities are referenced above. All are built in close conjunction with employers and industry organizations and as partnerships between WIOA Title I and local community colleges and in particular their CTE programs. Some examples include:

- The Nicor Gas Career Academy is a six-week job-readiness program designed to prepare participants for entry-level work in the utility industry with a focus on natural gas.
- The WEL (Work, Earn, and Learn) Program delivered by Lake County Workforce Development provides an opportunity to complete a curriculum-based work experience with a local employer. The participants learn new skills from industry professionals. The work experience provides the opportunity for participants to earn industry-based credentials during or after the work experience. The purpose of the WEL Program is to improve an employer's strategy for hiring a skilled workforce and create a talent pipeline into hard-to-fill positions. Some of the most recent WEL programs include Transportation (Flagger, CDL, Forklift Operator, OSHA, CPR, and First Aid), Diesel Mechanics, Warehouse Management, and Graphic Design.
- Edward-Elmhurst Health and Northwestern Medicine, who sit on the DuPage WIB, have discussed critical hiring needs and identified Medical Assistant (MA) and Patient Care Technicians (PCT) as most in-demand positions. Together with the Board, a Healthcare Talent Pipeline was developed to steer clients from the local workforce system towards these occupations. Edward-Elmhurst Health utilized Incumbent Worker Training funds to further upskill current employees.
- DuPage County partnered with the College of DuPage to provide CNA training to existing Edward Elmhurst employees to address the shortage of patient care technicians (PCT) across the region. The County utilized IWT dollars to fund the training.

As the region's businesses and educational partners reopen and further explore how new enhanced work-based learning opportunities can grow, the regional workforce leaders will support to collaborate and assist anyway they can aid them with these new offerings in order for the WIOA program participants to engage in. Mentioned earlier in the chapter, some employers along with their education providers are exploring virtual work-based learning models such as utilization of the oculus occupational training simulators in order for students to retain and complete their career pathways. Regional workforce leaders also support taking a data-driven approach to implement long-standing priorities like work-based training and barrier reduction for target populations — efforts that will expand opportunity while reinvesting in the region's human capital.

E. Describe initiatives to shorten the time from credential to employment and address how

the area will work with the education system to begin putting training opportunities in place to meet this strategy.

Education Partners realize the value and significance of shortening the time from credential to employment. A range of activities are in place region-wide. All work-based learning activities (OJT, pre-apprenticeship, apprenticeship, and incumbent worker training) are geared toward moving workers into employment more quickly and effectively.

The Regional and Local Business Service teams, which include the community colleges, listen to employer needs and work to better understand employer training needs. Insights from these dialogues is shared to the local high schools in order to identify CTE and other programs focusing on short-term credentials that be built into dual-credit programs.

Community colleges across the Region have partnered with high schools to offer dual credit programs, which help students quickly complete their degree and enter the workforce, while saving money along the way. The community colleges in the Region are also working with four-year universities to ensure credits are recognized and accepted.

Community colleges are exploring a range of non-credit programs in conjunction with businesses, which often facilitate industry-recognized credentials more quickly than traditional course timelines, especially when these are interim credentials that would normally be part of a longer college course or program. Workers retain the value from these interim steps in themselves and should more easily be able to later take additional credentials that can be stacked toward college degrees.

McHenry County College, for instance, offers Fast Track, a program for students to earn professional certificate and degrees in 8-week sessions or shorter. MCC incorporates apprenticeships, internships, or other work experience into the student experience to support the learning and demonstration of employability skills.

•.	scribe the steps that will be taken to support the state's efforts to align and integrate ucation, workforce, and economic development, including:
	Fostering the improvement and expansion of employer-driven Regional sector partnerships to increase the focus on critical in-demand occupations in key sectors Expanding career pathway opportunities through more accelerated and work-based training and align and integrate programs of study leading to industry-recognized
	credentials and improved employment and earnings. Expanding information for employers and jobseekers to access services by improving the Illinois public-private data infrastructure to support the alignment and integration
	of economic development, workforce development, and education initiatives for supporting sector partnerships and career pathways.

Sector Partnerships

As detailed in Chapter 1, LWIAs in the NEEDR have worked in recent years to expand its sector

initiatives, including several sector centers in Chicago as well as sector partnerships throughout the Region and sector-based career pathway programs at the community colleges.

Regional initiatives will be guided by the development of a statewide policy framework that defines the goals and guiding principles of employer-driven partnerships and how state and Regional resources can be used to launch, expand and support them. The state has developed a statewide guide for business and industry associations to work with education, workforce and economic development in establishing and managing these partnerships to achieve and promote economic growth and economic advancement. This Region will work to align and integrate business services among the core programs along with Regional economic development partners. The Region will explore how to integrate funding and resources from core programs and economic development to support employer-driven sector initiatives, including leveraging rapid response and layoff aversion for business retention. Additionally, the NEEDR will work to share demand occupation information and develop common marketing and outreach materials around key industry sectors and demand occupations.

The Region will continue to promote opportunities that lead to career and economic advancement in critical and in-demand industries.

- As described above, the Region will support expansion of ICAPS programs.
- The Region is also interested in replicating the ATIM program in other parts of the NEEDR and in other sectors.
- Local partners are working to offer new career pathway programs. For example, the College of Lake County (CLC) is developing a career pathway that will be initially focusing on attainment of the CNA credential. The Adult Education Division of CLC has been working to gain approval of this program. CLC is also exploring accelerated training in IT which would include short-term, certificate based training based on employer needs and address the dislocated worker skill gap.

Another new work-based career pathway program is underway at Harper College. Harper College received a \$2.5 million grant to support Apprenticeships on Demand, a new initiative that aims to integrate technical instruction and on-the-job learning to train workers in highgrowth and high- demand fields including insurance, IT and manufacturing. The U.S. Department of Labor awarded a total of \$175 million to 46 applicants through its American Apprenticeship grant competition, the single largest investment to date to expand U.S. apprenticeships.

Especially innovative is the partnership between Harper and Zurich, which recently teamed to launch a first-of-its-kind apprenticeship program for the insurance industry. The program, which will foster the next generation of underwriters and claims professionals, will emulate the longtime successful dual education model in Switzerland. The first cohort began in January 2016. All apprentices are hired by Zurich into entry-level positions. They attend classes at Harper two days a week pursuing an Applied Associate of Science degree in Business Administration, with a concentration in Insurance. The course pathway includes several industry-recognized credentials. Tuition

- and fees are paid by Zurich. Zurich also provides incremental increases in pay to the apprentices as they progress through the program. Harper College and Zurich worked collaboratively to design the curriculum pathway for this program.
- Additionally, the College will offer apprenticeships in manufacturing, including Industrial Maintenance Technician, Computer Numeric Control Operator and Supply Chain Assistant. Apprentices are paid employees who pursue formal coursework at Harper College focused on the Applied Associate of Science degree in Manufacturing. Apprentices follow the traditional earn and learn model where they apply the concepts learned in the classroom to on-the-job experiences. The course pathway includes several industry recognized credentials. Tuition and fees are paid by the employer and apprentices receive pay increases regularly, as they progress through the program. Employers provide input into curriculum design.

Career Pathways

As described above, the Region has been expanding career pathway offerings throughout the workforce development system through the ICAPS program. ICAPS includes comprehensive academic and social student supports (e.g., tutoring, childcare, transportation, access to public benefits, subsidized jobs), making the program ideal for many populations with barriers to employment. In the NEEDR, ICAPS is offered at City Colleges of Chicago, Prairie State College, McHenry County College, Elgin Community College, College of DuPage, College of Lake County, Joliet Junior College, Waubonsee Community College, Kishwaukee College, South Suburban Community College and Harper College. Efforts are underway to develop and expand other career pathway initiatives in the Region to serve populations with barriers. For example, McHenry County is coordinating with Vocational Rehab for an on-the-job training and evaluation program for people with disabilities and is also working on plans to coordinate career pathways and career service delivery with McHenry Community College.

The Region's providers will advocate that the ICAPS model be expanded to include non-credit programs, which are currently not allowable under the model. Improved coordination between core partners through the MOU negotiation process, co-location of services within One-Stops, and adult education's involvement on the Local Workforce Boards should make referral into these programs a reality. Additionally, local programs will explore ways to better leverage TANF, SNAP, CSBG and CGBG for support services for participants facing multiple barriers.

Bridge Programs

Bridge programs prepare adults with limited academic or limited English skills to enter and succeed in post-secondary education and training that leads to career path employment in skilled jobs. While there is not a dedicated federal or state level source for bridge funding, the Illinois Community College Board and Commerce have expanded and continue to expand these programs within their existing workforce and education programs. The Illinois Community College Board recently released their RFP for adult education. The RFP puts focus on coordination under WIOA, bridge programs, and accelerated learning strategies for lower-skilled adults and ESL learners.

The Career Foundations curriculum is a tool to educate low-skilled adults on career pathways and support transitions to sector-focused bridge programs and post-secondary education and training at community colleges or community-based providers. The curriculum exposes students and job seekers to local career pathways programming options, assists with creating a plan to transition to advance to post-secondary education or training, and encourages job seekers to not only focus on the immediate job, but plan for how they could advance along a career pathway. Currently, Career Foundations is being implemented across the seven City Colleges of Chicago within the Adult Education department. Additionally, there are a number of community-based adult education and workforce providers (including WIOA Affiliate sites) in LWIA 7 are implementing the curriculum within their workforce or adult education programs.

Expanding information for employers and jobseekers to access services by improving public-private data infrastructure.

Local areas and the Region will work to implement any state-led initiatives to improve the public- private data infrastructure. Given the diversity of data systems between partners in the system, it will be necessary to have leadership from the state to allow for comprehensive integration.

The State of Illinois currently provides multiple platforms for clients to access services through technology.

- Illinois workNet, managed by the Department of Commerce and Economic Opportunity (DCEO), is a client-facing website that includes listings of all WIOA Title I providers including approved ITA training providers and programs. The site also includes links to the websites of all the other state agencies that provide services under the other WIOA titles.
- Illinois JobLink, managed by the Department of Employment Security (DES), serves as
 the state's labor exchange site. Employers post job openings search candidates.
 Jobseekers post resumes and search for and apply to the posted jobs. Unemployment
 Insurance recipients are required to post a resume on JobLink to maintain their benefits.
 JobLink also includes links to the websites of the other WIOA titles and partners.
- The Department of Human Services' (DHS) website includes an on-line web referral for Title IV Rehabilitation Services. The simple form feeds directly into the Rehabilitation Service's case management data system and is assigned to an RS case manager based on zip code.

A variety of agencies provide workforce services to regional residents, using a variety of public and private funding sources, including those listed above but also others led by other state and local partners. Agencies use multiple data systems and spreadsheets to track participants and outcomes for each program. As a result, neither service providers nor funders have a holistic view of the workforce system's impact. To address this issue, The Partnership created Career Connect, an integrated workforce information system for the Chicago/Cook area. Career Connect has served as the front-end data system for the area's workforce service providers to

track job seeker clients across programs and funding streams.

Career Connect includes both business service and case management functions. Career Connect allows The Partnership and its network of workforce service providers to conduct WIOA Title I eligibility, case management, and performance management; track participation and outcomes in non-WIOA grants, including tracking co-enrollment in WIOA; create an individualized employment plan for each job seeker customer; post job orders on behalf of employer clients; rack services provided to employers; easily pull reports to track job seeker and employer status and outcomes

All WIOA data entered in Career Connect transfers to the State's Illinois Workforce Development System (IWDS) where it is compiled for WIOA Title I federal reporting and performance management.

In March 2018, the Chicago Citywide Literacy Coalition (CCLC) launched a Career Pathway Navigator initiative. The navigator is housed at the Near West Side WorkNet Center and connects clients with WIOA Title I and Title II services offered by 13 agencies in Chicago's Pilsen neighborhood. In summer 2019, CCLC began using Career Connect to track client referrals across the 13 partners. With minimal data entry partners can refer clients to services at any one of the 13 agencies and track the status and outcomes of those referrals. CCLC plans to expand the Navigator model to two other workNet Centers in the next year, and the other sites will also use Career Connect to track referrals.

In 2020, The Partnership plans to pilot a similar referral process at one or two of its workNet Centers to track referrals across the WIOA mandated and required partners. Due to the lack of a unified state data system, workNet Centers primarily use paper forms to refer clients to partner services, making it difficult to track referral outcomes. Career Connect will provide a tracking and follow-up tool for both the agency making the referral and the agency accepting the referred customer. All participating agencies will be able to run real-time reports on the status of referrals.

The Partnership is working with the City of Chicago to create an online resource to connect people with disabilities to workforce services and other resources. The site will also help employers understand and meet accommodation requirements.

In times of crisis, as the region leaders are learning during the COVID-19 pandemic, access to human and social services can help workers hold on to high-quality work. COVID-19 exposed the need for reassessing supportive services under current funding and improving how residents connect with available resources.

The Regional Economic Recovery Task Force members identified opportunities for swift, joint action to address significant regional issues. Given the scale and scope of COVID-19's impacts, these initiatives prioritized lasting partnerships that would help to put available resources to work — both now and over the long term.

G. As part of the 2022 modification, if needed, describe the impact of the pandemic on how the Local Workforce Board(s) will coordinate the regional workforce, education and economic development activities with regional activities that are carried out in the local areas not covered in the above sections. Include what steps, to the extent known, that will be taken over the next two years to adapt to the impact of the pandemic regarding how the Local Workforce Board(s) efforts for regional coordination.

NEEDR plans to continue learning about the circumstances surrounding COVID-19 and abiding by federal, state, and local recommendations and guidelines. Regional workforce leaders at the local board level will continue to engage with community and program partners to further explore ways they can collaborate to better the public workforce system and meet the high demand for skilled workers the pandemic has caused. This includes exploring current policies, partnerships and funding opportunities to aid community leaders to better serve their businesses, and eligible program participants.

The above plan modifications noted several examples of regional efforts, work groups and economic recovery task force, where workforce leaders and partners remain to serve on and further support to aid the region in immediate and long term actions to accelerate equitable recovery initiatives.

H. As part of the 2022 modification, describe how a *workforce equity lens* is or will be incorporated in the implementation of regional workforce, education, and economic development strategies.

As noted earlier in the chapter of this plan modification, regional workforce leaders have and continue to work together in building consensus for a regional equity lens definition in order for each local board to support and collectively operate from: We actively work to expand access and eliminate disparities people experience, especially those from marginalized communities, by providing a customized service approach to all clients. Through the modified strategies stated and the sharing of partner aggregate program data, regional leaders will begin to identify the equity gaps that require attention and action. Regional workforce leaders support sharing of data in order to make data informed decisions to better serve and increase access for all populations within the region.

2022 Percent of Employme Annual of Inthis Indust		NUFACTURING USTRIES FOR PRINCIPAL OCCUPATIONS IN THE NORTHE	AST REGION						
100 Mathematical Mathematic						dol funnsk	Occupation Openings in	of Occupation Usat is in this	In this Industry that is this
13 1 1 1 1 1 1 1 1 1			èsquaş	20C CORE	SOC TIME	ciperangs	-		0.8
100 100									
1988 Pools Pools	313						1	06	12
18 Persistant of the control of	321	Wood Product Manufacturing					2	19	0.8
100 100		Paper Manufacturing							
100 Part							-		
Margin Profession of Profession Managemen 1987 1988 1988 1989 198									
Market M						}	\vdash		
Manipulation of the programment of the programmen			Manufacturing Production Process Development	11Y3051	Industrial Production Managers**	93	-		·
100 Congress of History Robusthandering 1							3	28	13
Mathematicas (332	Fabricated Metal Product Manufacturing					10	11	
100 Control Con	1	Machinery Manufacturing							+
1988 Content on Authorizon (1998) Profession Authoriz									
1988 Position semble stands stands stands stands of the stands st									
100 Social Members the Infection 1									
13 1									
100 1	-								
1988 Register of the Product Manufacturing 1997 1 1 1 1 1 1 1 1 1							1	06	0.3
Mathems Annual Manual Manua	322	Paper Manufacturing					1		0.2
100 100			Logistics & inventory Control	11Y3071	Transportation, Storage & Distribution Managers**	120			
100 100			,		· · · · · · · · · · · · · · · · · · ·				
1									-
1									
100 100									
100 1				1			3	18	0.5
Markey Manufacturing Associately Resolution Associately Resolut	326	Plastics and Rubber Products Manufacturing					1	0.8	03
13. 3 Molescont Manifestering Manifestering 1970 (1970)	327	NonmetallicMineralProductManufacturing					1	04	0.2
Modificacy Monification Monificacy Monification Perspectival Monificacy Perspectival Monificacy Perspectival Monificacy Perspectival Engineeric Monificacy Perspectival Monificacy Perspec				l					
Secondary and Electrical Conduct Mondischaring 19			Manufacturing Production Process Development	11Y9041	Engineering Managers**	151			
Setting Set						ŀ			
19.0 100						•			ļ
Micelancous Municipatricing 1									
3.4 Perfoliuman Coal Products Manufacturing Perfoliuman Coal Products Manufacturing 1 Manager, All Other Ind. Lightics Analysis)** 4 Manager, All Other Ind. Lightics Analysis, All Manager, All Other Ind. Lightics Analysis, All Manager, All O	339						2	14	0.5
Politics and Manufacturing Politics and Misobler Product Manufacturing Politics and Misobler Product Manufacturing 1,489 3 02 03 03 03 03 03 03	311	Food Manufacturing							+
Pastics and flusher Product Manufacturing 1988									
1							-		
33 Machinery Manufacturing Machinery Manufacturing 4 0.0			Logistics & Inventory Control	1179199	Managers, Ali Other (incl. Ingistics Analysts)**	1.489	_		
Computer and Electronic Product Manufacturing 1			Logistics with the system of	1	(Harington) His man hard	2,102	_		
							4	03	03
Food Manufacturing 1	336	Transportation Equipment Manufacturing					6	04	02
320 Paper Manufacturing Lemical Manufacturing 1 0 0 0 0 0 0 0 0 0 0 0 0 0 0 0 0 0 0 0	339	Miscellaneous Manufacturing							
335 Chemical Manufacturing 4 point of the different of the differen				1					
Signatur Signatur									
Machinery Manufacturing 1910 1									
Signatur Computer and Electronic Product Manufacturing 1			Logistics & Inventory Control	1371081	togisticians**	101			
Signatur Supportation Equipment Appliance, and Component Manufacturing 1					•				
Transportation Equipment Manufacturing									
Stands S	336								·
332 Fabricated Metal Product Manufacturing 4 management Analysts (ind Logistics Analysts)** 4 management Analysts (ind Logi		Miscellaneous Manufacturing					1		
33 Machinery Manufacturing 1311111 131111 131111 131111 131111 131111 131111 1311111 131111 131111 131111 131111 131111 131111 1311111 131111 131111 131111 131111 131111 131111 1311111 1311111 1311111 1311111 1311111 1311111 1311111 1311111 1311111 1311111 1311111 1311111 13111111 1311111 1311111111									ļ
1914 Computer and Electronic Product Manufacturing 1915 Electrical Equipment, Appliance, and Component Manufacturing 1915 1							1		4
Signatury Sign			Logistics & Inventory Control	1371111	Management Analysts (incl. Logistics Analysts) **	956			<u> </u>
1			and an electrical and electrical				1		J
339 Miscellaneous Manufacturing 1 0 0 0 0 0 0 0 0 0	L								
State Chemical Manufacturing 1971 1972 19	339				<u> </u>		1	01	0 2
332 Pábricated Metal Product Manufacturing 4 principal de la production Process Development 157132 Fabricated Metal Product Manufacturing 1 principal de la production Process Development 157132 Seftware Developers, Applications** 4 principal de la princi		Printing and Related Support Activities				Ī			-
333 Machinery Manufacturing ManufacturingProduction Process Development 15Y1132 Software Developers, Applications** 842 6 0.7 0.5 0.5 2.8 3.5 <									
334 Computer and Electronic Product Manufacturing 335 Electrical Equipment, Appllance, and Component Manufacturing 336 Electrical Equipment, Appllance, and Component Manufacturing 336 Transportation Equipment Manufacturing 337 Machinery Manufacturing 338 Machinery Manufacturing 339 Miscellaneous Manufacturing 330 Machinery Manufacturing 330 Computer and Electronic Product Manufacturing 330 Computer and Electronic Product Manufacturing 330 Transportation Equipment Manufacturing 330 Manufacturing	<u> </u>						J		
1 01 03 136 137 138 139 13			Manufacturing Production Process Development	15Y1132	Software Developers, Applications**	812			+
336 Transportation Equipment Manufacturing 9 11 06 339 Miscellaneous Manufacturing 2 03 04 333 Machinery Manufacturing 2 05 02 334 Computer and Electronic Product Manufacturing 1571133 Software Developers, Systems Software** 46 50 108 56 336 Transportation Equipment Manufacturing 1571133 50 14 3 1									
339 Miscellaneous Manufacturing 2 0.3 0.4 333 Machinery Manufacturing Applied to reproduct Manufacturing 2 0.5 0.2 334 Computer and Electronic Product Manufacturing 1571133 Software Developers, Systems Software** 467 50 10.8 5.6 336 Transportation Equipment Manufacturing 1571133 Software Developers, Systems Software** 14 3 1									
333 Machinery Manufacturing Annufacturing Production Process Development 15Y1133 Software Developers, Systems Software** 2 05 02 336 Transportation Equipment Manufacturing 15Y1133 Software Developers, Systems Software** 467 14 3 1							\perp		-
336 Transportation Equipment Manufacturing Manufacturing Production Process Development 15Y1133 Software Developers, Systems Software** 467 14 3 1	333			l			2	0.5	02
336 Transportation Equipment Manufacturing	334	Computer and Electronic Product Manufacturing	Manufacturing Production Process Davelonment	15Y1133	Software Developers, Systems Software**	467			
339 Miscellaneous Manufacturing 1 02 01				-3,,,,,,		107			
	339	Miscellaneous Manufacturing	I	I	I	l	1 1	92	01

					-	
323	Printing and Related Support Activities					1 02 01
325	Chemical Manufacturing		Į.		i	1 04 01
333	Machinery Manufacturing	Manufacturing Production Process Development	1571199	Computer Occupations, All Other**	312	1 04 01
334	Computer and Electronic Product Manufacturing	Manufacturing Production Process Development	131119	Computer Occupations, All Other	314	3 09 02
335	Transportation Equipment Manufacturing			1		2 05 01
339	Miscellaneous Manufacturing					1 03 01
332	Fabricated Metal Product Manufacturing					1 05 01
333	Machinery Manufacturing	7				4 43 07
334	Computer and Electronic Product Manufacturing	Manufacturing Readuction Research Davidson	1703071			
	<u> </u>	Manufacturing Production Process Development	17Y2071	Electrical Engineers**	94	17 18 3.3
335	Electrical Equipment, Appliance, and Component Manufacturing	4			1	3 35 19
336	Transportation Equipment Manufacturing					5 5 06
333	Machinery Manufacturing					1 14 02
334	Computer and Electronic Product Manufacturing	Manufacturing Production Process Development	1772072	Electronics Engineers, exc Computer**	94	17 185 28
335	Electrical Equipment, Appliance, and Component Manufacturing	Manufactoringrounchontrocesspeveropinent	1712072	Electronics chymeers, exc. compliner	34	1 14 05
336	Transportation Equipment Manufacturing	}		<u> </u>		2 2 02
311	Food Manufacturing					3 15 02
313	Textile Mills					1 03 07
321	WoodProduct Manufacturing	1			1	1 07 04
322	Paper Manufacturing					2 13 09
324	Petroleum and Coal Products Manufacturing	†				1 06 13
325	Chemical Manufacturing	4	1			
		•				<u> </u>
326	Plastics and Rubber Products Manufacturing	-				6 33 13
327	Nonmetallic Mineral Product Manufacturing	- Manufacturing Production Process Development	17Y2112	Industrial Engineers**	184	3 14 08
331	Primary Metal Manufacturing	4	1			3 16 11
332	Fabricated Metal Product Manufacturing	4	1			10 56 09
333	Machinery Manufacturing	4	1			13 69 16
334	Computer and Electronic Product Manufacturing	_	1	<u> </u>		22 12 2 3
335	Electrical Equipment, Appliance, and Component Manufacturing					5 25 18
336	Transportation Equipment Manufacturing	J				32 176 28
337	Furniture and Related Product Manufacturing]	1		ļ	2 12 08
339	Miscellaneous Manufacturing	1				6 35 16
322	Paper Manufacturing		 	· · · · · · · · · · · · · · · · · · ·	 	1 04 03
324	Petroleum and Coal Products Manufacturing					1 03 07
325	Chemical Manufacturing	1				4 17 06
326	Plastics and Rubber Products Manufacturing					4 16 07
327	Nonmetallic Mineral Product Manufacturing				ļ	
		-				1 02 01
331	Primary Metal Manufacturing			l	1	2 07 05
332	Fabricated Metal Product Manufacturing	Manufacturing Production Process Development	17YZ141	Mechanical Engineers**	257	16 62 13
333	Machinery Manufacturing				l	32 123 33
334	Computer and Electronic Product Manufacturing		i			16 53 18
335	Electrical Equipment, Appliance, and Component Manufacturing					5 2 17
336	Transportation Equipment Manufacturing					31 119 22
337	Furniture and Related Product Manufacturing					1 02 01
339	Miscellaneous Manufacturing					4 16 08
322	Paper Manufacturing					1 04 01
324	Petroleum and Coal Products Manufacturing					1 03 04
325	Chemical Manufacturing					4 22 04
326	Plastics and Rubber Products Manufacturing					1 03 01
332	Fabricated Metal Product Manufacturing					3 18 02
333	Machinery Manufacturing	Manufacturing Production Process Development	17Y2199	Engineers, All Other (including Robotics Engineers)**	173	6 32 04
334	Computer and Electronic Product Manufacturing	•		,		8 45 07
335	Electrical Equipment, Appliance, and Component Manufacturing					2 09 04
336	Transportation Equipment Manufacturing					11 61 06
337						
	Furniture and Related Product Manufacturing					1 03 01
339	Miscellaneous Manufacturing		 		ļ	2 11 03
325	Chemical Manufacturing					1 09 02
333	Machinery Manufacturing					3 33 05
334	Computer and Electronic Product Manufacturing	Manufacturing Production Process Development	17Y3023	Electrical & Electronic Engineering Technicians**	89	20 22 34
335	Electrical Equipment, Appliance, and Component Manufacturing					2 28 13
336	Transportation Equipment Manufacturing					2 2 02
324	Petroleum and Coal Products Manufacturing					1 19 12
325	Chemical Manufacturing					1 2 02
326	Plastics and Rubber Products Manufacturing					1 1 01
332	Fabricated Metal Product Manufacturing				i	1 16 01
333	Machinery Manufacturing	Manufacturing Production Process Development	17Y3029	Engineering Techs, exc Drafters, All Other**	56	2 33 02
334	Computer and Electronic Product Manufacturing			· · · · · · · · · · · · · · · · · · ·		2 37 03
335	Electrical Equipment, Appliance, and Component Manufacturing]			1 1 02
336	Transportation Equipment Manufacturing					3 46 02
339	Miscellaneous Manufacturing					1 12 02
324	Petroleum and Coal Products Manufacturing					
325		Manufacturing Production Process Development	1972031	Chemists**		1 1 09
	Chemical Monufacturing	manuaccusing rivuucuon rrocessueveiopment	TEONIET	Grennets.	83	22 27 34
334	Computer and Electronic Product Manufacturing					1 09 01
311	Food Manufacturing				ļ	1 12 01
324	Petroleum and Coal Products Manufacturing	Manufacturing Production Process Development	19Y4031	Chemical Technicians**	69	1 21 14
325	Chemical Manufacturing	<u>-</u>			- [16 231 22
331	Primary Metal Manufacturing					1 08 01
325	Chemical Manufacturing					7 14 08
332	Fabricated Metal Product Manufacturing				ľ	2 04 01
333	Machinery Manufacturing				ļ	8 17 67
334	Computer and Electronic Product Manufacturing	Manufacturing Production Process Development	41Y4011	Sales Reps, Whis/Mfg, Tech/SciProds**	489	19 39 17
	Electrical Equipment, Appliance, and Component Manufacturing					2 05 07
335			i	1	Į.	
335						

336	Transportation Equipment Manufacturing	İ	1	l l		2 04 01
339	Miscellaneous Manufacturing				-	6 12 1
311	Food Manufacturing					16 1 11
312	Beverage and Tobacco Product Manufacturing					10 06 52
313	Textile Mills					2 01 15
314	Textile Product Mills					3 02 3
315	Apparel Manufacturing					2 01 21
321	Wood Product Manufacturing					10 06 24
322	Paper Manufacturing					8 05 23
323	Printing and Related Support Activities					20 12 44
324	Petroleum and Coal Products Manufacturing				ļ	2 01 12
325	Chemical Manufacturing	Manufacturing Production Process Development	41Y4012	Sales Reps/Whilesale/Mfg.Ex Tech/Scntifc**	1,625	11 07 14
326	Plastics and Rubber Products Manufacturing					11 07 2 11 07 29
327	Nonmetallic Mineral Product Manufacturing				-	5 93 14
331	Primary Metal Manufacturing				<u> </u>	33 2 21
332 333	Fabricated Metal Product Manufacturing Machinery Manufacturing					23 14 23
334	Computer and Electronic Product Manufacturing					10 06 09
335	Electrical Equipment, Appliance, and Component Manufacturing					5 03 16
336	Transportation Equipment Manufacturing					11 07 08
337	Furniture and Related Product Manufacturing					8 05 23
339	Miscellaneous Manufacturing					11 07 22
327	Nonmetallic Mineral Product Manufacturing	Logistics & Inventory Control	43Y5032	Dispatchers**	207	5 22 12
311	Food Manufacturing					4 19 04
312	Beverage and Tobacco Product Manufacturing		1			1 03 05
313	Textile Mills				<u> </u>	1 03 1
315	Apparel Manufacturing				<u> </u> _	1 03 13
321	WoodProduct Manufacturing				<u> </u>	1 06 05
322	Paper Manufacturing				-	2 09 08
323	Printing and Related Support Activities	}			<u> </u>	3 15 1 5 26 11
325 326	Chemical Manufacturing Plastics and Rubber Products Manufacturing					3 15 07
327	Nonmetallic Mineral Product Manufacturing	Logistics & Inventory Control	43Y5061	Production, Planning & Expediting Clerks**	201	1 06 04
331	Primary Metal Manufacturing				 	2 11 09
332	Fabricated Metal Product Manufacturing				_	8 4 08
333	Machinery Manufacturing					7 34 1
334	Computer and Electronic Product Manufacturing					7 35 11
335	Electrical Equipment, Appliance, and Component Manufacturing					2 11 1
336	Transportation Equipment Manufacturing					12 58 12
337	Furniture and Related Product Manufacturing					2 08 97
339	Miscellaneous Manufacturing					3 15 09
311	Food Manufacturing		ĺ			18 25 13
312	Beverage and Tobacco Product Manufacturing					1 02 08
313	Textile Mills					2 03 19
314	Textile Product Mills					1 02 17 2 03 28
315	Apparel Manufacturing				. <u> </u>	2 03 28 1 01 25
316 321	Leather and Allied Product Manufacturing		1		-	3 05 09
322	Wood Product Manufacturing Paper Manufacturing		İ		-	6 09 19
323	Printing and Related Support Activities					9 13 21
324	Petroleum and Coal Products Manufacturing					1 01 08
325	Chemical Manufacturing	Logistics & Inventory Control	4375071	Shipping Receiving & Traffic Clerks**	682	13 19 18
326	Plastics and Rubber Products Manufacturing					12 17 2
327	Nonmetallic Mineral Product Manufacturing					3 04 08
331	Primary Metal Manufacturing					5 07 14
332	Fabricated Metal Product Manufacturing		1			27 39 18
333	Machinery Manufacturing					17 25 17
334	Computer and Electronic Product Manufacturing					10 15 11
335	Efectrical Equipment, Appliance, and Component Manufacturing	-	1			5 08 18
336	Transportation Equipment Manufacturing					17 25 12
337	Furniture and Related Product Manufacturing					5 08 16 10 15 21
339	Miscellaneous Manufacturing		+			5 16 05
311 312	Food Manufacturing				ļ	1 03 97
312	8 everage and Tobacco Product Manufacturing Wood Product Manufacturing	1				1 03 93
322	Paper Manufacturing	1			-	2 05 97
324	Petroleum and Coal Products Manufacturing	1			-	1 02 11
325	Chemical Manufacturing	1	1			3 1 06
326	Plastics and Rubber Products Manufacturing	1				2 06 05
327	Nonmetallic Mineral Product Manufacturing	Maintenance, installation & Repair	49Y1011	1stYLine Spvrs/Mgrs, Mechanics/Installers**	330	1 04 05
331	Primary Metal Manufacturing	-				2 07 1
332	Fabricated Metal Product Manufacturing	•				3 09 03
333	Machinery Manufacturing					3 08 04
334	Computer and Electronic Product Manufacturing]	1			1 03 02
335	Electrical Equipment, Appliance, and Component Manufacturing]				1 02 03
336	Transportation Equipment Manufacturing	ļ			-	4 11 04
339	Miscellaneous Manufacturing		<u> </u>			1 03 02
311	Food Manufacturing	1				37 91 24
312	Beverage and Tobacco Product Manufacturing	-	1		 	7 17 35
313	Textile Mills					4 09 38 1 03 13
314	Textile Product Mills	J	1	I	ı ∟	1 03 13

		٦	ł	1	1	
321	Wood Product Manufacturing	4			1	6 15 14
322	Paper Manufacturing			1		14 34 37
323	Printing and Related Support Activities					2 05 05
324	Petroleum and Coal Products Manufacturing	_				5 12 42
325	Chemical Manufacturing					22 53 27
326	Plastics and Rubber Products Manufacturing	Maintenance, Installation & Repair	49Y9041	Industrial Machinery Mechanics **	406	14 34 21
327	Nonmetallic Mineral Product Manufacturing					7 17 16
331	Primary Metal Manufacturing					15 38 4
332	Fabricated Metal Product Manufacturing					18 45 11
333	Machinery Manufacturing					20 5 19
334	Computer and Electronic Product Manufacturing					4 11 05
335	Electrical Equipment, Appliance, and Component Manufacturing				1	2 06 08
336	Transportation Equipment Manufacturing					20 49 13
337	Furniture and Related Product Manufacturing	1				2 06 06
339	Miscellaneous Manufacturing					2 04 03
311	Food Manufacturing					10 111 08
312	Beverage and Tobacco Product Manufacturing	1				1 13 07
313	Textile Mills	1				1 16 17
321	Wood Product Manufacturing	1				2 22 06
322	Paper Manufacturing	7			1	3 3 09
324	Petroleum and Coal Products Manufacturing		ļ			1 08 07
325	Chemical Manufacturing		1			4 42 05
326	Plastics and Rubber Products Manufacturing	1	l			5 6 1
327	NonmetallicMineral Product Manufacturing	Maintenance, installation & Repair	49Y9043	Maintenance Workers, Machinery **	91	2 23 06
331	Primary Metal Manufacturing	1	1		1	4 4 11
332	Fabricated Metal Product Manufacturing	1	1		1	7 77 05
333	Machinery Manufacturing	1	1		1	2 2 02
334	Computer and Electronic Product Manufacturing	1	1		1	1 15 02
335	Electrical Equipment, Appliance, and Component Manufacturing	1	1			2 23 07
336	Transportation Equipment Manufacturing	1		1	1	4 47 03
339	Miscellaneous Manufacturing	1			1	1 1 02
334	Computer and Electronic Product Manufacturing		1		 	1 13 01
339	Miscellaneous Manufacturing	Maintenance, installation & Repair	49Y9062	Medical Equipment Repairers	55	1 21 02
311	Food Manufacturing		1		 	21 23 23
312	Beverage and Tobacco Product Manufacturing	-				2 02 18
313	Textile Mills	1				1 01 24
314	Text/le Product Mills	-				1 01 13
321	Wood Product Manufacturing	-				5 05 17
322	Paper Manufacturing	-	ļ			5 05 22
323	Printing and Related Support Activities					2 02 07
324	Petroleum and Coal Products Manufacturing				1	2 02 07
					1	1 2 01 15
ļ						1 01 15
325	Chemical Manufacturing	Maintenance installation& Renau	4979071	General Maintenance & Renair Workers**	909	11 12 24
325 326	Chemical Manufacturing Plastics and Rubber Products Manufacturing	Maintenance, Installation & Repair	49Y9071	General Maintenance & Repair Workers**	909	11 12 24 8 09 23
325 326 327	Chemical Manufacturing Plastics and Rubber Products Manufacturing Nonmetallic Mineral Product Manufacturing	Maintenance, Installation & Repair	49Y9071	General Maintenance & Repair Workers**	909	11 12 24 8 09 23 5 05 19
325 326 327 331	Chemical Manufacturing Plastics and Rubber Products Manufacturing Nonmetallic Mineral Product Manufacturing Primary Metal Manufacturing	Maintenance, Installation & Repair	4979071	General Maintenance & Repair Workers**	909	11 12 24 8 09 23 5 05 19 10 11 44
325 326 327 331 332	Chemical Manufacturing Plastics and Rubber Products Manufacturing Nonmetallic Mineral Product Manufacturing Primary Metal Manufacturing Fabricated Metal Product Manufacturing	Maintenance, Installation & Repair	49Y9071	General Maintenance & Repair Workers**	909	11 12 24 8 09 23 5 05 19 10 11 44 13 14 14
325 326 327 331 332 333	Chemical Manufacturing Plastics and Rubber Products Manufacturing Nonmetallic Mineral Product Manufacturing Primary Metal Manufacturing Fabricated Metal Product Manufacturing Machinery Manufacturing	Maintenance, Installation & Repair	49Y9071	General Maintenance & Repair Workers**	909	11 12 24 8 09 23 5 05 19 10 11 44 13 14 14 8 09 13
325 326 327 331 332 333 334	Chemical Manufacturing Plastics and Rubber Products Manufacturing Nonmetallic Mineral Product Manufacturing Primary Metal Manufacturing Fabricated Metal Product Manufacturing Machinery Manufacturing Computer and Electronic Product Manufacturing	Maintenance, Installation & Repair	49Y9071	General Maintenance & Repair Workers**	909	11 12 24 8 09 23 5 05 19 10 11 44 13 14 14 8 09 13 4 04 07
325 326 327 331 332 333 334 335	Chemical Manufacturing Plastics and Rubber Products Manufacturing Nonmetallickineral Product Manufacturing Primary Metal Manufacturing Fabricated Matel Product Manufacturing Machinery Manufacturing Computer and Electronic Product Manufacturing Electrical Equipment, Appliance, and Component Manufacturing	Maintenance, Installation & Repair	49Y9071	General Maintenance & Repair Workers**	909	11 12 24 8 09 23 5 05 19 10 11 44 13 14 14 8 09 13 4 04 07 3 03 16
325 326 327 331 332 333 334 335 336	Chemical Manufacturing Plastics and Rubber Products Manufacturing Nonmetallichineral Product Manufacturing Primary Metal Manufacturing Fabricated Metal Product Manufacturing Machinery Manufacturing Computer and Electronic Product Manufacturing Electrical Equipment, Appliance, and Component Manufacturing Transportation Equipment Manufacturing	Maintenance, Installation & Repair	49Y9071	General Maintenance & Repair Workers**	909	11 12 24 8 09 23 5 05 19 10 11 44 13 14 14 8 09 13 4 04 07 3 03 16 11 12 12
325 326 327 331 332 333 334 335 336 337	Chemical Manufacturing Plastics and Rubber Products Manufacturing Nonmetallichinerial Product Manufacturing Primary Metal Manufacturing Fabricated Metal Product Manufacturing Machinery Manufacturing Computer and Electronic Product Manufacturing Electrical Equipment, Appliance, and Component Manufacturing Transportation Equipment Manufacturing Furniture and Related Product Manufacturing	Maintenance, Installation & Repair	49Y9071	General Maintenance & Repair Workers**	909	11 12 24 8 09 23 5 05 19 10 11 44 13 14 14 8 09 13 4 04 07 3 03 16 11 12 12 3 03 11
325 326 327 331 332 333 334 335 336 337 339	Chemical Manufacturing Plastics and Rubber Products Manufacturing Nonmetallic Mineral Product Manufacturing Primary Metal Manufacturing Fabricated Metal Product Manufacturing Machinery Manufacturing Computer and Electronic Product Manufacturing Electrical Equipment, Appliance, and Component Manufacturing Transportation Equipment Manufacturing Furniture and Related Product Manufacturing Miscellaneous Manufacturing	Maintenance, Installation & Repair	49Y9071	General Maintenance & Repair Workers**	909	11 12 24 8 09 23 5 05 19 10 11 44 13 14 14 8 09 13 4 04 07 3 03 16 11 12 12 3 03 11 4 04 12
325 326 327 331 332 333 334 335 336 337 339 311	Chemical Manufacturing Plastics and Rubber Products Manufacturing Nonmetallic Mineral Product Manufacturing Primary Metal Manufacturing Fabricated Metal Product Manufacturing Machinery Manufacturing Computer and Electronic Product Manufacturing Electricat Equipment, Appliance, and Component Manufacturing Transportation Equipment Manufacturing Furniture and Related Product Manufacturing Miscellaneous Manufacturing Food Manufacturing	Maintenance, Installation & Repair	49Y9071	General Maintenance & Repair Workers**	909	11 12 24 8 09 23 5 05 19 10 11 44 13 14 14 8 09 13 4 04 07 3 03 16 11 12 12 3 03 11 4 04 12 23 78 32
325 326 327 331 332 333 334 335 336 337 339 311 312	Chemical Manufacturing Plastics and Rubber Products Manufacturing Nonmetallic Mineral Product Manufacturing Primary Metal Manufacturing Fabricated Metal Product Manufacturing Machinery Manufacturing Computer and Electronic Product Manufacturing Electrical Equipment, Appliance, and Component Manufacturing Transportation Equipment Manufacturing Furniture and Related Product Manufacturing Miscellaneous Manufacturing Food Manufacturing Beverage and Tobacco Product Manufacturing	Maintenance, Installation & Repair	4999071	General Maintenance & Repair Workers**	909	11 12 24 8 09 23 5 05 19 10 11 44 13 14 14 8 09 13 4 04 07 3 03 16 11 12 12 3 03 11 4 04 12 23 78 32 3 09 28
325 326 327 331 332 333 334 335 336 337 339 311 312 313	Chemical Manufacturing Plastics and Rubber Products Manufacturing Nonmetallickineral Product Manufacturing Primary Metal Manufacturing Primary Metal Manufacturing Machinery Manufacturing Computer and Electronic Product Manufacturing Electrical Equipment, Appliance, and Component Manufacturing Transportation Equipment Manufacturing Furniture and Related Product Manufacturing Miscellaneous Manufacturing Food Manufacturing Beverage and Tobacco Product Manufacturing Textile Mills	Maintenance, Installation & Repair	4999071	General Maintenance & Repair Workers**	909	11 12 24 8 09 23 5 05 19 10 11 44 13 14 14 8 09 13 4 04 07 3 03 16 11 12 12 3 03 11 4 04 12 23 78 32 3 09 28 2 07 44
325 326 327 331 332 333 334 335 336 337 339 311 312 313	Chemical Manufacturing Plastics and Rubber Products Manufacturing Nonmetallichineral Product Manufacturing Primary Metal Manufacturing Fabricated Matel Product Manufacturing Machinery Manufacturing Computer and Electronic Product Manufacturing Electrical Equipment, Appliance, and Component Manufacturing Transportation Equipment Manufacturing Furniture and Related Product Manufacturing Miscellaneous Manufacturing Food Manufacturing Beverage and Tobacco Product Manufacturing Textile Millis Textile Product Mills	Maintenance, Installation & Repair	49Y9071	General Maintenance & Repair Workers**	909	11 12 24 8 09 23 5 05 19 10 11 44 13 14 14 8 09 13 4 04 07 3 03 16 11 12 12 3 03 11 4 04 12 23 78 32 3 09 28 2 07 44 2 07 43
325 326 327 331 332 333 334 335 336 337 339 311 312 313 314 315	Chemical Manufacturing Plastics and Rubber Products Manufacturing Nonmetallickineral Product Manufacturing Primary Metal Manufacturing Fabricated Metal Product Manufacturing Machinery Manufacturing Computer and Electronic Product Manufacturing Electrical Equipment, Appliance, and Component Manufacturing Transportation Equipment Manufacturing Furniture and Related Product Manufacturing Miscellaneous Manufacturing Food Manufacturing Beverage and Tobacco Product Manufacturing Textile Product Mills Textile Product Mills Apparel Manufacturing	Maintenance, Installation & Repair	49Y9071	General Maintenance & Repair Workers**	909	11 12 24 8 09 23 5 05 19 10 11 44 13 14 14 8 09 13 4 04 07 3 03 16 11 12 12 3 03 11 4 04 12 23 78 32 3 09 28 2 07 44 2 97 43 1 03 3
325 326 327 331 332 333 334 335 336 337 339 331 311 312 313 314	Chemical Manufacturing Plastics and Rubber Products Manufacturing Nonmetallickineral Product Manufacturing Primary Metal Manufacturing Fabricated Metal Product Manufacturing Machinery Manufacturing Computer and Electronic Product Manufacturing Electrical Equipment, Appliance, and Component Manufacturing Transportation Equipment Manufacturing Furniture and Related Product Manufacturing Miscellaneous Manufacturing Food Manufacturing Beverage and Tobacco Product Manufacturing Textile Mills Textile Product Mills Apparel Manufacturing Wood Product Manufacturing	Maintenance, Installation & Repair	49Y9071	General Maintenance & Repair Workers**	909	11 12 24 8 09 23 5 05 19 10 11 44 13 14 14 8 09 13 4 04 07 3 03 16 11 12 12 3 03 11 4 04 12 23 78 32 3 09 28 2 07 44 2 07 43 1 03 3 7 25 37
325 326 327 331 332 333 334 335 336 337 339 311 312 313 314 315 321	Chemical Manufacturing Plastics and Rubber Products Manufacturing Nonmetallic Mineral Product Manufacturing Primary Metal Manufacturing Fabricated Metal Product Manufacturing Machinery Manufacturing Computer and Electronic Product Manufacturing Electrical Equipment, Appliance, and Component Manufacturing Transportation Equipment Manufacturing Furniture and Related Product Manufacturing Miscellaneous Manufacturing Food Manufacturing Beverage and Tobacco Product Manufacturing Textile Milis Textile Product Mills Apparel Manufacturing Wood Product Manufacturing	Maintenance, Installation & Repair	49Y9071	General Maintenance & Repair Workers**	909	11 12 24 8 09 23 5 05 19 10 11 44 13 14 14 8 09 13 4 04 07 3 03 16 11 12 12 3 03 11 4 04 12 23 78 32 3 09 28 2 07 44 2 07 43 1 03 3 7 25 37 6 22 38
325 326 327 331 332 333 334 335 336 337 339 311 312 313 314 315 321 321 322	Chemical Manufacturing Plastics and Rubber Products Manufacturing Nonmetallickineral Product Manufacturing Primary Metal Manufacturing Adahnery Manufacturing Machinery Manufacturing Computer and Electronic Product Manufacturing Electrical Equipment, Appliance, and Component Manufacturing Transportation Equipment Manufacturing Furniture and Related Product Manufacturing Miscellaneous Manufacturing Food Manufacturing Beverage and Tobacco Product Manufacturing Textile Mills Textile Product Mills Apparel Manufacturing Wood Product Manufacturing Paper Manufacturing Paper Manufacturing Paper Manufacturing Printing and Related Support Activities	Maintenance, Installation & Repair	49Y9071	General Maintenance & Repair Workers**	909	11 12 24 8 09 23 5 05 19 10 11 44 13 14 14 8 09 13 4 04 07 3 03 16 11 12 12 3 03 11 4 04 12 23 78 32 3 09 28 2 07 44 2 07 43 1 03 3 7 25 37 6 22 38 8 29 39
325 326 327 331 332 333 334 335 336 337 339 311 312 313 314 315 321 322 323 324	Chemical Manufacturing Plastics and Rubber Products Manufacturing Nonmetallichineral Product Manufacturing Primary Metal Manufacturing Adahnery Manufacturing Machinery Manufacturing Computer and Electronic Product Manufacturing Electrical Equipment, Appliance, and Component Manufacturing Furniture and Related Product Manufacturing Miscellaneous Manufacturing Food Manufacturing Beverage and Tobacco Product Manufacturing Textile Mills Textile Product Mills Apparel Manufacturing WoodProduct Manufacturing WoodProduct Manufacturing Pronting and Related Support Activities Petroleum and Coal Products Manufacturing	Maintenance, Installation & Repair	49Y9071	General Maintenance & Repair Workers**	909	11 12 24 8 09 23 5 05 19 10 11 44 13 14 14 8 09 13 4 04 07 3 03 16 11 12 12 3 03 11 4 04 12 23 78 32 3 09 28 2 07 44 2 07 43 1 03 3 7 25 37 6 22 38 8 29 39 3 09 51
325 326 327 331 332 333 334 335 336 337 339 311 312 313 314 315 321 322 323 324 325	Chemical Manufacturing Plastics and Rubber Products Manufacturing Nonmetallichineral Product Manufacturing Primary Metal Manufacturing Fabricated Matal Product Manufacturing Machinery Manufacturing Computer and Electronic Product Manufacturing Electrical Equipment, Appliance, and Component Manufacturing Furniture and Related Product Manufacturing Miscellaneous Manufacturing Food Manufacturing Beverage and Tobacco Product Manufacturing Textile Millis Textile Product Mills Apparel Manufacturing Wood Product Manufacturing Wood Product Manufacturing Paper Manufacturing Paper Manufacturing Printing and Related Support Activities Petroleum and Coal Products Manufacturing Chemical Manufacturing	Maintenance, Installation & Repair		General Maintenance & Repair Workers** 1stYLine Spyrs/Mgrs, Prod & Operating Workers**	909	11 12 24 8 09 23 5 05 19 10 11 44 13 14 14 8 09 13 4 04 07 3 03 16 11 12 12 3 03 11 4 04 12 23 78 32 3 09 28 2 07 44 2 07 43 1 03 3 7 25 37 6 22 38 8 29 39 3 09 51
325 326 327 331 332 333 334 335 336 337 339 311 312 313 314 315 321 322 323 324 325 326	Chemical Manufacturing Plastics and Rubber Products Manufacturing Primary Metal Manufacturing Fabricated Metal Product Manufacturing Fabricated Metal Product Manufacturing Achinery Manufacturing Computer and Electronic Product Manufacturing Electrical Equipment, Appliance, and Component Manufacturing Flurillure and Related Product Manufacturing Furniture and Related Product Manufacturing Miscellaneous Manufacturing Food Manufacturing Beverage and Tobacco Product Manufacturing Textile Mills Textile Product Mills Apparel Manufacturing Wood Product Manufacturing Paper Manufacturing Printing and Related Support Activities Petroleum and Coal Products Manufacturing Chemical Manufacturing Plastics and Rubber Products Manufacturing					11 12 24 8 09 23 5 05 19 10 11 44 13 14 14 8 09 13 4 04 07 3 03 16 11 12 12 3 03 1 4 04 12 23 78 32 3 09 28 2 07 43 1 03 3 7 25 37 6 22 38 8 29 39 3 09 51 14 49 39 13 45 44
325 326 327 331 332 333 334 335 336 337 339 311 312 313 314 315 321 322 323 324 325 326 327	Chemical Manufacturing Plastics and Rubber Products Manufacturing Primary Metal Manufacturing Fabricated Metal Product Manufacturing Fabricated Metal Product Manufacturing Achinery Manufacturing Computer and Electronic Product Manufacturing Electrical Equipment, Appliance, and Component Manufacturing Fluring Manufacturing Furniture and Related Product Manufacturing Miscellaneous Manufacturing Food Manufacturing Beverage and Tobacco Product Manufacturing Textile Product Mills Textile Product Mills Apparel Manufacturing Paper Manufacturing Paper Manufacturing Printing and Related Support Activities Petroleum and Coal Products Manufacturing Chemical Manufacturing Plastics and Rubber Products Manufacturing Plastics and Rubber Products Manufacturing					11 12 24 8 09 23 5 05 19 10 11 44 13 14 14 8 09 13 4 04 07 3 03 16 11 12 12 3 03 11 4 04 12 23 78 32 3 09 28 2 07 44 2 07 43 1 03 3 7 25 37 6 22 38 8 29 39 3 09 51 14 49 39 13 45 44 7 23 33
325 326 327 331 332 333 334 335 336 337 339 311 312 313 314 315 321 322 323 324 325 326 327 337	Chemical Manufacturing Plastics and Rubber Products Manufacturing Primary Metal Manufacturing Fabricated Metal Product Manufacturing Fabricated Metal Product Manufacturing Fabricated Metal Product Manufacturing Computer and Electronic Product Manufacturing Electrical Equipment, Appliance, and Component Manufacturing Furniture and Related Product Manufacturing Furniture and Related Product Manufacturing Miscellaneous Manufacturing Food Manufacturing Beverage and Tobacco Product Manufacturing Textile Product Mills Textile Product Mills Apparel Manufacturing Wood Product Manufacturing Paper Manufacturing Printing and Related Support Activities Petroleum and Coal Products Manufacturing Plastics and Rubber Products Manufacturing Plastics and Rubber Products Manufacturing Plastics and Rubber Products Manufacturing Primary Metal Manufacturing					11 12 24 8 09 23 5 05 19 10 11 44 13 14 14 8 09 13 4 04 07 3 03 16 11 12 12 3 03 11 4 04 12 23 78 32 3 09 28 2 07 44 2 07 43 1 03 3 7 25 37 6 22 38 8 29 39 3 09 51 14 49 39 13 45 44 7 23 33 8 28 45
325 326 327 331 332 333 334 335 336 337 311 312 313 314 315 321 321 322 323 324 325 326 327 331 332	Chemical Manufacturing Plastics and Rubber Products Manufacturing Nonmetallickineral Product Manufacturing Primary Metal Manufacturing Adahnery Manufacturing Machinery Manufacturing Computer and Electronic Product Manufacturing Electrical Equipment, Appliance, and Component Manufacturing Furniture and Related Product Manufacturing Miscellaneous Manufacturing Food Manufacturing Beverage and Tobacco Product Manufacturing Electrical Equipment, Appliance, and Component Manufacturing Miscellaneous Manufacturing For Manufacturing Beverage and Tobacco Product Manufacturing Electrical Manufacturing Beverage and Tobacco Product Manufacturing Evertile Mills Textle Product Mills Apparel Manufacturing Paper Manufacturing Printing and Related Support Activities Petroleum and Coal Products Manufacturing Chemical Manufacturing Plastics and Rubber Products Manufacturing Primary Metal Manufacturing Primary Metal Manufacturing Primary Metal Manufacturing Primary Metal Manufacturing					11 12 24 8 09 23 5 05 19 10 11 44 13 14 14 8 09 13 4 04 07 3 03 16 11 12 12 3 03 11 4 04 12 23 78 32 3 09 28 2 07 44 2 07 43 1 03 3 7 25 37 6 22 38 8 29 39 3 09 51 14 49 39 13 45 44 7 23 33 8 28 45 32 111 43
325 326 327 331 332 333 334 335 336 337 339 311 312 313 314 315 321 322 323 324 325 326 327 339 339 331 331 331 331 331 331	Chemical Manufacturing Plastics and Rubber Products Manufacturing Primary Metal Manufacturing Primary Metal Manufacturing Machinery Manufacturing Machinery Manufacturing Computer and Electronic Product Manufacturing Electrical Equipment, Appliance, and Component Manufacturing Furniture and Related Product Manufacturing Miscellaneous Manufacturing Furniture and Related Product Manufacturing Miscellaneous Manufacturing Everage and Tobacco Product Manufacturing Textile Mills Textile Product Mills Apparel Manufacturing Wood Product Manufacturing Printing and Related Support Activities Petroleum and Coal Products Manufacturing Chemical Manufacturing Plastics and Rubber Products Manufacturing Primary Metal Manufacturing Primary Metal Manufacturing Primary Metal Manufacturing Primary Metal Manufacturing Fabricated Metal Product Manufacturing Machinery Manufacturing					11 12 24 8 09 23 5 05 19 10 11 44 13 14 14 8 09 13 4 04 07 3 03 16 11 12 12 3 03 11 4 04 12 23 78 32 3 09 28 2 07 44 2 07 43 1 03 3 7 25 37 6 22 38 8 29 39 3 09 51 14 49 39 13 45 44 7 23 33 8 28 45 32 111 43 17 57 33
325 326 327 331 332 333 334 335 336 337 339 311 312 313 314 315 321 322 323 324 325 326 327 339 334	Chemical Manufacturing Plastics and Rubber Products Manufacturing Primary Metal Manufacturing Primary Metal Manufacturing Primary Metal Manufacturing Machinery Manufacturing Computer and Electronic Product Manufacturing Electrical Equipment, Appliance, and Component Manufacturing Flastics and Related Product Manufacturing Furniture and Related Product Manufacturing Miscellaneous Manufacturing Food Manufacturing Beverage and Tobacco Product Manufacturing Textile Millis Textile Product Millis Apparel Manufacturing WoodProduct Manufacturing Printing and Related Support Activities Petroleum and Coal Products Manufacturing Pratitics and Rubber Products Manufacturing Nonmetallic Mineral Products Manufacturing Plastics and Rubber Products Manufacturing Primary Metal Manufacturing Primary Metal Manufacturing Fabricated Metal Product Manufacturing Machinery Manufacturing Machinery Manufacturing Computer and Electronic Product Manufacturing					11 12 24 8 09 23 5 05 19 10 11 44 13 14 14 8 09 13 4 04 07 3 03 16 11 12 12 3 03 1 4 04 12 23 78 32 3 09 28 2 07 44 2 07 44 2 07 43 1 03 3 7 25 37 6 22 38 8 29 39 3 09 51 14 49 39 13 45 44 7 23 33 8 28 45 32 111 43
325 326 327 331 332 333 334 335 336 337 339 311 312 313 314 315 321 322 323 324 325 326 327 331 332 333 334 335 337 339 331 331 331 331 331 331 331	Chemical Manufacturing Plastics and Rubber Products Manufacturing Primary Metal Manufacturing Primary Metal Manufacturing Primary Metal Manufacturing Fabricated Metal Product Manufacturing Machinery Manufacturing Computer and Electronic Product Manufacturing Electrical Equipment, Appliance, and Component Manufacturing Furniture and Related Product Manufacturing Furniture and Related Product Manufacturing Miscellaneous Manufacturing Food Manufacturing Beverage and Tobacco Product Manufacturing Textile Millis Textile Product Mills Apparel Manufacturing Wood Product Manufacturing Paper Manufacturing Paper Manufacturing Paper Manufacturing Paper Manufacturing Proting and Related Support Activities Petroleum and Coal Products Manufacturing Chemical Manufacturing Plastics and Rubber Products Manufacturing Nonmetallic Mineral Product Manufacturing Monmetallic Mineral Product Manufacturing Machinery Manufacturing Machinery Manufacturing Computer and Electronic Product Manufacturing Electrical Equipment, Appliance, and Component Manufacturing					11 12 24 8 09 23 5 05 19 10 11 44 13 14 14 8 09 13 4 04 07 3 03 16 11 12 12 3 03 11 4 04 12 23 78 32 3 09 28 2 07 44 2 07 43 1 03 3 7 25 37 6 22 38 8 29 39 3 09 51 14 49 39 13 45 44 7 23 33 8 28 45 32 111 43 17 57 33 <tr< td=""></tr<>
325 326 327 331 332 333 334 335 336 337 339 311 312 313 314 315 321 322 323 324 325 326 327 331 332 333 334 335 336 337 339 311 312 313 314 315 321 321 322 323 324 325 326 327 327 328 328 329 329 320 320 320 320 320 320 320 320	Chemical Manufacturing Plastics and Rubber Products Manufacturing Primary Metal Manufacturing Fabricated Metal Product Manufacturing Fabricated Metal Product Manufacturing Computer and Electronic Product Manufacturing Electrical Equipment, Appliance, and Component Manufacturing Furniture and Related Product Manufacturing Furniture and Related Product Manufacturing Miscellaneous Manufacturing Food Manufacturing Beverage and Tobacco Product Manufacturing Textile Mills Textile Product Mills Apparel Manufacturing Paper Manufacturing Paper Manufacturing Printing and Related Support Activities Petroleum and Coal Products Manufacturing Chemical Manufacturing Plastics and Rubber Products Manufacturing Plastics and Rubber Products Manufacturing Primmy Metal Manufacturing Primmy Metal Manufacturing Primmy Metal Manufacturing Fabricated Metal Product Manufacturing Computer and Electronic Product Manufacturing Computer and Electronic Product Manufacturing Electrical Equipment, Appliance, and Component Manufacturing Transportation Equipment Manufacturing					11 12 24 8 09 23 5 05 19 10 11 44 13 14 14 8 09 13 4 04 07 3 03 16 11 12 12 3 03 11 4 04 12 23 78 32 3 09 28 2 07 43 1 03 3 7 25 37 6 22 38 8 29 39 3 09 51 14 49 39 13 45 44 7 23 33 8 28 45 32 111 43 17 57 33 9 31 19 <tr< td=""></tr<>
325 326 327 331 332 333 333 334 335 336 337 339 311 312 313 314 315 321 322 323 324 325 326 327 331 332 333 334 335 336 337 339 311 312 313 314 315 321 321 322 323 324 325 326 327 327 328 329 329 320 320 320 320 320 320 320 320	Chemical Manufacturing Plastics and Rubber Products Manufacturing Primary Metal Manufacturing Fabricated Metal Product Manufacturing Fabricated Metal Product Manufacturing Achinery Manufacturing Computer and Electronic Product Manufacturing Electrical Equipment, Appliance, and Component Manufacturing Furniture and Related Product Manufacturing Miscellaneous Manufacturing Food Manufacturing Beverage and Tobacco Product Manufacturing Textile Product Mills Textile Product Mills Apparel Manufacturing Paper Manufacturing Printing and Related Support Activities Petroleum and Coal Products Manufacturing Chemical Manufacturing Plastics and Rubber Products Manufacturing Plastics and Rubber Products Manufacturing Plastics and Rubber Product Manufacturing Plastics and Rubber Product Manufacturing Plastics and Rubber Product Manufacturing Pommetallic Mineral Product Manufacturing Pommetallic Mineral Product Manufacturing Computer and Electronic Product Manufacturing Computer and Electronic Product Manufacturing Electrical Equipment, Appliance, and Component Manufacturing Transportation Equipment Manufacturing Furniture and Related Product Manufacturing					11 12 24 8 09 23 5 05 19 10 11 44 13 14 14 8 09 13 4 04 07 3 03 16 11 12 12 3 03 11 4 04 12 23 78 32 3 09 28 2 07 43 1 03 3 7 25 37 6 22 38 8 29 39 3 09 51 14 49 39 13 45 44 7 23 33 8 28 45 32 111 43 17 57 33 9 31 19 <tr< td=""></tr<>
325 326 327 331 332 333 334 335 336 337 331 312 313 314 315 321 322 323 324 325 326 327 331 332 333 334 335 337 339 339 339 339 331 331 331 331	Chemical Manufacturing Plastics and Rubber Products Manufacturing Primary Metal Manufacturing Primary Metal Manufacturing Machinery Manufacturing Machinery Manufacturing Computer and Electronic Product Manufacturing Electrical Equipment, Appliance, and Component Manufacturing Furniture and Related Product Manufacturing Furniture and Related Product Manufacturing Miscellaneous Manufacturing Food Manufacturing Beverage and Tobacco Product Manufacturing Electrical Equipment Manufacturing Furniture and Related Product Manufacturing Food Manufacturing Beverage and Tobacco Product Manufacturing Evertie Mills Textle Product Mills Apparel Manufacturing Paper Manufacturing Paper Manufacturing Printing and Related Support Activities Petroleum and Coal Products Manufacturing Chemical Manufacturing Plastics and Rubber Products Manufacturing Primary Metal Manufacturing Primary Metal Manufacturing Primary Metal Manufacturing Machinery Manufacturing Computer and Electronic Product Manufacturing Transportation Equipment Manufacturing Furniture and Related Product Manufacturing Miscellaneous Manufacturing					11 12 24 8 09 23 5 05 19 10 11 44 13 14 14 8 09 13 4 04 07 3 03 16 11 12 12 3 03 11 4 04 12 23 78 32 3 09 28 2 07 44 2 07 43 1 03 3 7 25 37 6 22 38 8 29 39 3 09 51 14 49 39 13 45 44 7 23 33 8 28 45 32 111 43 17 57 33 <tr< td=""></tr<>
325 326 327 331 332 333 334 335 336 337 339 311 312 313 314 315 321 322 323 324 325 326 327 329 321 322 323 324 325 326 327 327 328 329 329 320 321 321 322 323 324 325 326 327 327 328 329 329 320 320 320 320 320 320 320 320	Chemical Manufacturing Plastics and Rubber Products Manufacturing Primary Metal Manufacturing Primary Metal Manufacturing Machinery Manufacturing Machinery Manufacturing Computer and Electronic Product Manufacturing Electrical Equipment, Appliance, and Component Manufacturing Furniture and Related Product Manufacturing Furniture and Related Product Manufacturing Miscellaneous Manufacturing Food Manufacturing Beverage and Tobacco Product Manufacturing Textile Mills Textile Product Mills Apparel Manufacturing Paper Manufacturing Printing and Related Support Activities Petroleum and Coal Products Manufacturing Printing and Related Support Activities Petroleum and Coal Products Manufacturing Plastics and Rubber Product Manufacturing Primary Metal Manufacturing Primary Metal Manufacturing Primary Metal Manufacturing Pabricated Metal Product Manufacturing Machinery Manufacturing Electrical Equipment, Appliance, and Component Manufacturing Furniture and Related Product Manufacturing Miscelianeous Manufacturing Miscelianeous Manufacturing					11 12 24 8 09 23 5 05 19 10 11 44 13 14 14 8 09 13 4 04 07 3 03 16 11 12 12 3 03 11 4 04 12 23 78 32 3 09 28 2 07 44 2 07 43 1 03 3 7 25 37 6 22 38 8 29 39 3 09 51 14 49 39 13 45 44 7 23 33 8 28 45 32 111 43 17 57 33 <tr< td=""></tr<>
325 326 327 331 332 333 334 335 336 337 339 311 312 313 314 315 321 322 323 324 325 326 327 339 331 332 333 334 335 337 339 331 331 331 331 331 331 331	Chemical Manufacturing Plastics and Rubber Products Manufacturing Primary Metal Manufacturing Primary Metal Manufacturing Primary Metal Manufacturing Machinery Manufacturing Computer and Electronic Product Manufacturing Electrical Equipment, Appliance, and Component Manufacturing Furniture and Related Product Manufacturing Miscellaneous Manufacturing Furniture and Related Product Manufacturing Miscellaneous Manufacturing Furniture and Related Product Manufacturing Furniture and Tobacco Product Manufacturing Furniture and Tobacco Product Manufacturing Textile Millis Textile Product Millis Apparel Manufacturing WoodProduct Manufacturing Printing and Related Support Activities Petroleum and Coal Products Manufacturing Plastics and Rubber Products Manufacturing Primary Metal Manufacturing Primary Metal Manufacturing Fabricated Metal Product Manufacturing Machinery Manufacturing Transportation Equipment Manufacturing Firenture and Related Product Manufacturing Miscellaneous Manufacturing Fabricated Metal Product Manufacturing Machinery Manufacturing Fabricated Metal Product Manufacturing Machinery Manufacturing					11 12 24 8 09 23 5 05 19 10 11 44 13 14 14 8 09 13 4 04 07 3 03 16 11 12 12 3 03 11 4 04 12 23 78 32 3 09 28 2 07 44 2 07 43 1 03 3 7 25 37 6 22 38 8 29 39 3 09 51 14 49 39 13 45 44 7 23 33 8 28 45 32 111 43 17 57 33 <tr< td=""></tr<>
325 326 327 331 332 333 334 335 336 337 339 311 312 313 314 315 321 322 323 324 325 326 327 331 332 333 334 335 336 337 339 331 314 315 321 321 322 323 324 325 326 327 331 331 331 331 331 331 331 33	Chemical Manufacturing Plastics and Rubber Products Manufacturing Primary Metal Manufacturing Primary Metal Manufacturing Fabricated Metal Product Manufacturing Achinery Manufacturing Computer and Electronic Product Manufacturing Electrical Equipment, Appliance, and Component Manufacturing Furniture and Related Product Manufacturing Furniture and Related Product Manufacturing Miscellaneous Manufacturing Food Manufacturing Beverage and Tobacco Product Manufacturing Textile Millis Textile Product Mills Apparel Manufacturing Wood Product Manufacturing Paper Manufacturing Proting and Related Support Activities Petroleum and Coal Products Manufacturing Chemical Manufacturing Plastics and Rubber Products Manufacturing Nonmetallic Mineral Product Manufacturing Machinery Manufacturing Electrical Equipment, Appliance, and Component Manufacturing Transportation Equipment Manufacturing Furniture and Related Product Manufacturing Furniture and Related Product Manufacturing Furniture and Related Manufacturing Furniture and Related Product Manufacturing Furniture and Related Product Manufacturing Furniture and Related Product Manufacturing Furniture and Related Product Manufacturing Furniture and Related Product Manufacturing Machinery Manufacturing Machinery Manufacturing Machinery Manufacturing Product Manufacturing Machinery Manufacturing Computer and Electronic Product Manufacturing Computer and Electronic Product Manufacturing Machinery Manufacturing Computer and Electronic Product Manufacturing Computer and Electronic Product Manufacturing			1stYLineSpvrs/Mgrs, Prod &Operating Workers**		11 12 24 8 09 23 5 05 19 10 11 44 13 14 14 8 09 13 4 04 07 3 03 16 11 12 12 3 03 11 4 04 12 23 78 32 3 09 28 2 07 44 2 07 43 1 03 3 7 25 37 6 22 38 8 29 39 3 09 51 14 49 39 13 45 44 7 23 33 8 28 45 32 111 43 17 57 33 <tr< td=""></tr<>
325 326 327 331 332 333 334 335 336 337 339 311 312 313 314 315 321 322 323 324 325 326 327 331 332 333 334 335 336 337 339 331 331 331 331 331 331 331	Chemical Manufacturing Plastics and Rubber Products Manufacturing Primary Metal Manufacturing Primary Metal Manufacturing Fabricated Metal Product Manufacturing Fabricated Metal Product Manufacturing Computer and Electronic Product Manufacturing Electrical Equipment, Appliance, and Component Manufacturing Furniture and Related Product Manufacturing Furniture and Related Product Manufacturing Miscellaneous Manufacturing Food Manufacturing Beverage and Tobacco Product Manufacturing Textile Millis Textile Product Mills Apparel Manufacturing Wood Product Manufacturing Paper Manufacturing Paper Manufacturing Printing and Related Support Activities Petroleum and Coal Products Manufacturing Chemical Manufacturing Plastics and Rubber Products Manufacturing Nonmetallic Mineral Product Manufacturing Primary Metal Manufacturing Machinery Manufacturing Edectrical Equipment, Appliance, and Component Manufacturing Transportation Equipment Manufacturing Miscellaneous Manufacturing Miscellaneous Manufacturing Miscellaneous Manufacturing Machinery Manufacturing Edectrical Equipment, Appliance, and Component Manufacturing Miscellaneous Manufacturing Machinery Manufacturing Edectrical Equipment, Appliance, and Component Manufacturing Machinery Manufacturing Edectrical Equipment, Appliance, and Component Manufacturing Edectrical Equipment, Appliance, and Component Manufacturing Electrical Equipment, Appliance, and Component Manufacturing Electrical Equipment, Appliance, and Component Manufacturing	Production	5171011	1stYLineSpvrs/Mgrs, Prod &Operating Workers**	292	11 12 24 8 09 23 5 05 19 10 11 44 13 14 14 8 09 13 4 04 07 3 03 16 11 12 12 3 03 11 4 04 12 23 78 32 3 09 28 2 07 44 2 07 43 1 03 3 7 25 37 6 22 38 8 29 39 3 09 51 14 49 39 13 45 44 7 23 33 8 28 45 32 111 43 17 57 33 <tr< td=""></tr<>
325 326 327 331 332 333 334 335 336 337 339 311 312 313 314 315 321 322 323 324 325 326 327 331 332 333 334 335 336 337 339 331 340 350 360 37 38 39 31 31 31 31 31 31 31 31 31 31	Chemical Manufacturing Plastics and Rubber Products Manufacturing Primary Metal Manufacturing Primary Metal Manufacturing Fabricated Metal Product Manufacturing Achinery Manufacturing Computer and Electronic Product Manufacturing Electrical Equipment, Appliance, and Component Manufacturing Furniture and Related Product Manufacturing Furniture and Related Product Manufacturing Miscellaneous Manufacturing Food Manufacturing Beverage and Tobacco Product Manufacturing Textile Mills Textile Product Mills Apparel Manufacturing Paper Manufacturing Paper Manufacturing Printing and Related Support Activities Petroleum and Coal Products Manufacturing Chemical Manufacturing Plastics and Rubber Products Manufacturing Primary Metal Manufacturing Primary Metal Manufacturing Primary Metal Manufacturing Computer and Electronic Product Manufacturing Transportation Equipment Manufacturing Miscellaneous Manufacturing Miscellaneous Manufacturing Miscellaneous Manufacturing Miscellaneous Manufacturing Computer and Electronic Product Manufacturing Miscellaneous Manufacturing Miscellaneous Manufacturing Miscellaneous Manufacturing Electrical Equipment, Appliance, and Component Manufacturing Miscellaneous Manufacturing Miscellaneous Manufacturing Miscellaneous Manufacturing Electrical Equipment, Appliance, and Component Manufacturing Electrical Equipment, Appliance, and Component Manufacturing Electrical Equipment, Appliance, and Component Manufacturing Electrical Equipment, Appliance, and Component Manufacturing Electrical Equipment, Appliance, and Component Manufacturing Electrical Equipment, Appliance, and Component Manufacturing Electrical Equipment, Appliance, and Component Manufacturing Electrical Equipment, Appliance, and Component Manufacturing Electrical Equipment, Appliance, and Component Manufacturing Electrical Equipment, Appliance, and Component Manufacturing Electrical Equipment, Appliance, and Component Manufacturing Electrical Equipment, Appliance, and Component Manufacturing Electrical Equipment, Appliance, and Compon	Production	5171011	1stYLineSpvrs/Mgrs, Prod &Operating Workers**	292	11 12 24 8 09 23 5 05 19 10 11 44 13 14 14 8 09 13 4 04 07 3 03 16 11 12 12 3 03 11 4 04 12 23 78 32 3 09 28 2 07 43 1 03 3 7 25 37 6 22 38 8 29 39 3 09 51 14 49 39 13 45 44 7 23 33 8 28 45 32 111 43 17 57 33 9 31 19 <tr< td=""></tr<>
325 326 327 331 332 333 334 335 336 337 331 312 313 314 315 321 322 323 324 325 326 327 331 332 333 334 335 337 339 331 332 333 334 335 337 339 331 331 331 331 332 333 334 335 336 337 337 338 339 331 331 331 331 332 333 334 335 336 337 337 338 339 331 331 331 332 333 334 335 336 337 337 338 339 339 339 331 331 332 333 334 335 336 337 337 338 338 338 339 339 331 331 332 333 334 335 337 338 338 339 339 339 339 339 339	Chemical Manufacturing Plastics and Rubber Products Manufacturing Primary Metal Manufacturing Primary Metal Manufacturing Machinery Manufacturing Machinery Manufacturing Computer and Electronic Product Manufacturing Electrical Equipment, Appliance, and Component Manufacturing Furniture and Related Product Manufacturing Furniture and Related Product Manufacturing Miscellaneous Manufacturing Food Manufacturing Food Manufacturing Beverage and Tobacco Product Manufacturing Textile Product Mills Apparel Manufacturing Paper Manufacturing Paper Manufacturing Printing and Related Support Activities Petroleum and Coal Products Manufacturing Printing and Related Support Activities Petroleum and Coal Products Manufacturing Primary Metal Manufacturing Primary Metal Manufacturing Primary Metal Manufacturing Primary Metal Manufacturing Fabricated Metal Product Manufacturing Machinery Manufacturing Furniture and Related Product Manufacturing Furniture and Related Product Manufacturing Furniture and Related Product Manufacturing Furniture and Related Product Manufacturing Furniture and Related Product Manufacturing Furniture and Related Product Manufacturing Furniture and Related Product Manufacturing Furniture and Related Product Manufacturing Furniture and Related Product Manufacturing Fishicated Metal Product Manufacturing Miscellaneous Manufacturing Electrical Equipment, Appliance, and Component Manufacturing Flactorial Equi	Production	5171011	1stYLineSpvrs/Mgrs, Prod &Operating Workers**	292	11 12 24 8 09 23 5 05 19 10 11 44 13 14 14 8 09 13 4 04 07 3 03 16 11 12 12 3 03 11 4 04 12 23 78 32 3 09 28 2 07 44 2 07 43 1 03 3 7 25 37 6 22 38 8 29 39 3 09 51 14 49 39 13 45 44 7 23 33 8 28 45 32 111 43 17 57 33 <tr< td=""></tr<>
325 326 327 331 332 333 334 335 336 337 339 311 312 313 314 315 321 322 323 324 325 326 327 331 332 333 334 335 337 339 331 332 333 334 335 337 339 331 331 331 331 331 331 331	Chemical Manufacturing Plastics and Rubber Product Manufacturing Primary Metal Manufacturing Primary Metal Manufacturing Machinery Manufacturing Machinery Manufacturing Computer and Electronic Product Manufacturing Electrical Equipment, Appliance, and Component Manufacturing Furniture and Related Product Manufacturing Miscellaneous Manufacturing Furniture and Related Product Manufacturing Furniture and Related Product Manufacturing Miscellaneous Manufacturing Food Manufacturing Beverage and Tobacco Product Manufacturing Textile Mills Textile Product Mills Apparel Manufacturing Wood Product Manufacturing Printing and Related Support Activities Petroleum and Coal Products Manufacturing Printing and Related Support Activities Petroleum and Coal Products Manufacturing Plastics and Rubber Product Manufacturing Primary Metal Manufacturing Primary Metal Manufacturing Primary Metal Manufacturing Electrical Equipment, Appliance, and Component Manufacturing Transportation Equipment Manufacturing Miscellaneous Manufacturing Miscellaneous Manufacturing Miscellaneous Manufacturing Fabricated Metal Product Manufacturing Miscellaneous Manufacturing Miscellaneous Manufacturing Fabricated Metal Product Manufacturing Machinery Manufacturing Miscellaneous Manufacturing Fabricated Metal Product Manufacturing Transportation Equipment, Appliance, and Component Manufacturing Transportation Equipment, Manufacturing Transportation Equipment, Manufacturing Transportation Equipment, Manufacturing Transportation Equipment, Manufacturing Transportation Equipment, Manufacturing Transportation Equipment, Manufacturing	Production	5171011	1stYLineSpvrs/Mgrs, Prod &Operating Workers**	292	11 12 24 8 09 23 5 05 19 10 11 44 13 14 14 8 09 13 4 04 07 3 03 16 11 12 12 3 03 11 4 04 12 23 78 32 3 09 28 2 07 44 2 07 43 1 03 3 7 25 37 6 22 38 8 29 39 3 09 51 14 49 39 13 45 44 7 23 33 8 28 45 32 11 43 17 57 33
325 326 327 331 332 333 334 335 336 337 339 311 312 313 314 315 321 322 323 324 325 326 327 339 331 331 332 333 334 335 337 339 331 331 332 333 334 335 337 339 331 331 331 331 331 331 332 333 334 335 336 337 339 339 339 339 339 339 339	Chemical Manufacturing Plastics and Rubber Products Manufacturing Primary Metal Manufacturing Primary Metal Manufacturing Machinery Manufacturing Machinery Manufacturing Computer and Electronic Product Manufacturing Electrical Equipment, Appliance, and Component Manufacturing Furniture and Related Product Manufacturing Riscellaneous Manufacturing Beverage and Tobacco Product Manufacturing Textile Millis Textile Product Mills Apparel Manufacturing WoodProduct Manufacturing Printing and Related Support Activities Petroleum and Coal Products Manufacturing Printing and Related Support Activities Petroleum and Coal Products Manufacturing Plastics and Rubber Products Manufacturing Primary Metal Manufacturing Fabricated Metal Product Manufacturing Machinery Manufacturing Electrical Equipment, Appliance, and Component Manufacturing Transportation Equipment Manufacturing Miscellaneous Manufacturing Backinery Manufacturing Fabricated Metal Product Manufacturing Miscellaneous Manufacturing Electrical Equipment, Appliance, and Component Manufacturing Fabricated Metal Product Manufacturing Machinery Manufacturing Fabricated Metal Product Manufacturing Biectrical Equipment, Appliance, and Component Manufacturing Transportation Equipment Manufacturing Miscellaneous Manufacturing Fabricated Metal Product Manufacturing Machinery Manufacturing Fabricated Metal Product Manufacturing Machinery Manufacturing Fabricated Metal Product Manufacturing Machinery Manufacturing Fabricated Metal Product Manufacturing Machinery Manufacturing Fabricated Metal Product Manufacturing Machinery Manufacturing	Production	5171011	1stYLineSpvrs/Mgrs, Prod &Operating Workers**	292	11 12 24 8 09 23 5 05 19 10 11 44 13 14 14 8 09 13 4 04 07 3 03 16 11 12 12 3 03 11 4 04 12 23 78 32 3 09 28 2 07 44 2 07 43 1 03 3 7 25 37 6 22 38 8 29 39 3 09 51 14 49 39 13 45 44 7 23 33 8 28 45 32 111 43 17 57 33 <tr< td=""></tr<>
325 326 327 331 332 333 334 335 336 337 339 311 312 313 314 315 321 322 323 324 325 326 327 329 321 321 322 323 324 325 326 327 327 328 329 329 320 321 321 322 323 324 325 326 327 327 328 329 320 321 321 321 322 323 324 325 326 327 327 328 329 320 320 321 321 322 323 324 325 326 327 327 328 329 329 320 320 320 321 321 322 323 324 325 326 327 327 328 329 329 320 320 321 321 322 323 324 325 326 327 327 331 333 334 335 336 337 338 338 338 338 339 339 339 339	Chemical Manufacturing Plastics and Rubber Product Manufacturing Primary Metal Manufacturing Primary Metal Manufacturing Machinery Manufacturing Machinery Manufacturing Computer and Electronic Product Manufacturing Electrical Equipment, Appliance, and Component Manufacturing Furniture and Related Product Manufacturing Miscellaneous Manufacturing Furniture and Related Product Manufacturing Furniture and Related Product Manufacturing Miscellaneous Manufacturing Food Manufacturing Beverage and Tobacco Product Manufacturing Textile Mills Textile Product Mills Apparel Manufacturing Wood Product Manufacturing Printing and Related Support Activities Petroleum and Coal Products Manufacturing Printing and Related Support Activities Petroleum and Coal Products Manufacturing Plastics and Rubber Product Manufacturing Primary Metal Manufacturing Primary Metal Manufacturing Primary Metal Manufacturing Electrical Equipment, Appliance, and Component Manufacturing Transportation Equipment Manufacturing Miscellaneous Manufacturing Miscellaneous Manufacturing Miscellaneous Manufacturing Fabricated Metal Product Manufacturing Miscellaneous Manufacturing Miscellaneous Manufacturing Fabricated Metal Product Manufacturing Machinery Manufacturing Miscellaneous Manufacturing Fabricated Metal Product Manufacturing Transportation Equipment, Appliance, and Component Manufacturing Transportation Equipment, Manufacturing Transportation Equipment, Manufacturing Transportation Equipment, Manufacturing Transportation Equipment, Manufacturing Transportation Equipment, Manufacturing Transportation Equipment, Manufacturing	Production	5171011	1stYLineSpvrs/Mgrs, Prod &Operating Workers**	292	11 12 24 8 09 23 5 05 19 10 11 44 13 14 14 8 09 13 4 04 07 3 03 16 11 12 12 3 03 11 4 04 12 23 78 32 3 09 28 2 07 44 2 07 43 1 03 3 7 25 37 6 22 38 8 29 39 3 09 51 14 49 39 13 45 44 7 23 33 8 28 45 32 11 43 17 57 33

336	Transportation Equipment Manufacturing	Production	51Y2041	Structural Metal Fabrcators & Fitters	87	10 11 8 07
337	Furniture and Related Product Manufacturing					1 06 01
339	Miscellaneous Manufacturing					5 57 09
311	Food Manufacturing				h	33 25 19
312	Beverage and Tobacco Product Manufacturing					4 03 16
314	Textile Product Milfs					3 02 29
316	Leather and Allied Product Manufacturing					1 01 38
321	WoodProductManufacturing					44 33 91
322	Paper Manufacturing					8 06 19
323	Printing and Related Support Activities					5 04 1
324	Petroleum and Coat Products Manufacturing					3 02 19
325	Chemical Manufacturing					16 12 18
326	Plastics and Rubber Products Manufacturing	Production	5172092	TeamAssemblers	1,322	48 36 65
327	NonmetallicMineral Product Manufacturing	1 June 2007	32.12.02	120111111111111111111111111111111111111	2,022	16 12 32
331	Primary Metal Manufacturing					9 07 22
332	Fabricated Metal Product Manufacturing					97 73 53
333	Machinery Manufacturing					132 10 107
334	Computer and Electronic Product Manufacturing					48 36 41
335	Electrical Equipment, Appliance, and Component Manufacturing					50 38 128
336	Transportation Equipment Manufacturing					268 203 151
337	Furniture and Related Product Manufacturing					44 33 99
339	Miscellaneous Manufacturing					74 56 116
$\overline{}$			 			2 13 03
311 321	Food Manufacturing Wood Product Manufacturing	1	-			6 33 26
325	Chemical Manufacturing	1				1 07 03
325	Plastics and Rubber Products Manufacturing	1				3 16 08
325	NonmetallicMineral Product Manufacturing	1				2 11 08
332	Fabricated Metal Product Manufacturing	1				9 45 09
333	Machinery Manufacturing	Production	51Y2099	Assemblers & Fabricators, All Other**	192	7 39 12
333	Machinery Manufacturing Computer and Electronic Product Manufacturing	1				3 18 06
335	Electrical Equipment, Appliance, and Component Manufacturing					3 14 13
336	Transportation Equipment Manufacturing					32 168 35
						5 25 21
337	Furniture and Related Product Manufacturing					10 51 3
339	Miscellaneous Manufacturing		-		-	119 793 56
311	Food Manufacturing	Production	5173092	Food Batchmakers	150	2 14 08
312	Beverage and Tobacco Product Manufacturing	B-d-d-	EAVAGGA	FICbranklashas Ossaskas & Tdos	53	39 743 17
311	Food Manufacturing	Production	51Y3093	Food Cooking Machine Operators & Tenders	33	12 45 12
326	Plastics and Rubber Products Manufacturing					11 4 18
331	Primary Metal Manufacturing					104 393 42
332	Fabricated Metal Product Manufacturing					49 184 29
333	Machinery Manufacturing		F1V4011	C	264	13 5 09
334	Computer and Electronic Product Manufacturing	Production	5114011	ComputerYControlled Machine Tool Operators **	264	10 37 18
335	Electrical Equipment, Appliance, and Component Manufacturing					48 182 2
336	Transportation Equipment Manufacturing					1 02 01
337	Furniture and Related Product Manufacturing					10 39 12
339	Miscellaneous Manufacturing					
321	Wood Product Manufacturing					1 1 04 1 12 06
322	Paper Manufacturing					6 76 22
326	Plastics and Rubber Products Manufacturing					5 59 28
331	Primary Metal Manufacturing					
332	Fabricated Metal Product Manufacturing	One distant	5174031	Cutting, Punching & Press Machine Operators	80	25 315 36 8 96 16
333	Machinery Manufacturing	Production	27,4027	Cotting, Puncting & Press Machine Operators	80	2 25 04
334	Computer and Electronic Product Manufacturing					2 31 16
335	Electrical Equipment, Appliance, and Component Manufacturing					
336	Transportation Equipment Manufacturing	1			1	10 129 15 2 28 13
337	Furniture and Related Product Manufacturing	-			1	2 29 09
339	Miscellaneous Manufacturing		+		 	
326	Plastics and Rubber Products Manufacturing	1			1	2 38 04 1 15 02
327	NonmetallicMineral ProductManufacturing	-			1	7 12 21
331	Primary Metal Manufacturing	1			1	22 388 16
332	Fabricated Metal Product Manufacturing	Production	5174033	Grind/Polish Machine Tool Setters & Operators	57	10 176 11
333	Machinery Manufacturing	Tonga di Santa di San			1	
335	Electrical Equipment, Appliance, and Component Manufacturing	1			1	
336	Transportation Equipment Manufacturing	-	1		1	
339	Miscellaneous Manufacturing	1	}	<u></u>		3 6 07
311	Food Manufacturing	{			1	1 01 0 1 01 03
313	Textile Mills	1			1	
321	WoodProduct Manufacturing	{			1	1 01 01
322	Paper Manufacturing	{			1	3 04 05
323	Printing and Refated Support Activities	-			1	1 01 01
324	Petroleum and Coal Products Manufacturing	1			1	1 02 1
325	Chemical Manufacturing					5 07 04
326	Plastics and Rubber Products Manufacturing	1		14h14		10 15 11
327	Nonmetallic Mineral Product Manufacturing	Production	51Y4041	Machinists**	649	5 07 08
331	Primary Metal Manufacturing		1		1	12 19 22
332	Fabricated Metal Product Manufacturing		1		l	228 35 1 10 2
				İ	ł	108 166 7
333	Machinery Manufacturing				ł	10 7
334	Computer and Electronic Product Manufacturing					19 3 14
334 335	Computer and Electronic Product Manufacturing Electrical Equipment, Appliance, and Component Manufacturing					10 16 22
334 335 336	Computer and Electronic Product Manufacturing Electrical Equipment, Appliance, and Component Manufacturing Transportation Equipment Manufacturing					10 16 22 78 12 36
334 335	Computer and Electronic Product Manufacturing Electrical Equipment, Appliance, and Component Manufacturing					10 16 22

220	Missiferrory Manufacturity	ר	1	I		[10 13 T
339	Miscellaneous Manufacturing Plastics and Robber Products Manufacturing		ļ	<u> </u>		18 27 23 6 101 13
326	PrimaryMetal Manufacturing	-				6 101 13 3 55 11
332	Fabricated Metal Product Manufacturing	-	Ì		İ	16 27 13
333	Machinery Manufacturing					9 163 12
334	Computer and Electronic Product Manufacturing	Production	5174081	Multiple Machine Tool Setters & Operators**	58	1 18 01
335	Electrical Equipment, Appliance, and Component Manufacturing					3 56 13
336	Transportation Equipment Manufacturing					12 206 11 2 26 05
339	Furniture and Related Product Manufacturing Miscellaneous Manufacturing					2 26 05 3 55 08
321	Wood Product Manufacturing		 			1 03 03
326	Plastics and Rubber Products Manufacturing					1 02 01
327	Nonmetallic Mineral Product Manufacturing					3 1 09
331	Primary Metal Manufacturing					5 19 2
332	Fabricated Metal Product Manufacturing	Production	FAVAANA	N. H		64 243 62
333	Machinery Manufacturing Computer and Electronic Product Manufacturing	Production	5174121	Welders, Cutters, Sofderers & Brazers**	262	35 13 2 4 9 4 1 6 0 6
335	Electrical Equipment, Appliance, and Component Manufacturing					3 11 13
336	Transportation Equipment Manufacturing					33 125 33
337	Furniture and Related Product Manufacturing				İ	2 09 1
339	Miscellaneous Manufacturing					2 08 06
331	Primary Metal Manufacturing					1 11 02
332 333	Fabricated Metal Product Manufacturing Machinery Manufacturing					27 291 12 18 20 13
333	Computer and Electronic Product Manufacturing					1 12 01
335	Electrical Equipment, Appliance, and Component Manufacturing	Production	5174122	Welding/Soldering/Brazing Machine Setters & Operators **	92	3 32 06
336	Transportation Equipment Manufacturing					25 27 12
337	Furniture and Related Product Manufacturing					2 18 03
339	Miscellaneous Manufacturing					2 24 03
313 314	Textile Mills Textile Product Mills					1 06 11
322	Paper Manufacturing					1 05 1
323	Printing and Related Support Activities	Production	51Y5112	Printing Press Operators & Job Printers**	141	78 55 219
326	Plastics and Rubber Products Manufacturing					4 3 09
339	Miscellaneous Manufacturing					1 09 03
322	Paper Manufacturing					1 17 02
324 325	Petroleum and Coal Products Manufacturing	Manufacturing Production Process Development	51Y8091	Chemical Plant & System Operators**	52	2 34 11
311	Chemical Manufacturing Food Manufacturing		 	· · · · · · · · · · · · · · · · · · ·		48 915 42 1 1 0
322	Paper Manufacturing					2 2 03
324	Petroleum and Coal Products Manufacturing				İ	3 25 13
325	Chemical Manufacturing	Production	51Y9011	Chemical Equipment Operators/Tenders	118	94 793 56
326	Plastics and Rubber Products Manufacturing	rtonachon	3113011	Chemical Equipment Operators/renders	110	5 44 04
331 332	Primary Metal Manufacturing		1			1 11 02
1 337 '	Fabricated Metal Product Manufacturing					
\vdash						1 09 0
336	Transportation Equipment Manufacturing Food Manufacturing					1 05 0
\vdash	Transportation Equipment Manufacturing					
336 311	Transportation Equipment Manufacturing Food Manufacturing					1 05 0 18 15 12
336 311 312 313 322	Transportation Equipment Manufacturing Food Manufacturing 8everage and Tobacco Product Manufacturing Textile Mills Paper Manufacturing					1 05 0 18 15 12 2 18 11 1 05 07 2 2 07
336 311 312 313 322 324	Transportation Equipment Manufacturing Food Manufacturing 8everage and Tobacco Product Manufacturing Textile Mills Paper Manufacturing Petroleum and Coal Products Manufacturing					1 05 0 18 15 12 2 18 11 1 05 07 2 2 07 4 3 34
336 311 312 313 322 324 325	Transportation Equipment Manufacturing Food Manufacturing 8everage and Tobacco Product Manufacturing Textile Mills Paper Manufacturing Petroleum and Coal Products Manufacturing Chemical Manufacturing	Production	51Y9023	Mix/Blend Machine Setters, Operators & Tenders	121	1 05 0 18 15 12 2 18 11 1 05 07 2 2 07 4 3 34 51 425 67
336 311 312 313 322 324	Transportation Equipment Manufacturing Food Manufacturing 8everage and Tobacco Product Manufacturing Textile Mills Paper Manufacturing Petroleum and Coal Products Manufacturing	Production	51Y9023	Mix/Blend Machine Setters, Operators & Tenders	121	1 05 0 18 15 12 2 18 11 1 05 07 2 2 07 4 3 34
336 311 312 313 322 324 325 326	Transportation Equipment Manufacturing Food Manufacturing Beverage and Tobacco Product Manufacturing Textile Mills Paper Manufacturing Petroleum and Coal Products Manufacturing Chemical Manufacturing Plastics and Rubber Products Manufacturing	Production	51Y9023	Mix/Blend Machine Setters, Operators & Tenders	121	1 05 0 18 15 12 2 18 11 1 05 07 2 2 07 4 3 34 51 425 67 7 6 12
336 311 312 313 322 324 325 325 327 332 336	Transportation Equipment Manufacturing Food Manufacturing 8everage and Tobacco Product Manufacturing Textile Mills Paper Manufacturing Petroleum and Coal Products Manufacturing Chemical Manufacturing Plastics and Rubber Products Manufacturing Nonmetallic Maneral Product Manufacturing Fabricated Metal Product Manufacturing Transportation Equipment Manufacturing	Production	51Y9023	Mix/Blend Machine Setters, Operators & Tenders	121	1 05 0 18 15 12 2 18 11 1 05 07 2 2 07 4 3 34 51 425 67 7 6 12 13 105 3 1 07 01 1 06 0
336 311 312 313 322 324 325 326 327 332 336 339	Transportation Equipment Manufacturing Food Manufacturing 8everage and Tobacco Product Manufacturing Textile Mills Paper Manufacturing Petroleum and Coal Products Manufacturing Chemical Manufacturing Plastics and Rubber Products Manufacturing Nonmetallic Manufacturing Fabricated Metal Product Manufacturing Transportation Equipment Manufacturing Miscellaneous Manufacturing	Production	51Y9023	Mix/Blend Machine Setters, Operators & Tenders	121	1 05 0 18 15 12 2 18 11 1 05 07 2 2 07 4 3 34 51 425 67 7 6 12 13 105 3 1 07 01 1 06 0 1 07 02
336 311 312 313 322 324 325 326 327 332 336 339 311	Transportation Equipment Manufacturing Food Manufacturing 8 everage and Tobacco Product Manufacturing Textile Mills Paper Manufacturing Petroleum and Coal Products Manufacturing Chemical Manufacturing Plastics and Rubber Products Manufacturing Nommetallic Mineral Product Manufacturing Fabricated Metal Product Manufacturing Transportation Equipment Manufacturing Miscellaneous Manufacturing Miscellaneous Manufacturing Food Manufacturing	Production	5179023	Mix/Blend Machine Setters, Operators & Tenders	121	1 05 0 18 15 12 2 18 11 1 05 07 2 2 07 4 3 34 51 425 67 7 6 12 13 105 3 1 07 01 1 06 0 1 07 02 6 88 04
336 311 312 313 322 324 325 326 327 332 336 339 311 312	Transportation Equipment Manufacturing Food Manufacturing Beverage and Tobacco Product Manufacturing Textile Mills Paper Manufacturing Petroleum and Coal Products Manufacturing Cheinical Manufacturing Plastics and Rubber Products Manufacturing Nonmetallic Mineral Product Manufacturing Fabricated Metal Product Manufacturing Transportation Equipment Manufacturing Miscellaneous Manufacturing Food Manufacturing Food Manufacturing Food Manufacturing Beverage and Tobacco Product Manufacturing	Production	51ү9023	Mix/Blend Machine Setters, Operators & Tenders	121	1 05 0 18 15 12 2 18 11 1 05 07 2 2 07 4 3 34 51 425 67 7 6 12 13 105 3 1 07 01 1 06 0 1 07 02 6 88 04 1 15 06
336 311 312 313 322 324 325 326 327 332 336 339 311	Transportation Equipment Manufacturing Food Manufacturing 8 everage and Tobacco Product Manufacturing Textile Mills Paper Manufacturing Petroleum and Coal Products Manufacturing Chemical Manufacturing Plastics and Rubber Products Manufacturing Nommetallic Mineral Product Manufacturing Fabricated Metal Product Manufacturing Transportation Equipment Manufacturing Miscellaneous Manufacturing Miscellaneous Manufacturing Food Manufacturing	Production	51ү9023	Mix/Blend Machine Setters, Operators & Tenders	121	1 05 0 18 15 12 2 18 11 1 05 07 2 2 07 4 3 34 51 425 67 7 6 12 13 105 3 1 07 01 1 06 0 1 07 02 6 88 04
336 311 312 313 322 324 325 326 327 332 336 339 311 312 321	Transportation Equipment Manufacturing Food Manufacturing Beverage and Tobacco Product Manufacturing Textile Mills Paper Manufacturing Petroleum and Coal Products Manufacturing Chemical Manufacturing Plastics and Rubber Products Manufacturing Nonmetallic Mineral Product Manufacturing Fabricated Metal Product Manufacturing Transportation Equipment Manufacturing Miscellaneous Manufacturing Food Manufacturing Beverage and Tobacco Product Manufacturing Wood Product Manufacturing	Production	5179023	Mix/Blend Machine Setters, Operators & Tenders	121	1 05 0 18 15 12 2 18 11 1 05 07 2 2 07 4 3 34 51 425 67 7 6 12 13 105 3 1 07 01 1 06 0 1 07 02 6 88 04 1 15 06 1 19 03
336 311 312 313 322 324 325 326 327 332 336 339 311 312 321 322 325 326	Transportation Equipment Manufacturing Food Manufacturing Beverage and Tobacco Product Manufacturing Textile Mills Paper Manufacturing Petroleum and Coal Products Manufacturing Chemical Manufacturing Plastics and Rubber Products Manufacturing Nonmetallic Maneral Product Manufacturing Transportation Equipment Manufacturing Miscellaneous Manufacturing Miscellaneous Manufacturing Beverage and Tobacco Product Manufacturing Wood Product Manufacturing Paper Manufacturing Paper Manufacturing Pastics and Rubber Products Manufacturing Plastics and Rubber Products Manufacturing					1 05 0 18 15 12 2 18 11 1 05 07 2 2 07 4 3 34 51 425 67 7 6 12 13 105 3 1 07 01 1 06 0 1 07 02 6 88 04 1 15 06 1 19 03 3 41 08 7 106 1 19 29 3
336 311 312 313 322 324 325 326 327 332 336 339 311 312 321 322 325 326 327	Transportation Equipment Manufacturing Food Manufacturing Beverage and Tobacco Product Manufacturing Textile Mills Paper Manufacturing Petroleum and Coal Products Manufacturing Chemical Manufacturing Plastics and Rubber Products Manufacturing Nonmetallic Mineral Product Manufacturing Fabricated Metal Product Manufacturing Transportation Equipment Manufacturing Miscellaneous Manufacturing Beverage and Tobacco Product Manufacturing Wood Product Manufacturing Paper Manufacturing Paper Manufacturing Paper Manufacturing Plastics and Rubber Products Manufacturing Nonmetallic Mineral Products Manufacturing	Production	51/9023	Mix/Blend Machine Setters, Operators & Tenders Extrudng/Formng/Compctng Machine Operators	121	1 05 0 18 15 12 2 18 11 1 05 07 2 2 07 4 3 34 51 425 67 7 6 12 13 105 3 1 07 0.1 1 06 0 1 07 0.2 6 88 0.4 1 15 0.6 1 19 0.3 3 4.1 0.8 7 10.6 1 19 29.9 3.4 15 23.2 3.9
336 311 312 313 322 324 325 326 327 332 336 339 311 312 321 322 325 326 337 338 339 331 312 321 321 321 322 323 325 326 327 327 328 329 329 329 329 329 329 329 329	Transportation Equipment Manufacturing Food Manufacturing Beverage and Tobacco Product Manufacturing Textile Mills Paper Manufacturing Petroleum and Coal Products Manufacturing Chemical Manufacturing Plastics and Rubber Products Manufacturing Nonmetallic Mineral Product Manufacturing Transportation Equipment Manufacturing Transportation Equipment Manufacturing Food Manufacturing Food Manufacturing Product Manufacturing Product Manufacturing Chemical Manufacturing Paper Manufacturing Paper Manufacturing Plastics and Rubber Products Manufacturing Nonmetallic Mineral Products Manufacturing Nonmetallic Mineral Product Manufacturing Primary Metal Manufacturing					1 05 0 18 15 12 2 18 11 1 05 07 2 2 07 4 3 34 51 425 67 7 6 12 13 105 3 1 07 01 1 06 0 1 07 02 6 88 04 1 15 06 1 19 03 3 41 08 7 106 1 19 299 34 15 232 39 1 17 03
336 311 312 313 322 324 325 326 327 332 336 339 311 312 321 322 325 327 339 331 312 321 322 325 339 331 332 335 337 338 339 339 339 339 339 339 339	Transportation Equipment Manufacturing Food Manufacturing Beverage and Tobacco Product Manufacturing Textile Mills Paper Manufacturing Petroleum and Coal Products Manufacturing Chemical Manufacturing Plastics and Rubber Products Manufacturing Nonmetallic Mineral Product Manufacturing Transportation Equipment Manufacturing Transportation Equipment Manufacturing Miscellaneous Manufacturing Food Manufacturing Beverage and Tobacco Product Manufacturing Wood Product Manufacturing Paper Manufacturing Chemical Manufacturing Plastics and Rubber Products Manufacturing Nonmetallic Mineral Product Manufacturing Primary Metal Manufacturing Primary Metal Manufacturing Primary Metal Manufacturing Primary Metal Manufacturing					1 05 0 18 15 12 2 18 11 1 05 07 2 2 07 4 3 34 51 425 67 7 6 12 13 105 3 1 07 01 1 06 0 1 07 02 6 88 04 1 15 06 1 19 03 3 41 08 7 106 1 19 299 34 15 232 39 1 17 03 1 16 01
336 311 312 313 322 324 325 326 327 332 336 339 311 312 321 322 325 326 337 338 339 331 312 321 321 321 322 323 325 326 327 327 328 329 329 329 329 329 329 329 329	Transportation Equipment Manufacturing Food Manufacturing Beverage and Tobacco Product Manufacturing Textile Mills Paper Manufacturing Petroleum and Coal Products Manufacturing Chemical Manufacturing Plastics and Rubber Products Manufacturing Nonmetallic Mineral Product Manufacturing Transportation Equipment Manufacturing Transportation Equipment Manufacturing Food Manufacturing Food Manufacturing Product Manufacturing Product Manufacturing Chemical Manufacturing Paper Manufacturing Paper Manufacturing Plastics and Rubber Products Manufacturing Nonmetallic Mineral Products Manufacturing Nonmetallic Mineral Product Manufacturing Primary Metal Manufacturing					1 05 0 18 15 12 2 18 11 1 05 07 2 2 07 4 3 34 51 425 67 7 6 12 13 105 3 1 07 01 1 06 0 1 07 02 6 88 04 1 15 06 1 19 03 3 41 08 7 106 1 19 299 34 15 232 39 1 17 03
336 311 312 313 322 324 325 326 327 332 336 339 311 312 321 322 325 326 339 339 331 311 312 321 321 322 325 326 339 339 339 339 339 339 339 33	Transportation Equipment Manufacturing Food Manufacturing Beverage and Tobacco Product Manufacturing Textile Mills Paper Manufacturing Petroleum and Coal Products Manufacturing Chemical Manufacturing Plastics and Rubber Products Manufacturing Normetallic Mineral Product Manufacturing Fabricated Metal Product Manufacturing Transportation Equipment Manufacturing Miscellaneous Manufacturing Food Manufacturing Beverage and Tobacco Product Manufacturing Wood Product Manufacturing Paper Manufacturing Chemical Manufacturing Plastics and Rubber Products Manufacturing Nonmetallic Mineral Product Manufacturing Primary Metal Manufacturing Primary Metal Manufacturing Primary Metal Manufacturing Fabricated Metal Product Manufacturing Electrical Equipment, Appliance, and Component Manufacturing					1 05 0 18 15 12 2 18 11 1 05 07 2 2 07 4 3 34 51 425 67 7 6 12 13 105 3 1 07 01 1 06 0 1 07 02 6 88 04 1 15 06 1 19 03 3 41 08 7 106 1 19 299 34 15 232 39 1 17 03 1 16 01 1 09 02
336 311 312 313 322 324 325 326 327 332 332 331 312 321 322 325 326 339 311 312 321 322 325 326 339 331 312 321 322 323 335 336 339 331 341 351 361 371 371 371 371 371 371 371 37	Transportation Equipment Manufacturing Food Manufacturing Beverage and Tobacco Product Manufacturing Textile Mills Paper Manufacturing Petroleum and Coal Products Manufacturing Chemical Manufacturing Plastics and Rubber Products Manufacturing Nommetallic Manufacturing Plastics and Rubber Products Manufacturing Nommetallic Manufacturing Fabricated Metal Product Manufacturing Transportation Equipment Manufacturing Miscellaneous Manufacturing Food Manufacturing Beverage and Tobacco Product Manufacturing Wood Product Manufacturing Paper Manufacturing Paper Manufacturing Pfastics and Rubber Products Manufacturing Nonmetallic Mineral Product Manufacturing Primary Metal Manufacturing Primary Metal Manufacturing Fabricated Metal Product Manufacturing Electrical Equipment, Appliance, and Component Manufacturing Miscellaneous Manufacturing Miscellaneous Manufacturing					1 05 0 18 15 12 2 18 11 1 05 07 2 2 07 4 3 34 51 425 67 7 6 12 13 105 3 1 07 01 1 06 0 1 07 02 6 88 04 1 15 06 1 19 03 3 41 08 7 106 1 19 299 34 15 232 39 1 17 03 1 16 01 1 09 02 1 08 0 3 45 06 30 66 22
336 311 312 313 322 324 325 326 327 332 336 339 311 312 322 325 326 327 332 336 339 331 332 325 327 332 335 336 337 337 338 339 331 331 332 335 336 337 337 338 339 339 339 339 330 330 330 330	Transportation Equipment Manufacturing Food Manufacturing Beverage and Tobacco Product Manufacturing Textile Mills Paper Manufacturing Petroleum and Coal Products Manufacturing Cheinical Manufacturing Plastics and Rubber Products Manufacturing Nonmetallic Mineral Product Manufacturing Fabricated Metal Product Manufacturing Transportation Equipment Manufacturing Food Manufacturing Food Manufacturing Beverage and Tobacco Product Manufacturing Wood Product Manufacturing Paper Manufacturing Paper Manufacturing Phatics and Rubber Products Manufacturing Nonmetallic Mineral Product Manufacturing Rometallic Mineral Product Manufacturing Primary Metal Manufacturing Fabricated Metal Product Manufacturing Relectrical Equipment, Appliance, and Component Manufacturing Transportation Equipment Manufacturing Missellaneous Manufacturing Food Manufacturing Food Manufacturing Food Manufacturing Food Manufacturing					1 05 0 18 15 12 2 18 11 1 05 07 2 2 07 4 3 34 51 425 67 7 6 12 13 105 3 1 07 01 1 06 0 1 07 02 6 88 04 1 15 06 1 19 03 3 41 08 7 106 1 19 299 34 15 232 39 1 17 03 1 16 01 1 09 02 1 08 0 3 45 06 30 66 22 3 07 19
336 311 312 313 322 324 325 326 327 332 336 339 311 312 321 322 325 327 339 331 312 321 322 325 336 337 339 331 312 321 321 322 325 336 337 337 338 339 339 339 330 331 331 332 335 336 337 337 338 339 339 339 330 330 330 330 330	Transportation Equipment Manufacturing Food Manufacturing Beverage and Tobacco Product Manufacturing Textile Mills Paper Manufacturing Petroleum and Coal Products Manufacturing Chemical Manufacturing Plastics and Rubber Products Manufacturing Nonmetallic Mineral Product Manufacturing Transportation Equipment Manufacturing Transportation Equipment Manufacturing Miscellaneous Manufacturing Food Manufacturing Beverage and Tobacco Product Manufacturing Wood Product Manufacturing Chemical Manufacturing Plastics and Rubber Products Manufacturing Nonmetallic Mineral Product Manufacturing Primary Metal Manufacturing Primary Metal Manufacturing Primary Metal Manufacturing Fabricated Metal Product Manufacturing Primary Metal Manufacturing Fabricated Metal Product Manufacturing Transportation Equipment Manufacturing Miscellaneous Manufacturing Beverage and Tobacco Product Manufacturing Beverage and Tobacco Product Manufacturing Beverage and Tobacco Product Manufacturing Textile Mills					1 05 0 18 15 12 2 18 11 1 05 07 2 2 07 4 3 34 51 425 67 7 6 12 13 105 3 1 07 01 1 06 0 1 07 02 6 88 04 1 15 06 1 19 03 3 41 08 7 106 1 19 299 34 15 232 39 1 17 03 1 16 01 1 09 02 1 08 0 3 45 06 30 66 22 3 07 19
336 311 312 313 322 324 325 326 327 332 336 339 311 312 321 322 325 336 339 339 331 311 312 321 321 322 325 326 339 339 339 339 339 339 339 33	Transportation Equipment Manufacturing Food Manufacturing Beverage and Tobacco Product Manufacturing Textile Mills Paper Manufacturing Petroleum and Coal Products Manufacturing Chemical Manufacturing Plastics and Rubber Products Manufacturing Nonmetallic Mineral Product Manufacturing Fabricated Metal Product Manufacturing Transportation Equipment Manufacturing Miscellaneous Manufacturing Beverage and Tobacco Product Manufacturing Wood Product Manufacturing Paper Manufacturing Paper Manufacturing Chemical Manufacturing Pristics and Rubber Products Manufacturing Nonmetallic Mineral Product Manufacturing Primary Metal Manufacturing Primary Metal Manufacturing Fabricated Metal Product Manufacturing Electrical Equipment, Appliance, and Component Manufacturing Transportation Equipment Manufacturing Miscellaneous Manufacturing Beverage and Tobacco Product Manufacturing Beverage and Tobacco Product Manufacturing Textile Mills Textile Product Mills					1 05 0 18 15 12 2 18 11 1 05 07 2 2 2 07 4 3 34 34 51 425 67 6 12 13 105 3 1 07 01 1 06 0 1 07 02 6 88 04 1 15 06 1 19 03 3 41 08 7 106 1 19 29 34 15 232 39 1 17 03 1 16 01 1 09 02 1 08 0 3 45 06 3 45 06 22 3 07 19 4 09 46 2 04 24 24
336 311 312 313 322 324 325 326 327 332 336 339 311 312 321 322 325 327 339 331 312 321 322 325 336 337 339 331 312 321 321 322 325 336 337 337 338 339 339 339 330 331 331 332 335 336 337 337 338 339 339 339 330 330 330 330 330	Transportation Equipment Manufacturing Food Manufacturing Beverage and Tobacco Product Manufacturing Textile Mills Paper Manufacturing Petroleum and Coal Products Manufacturing Chemical Manufacturing Plastics and Rubber Products Manufacturing Nonmetallic Mineral Product Manufacturing Transportation Equipment Manufacturing Transportation Equipment Manufacturing Miscellaneous Manufacturing Food Manufacturing Beverage and Tobacco Product Manufacturing Wood Product Manufacturing Chemical Manufacturing Plastics and Rubber Products Manufacturing Nonmetallic Mineral Product Manufacturing Primary Metal Manufacturing Primary Metal Manufacturing Primary Metal Manufacturing Fabricated Metal Product Manufacturing Primary Metal Manufacturing Fabricated Metal Product Manufacturing Transportation Equipment Manufacturing Miscellaneous Manufacturing Beverage and Tobacco Product Manufacturing Beverage and Tobacco Product Manufacturing Beverage and Tobacco Product Manufacturing Textile Mills					1 05 0 18 15 12 2 18 11 1 05 07 2 2 07 4 3 34 51 425 67 7 6 12 13 105 3 1 07 01 1 06 0 1 07 02 6 88 04 1 15 06 1 19 03 3 41 08 7 106 1 19 299 34 15 232 39 1 17 03 1 16 01 1 09 02 1 08 0 3 45 06 30 66 22 3 07 19
336 311 312 313 322 324 325 326 327 332 336 339 311 312 321 322 325 326 327 339 339 331 311 312 321 322 325 326 327 327 328 329 329 329 329 329 329 329 329	Transportation Equipment Manufacturing Food Manufacturing Beverage and Tobacco Product Manufacturing Textile Mills Paper Manufacturing Petroleum and Coal Products Manufacturing Chemical Manufacturing Plastics and Rubber Products Manufacturing Nonmetallic Mineral Product Manufacturing Fabricated Metal Product Manufacturing Transportation Equipment Manufacturing Miscellaneous Manufacturing Beverage and Tobacco Product Manufacturing Wood Product Manufacturing Paper Manufacturing Paper Manufacturing Plastics and Rubber Product Manufacturing Nonmetallic Mineral Product Manufacturing Plastics and Rubber Product Manufacturing Primary Metal Manufacturing Primary Metal Manufacturing Fabricated Metal Product Manufacturing Electrical Equipment, Appliance, and Component Manufacturing Transportation Equipment Manufacturing Miscellaneous Manufacturing Food Manufacturing Textile Mills Textile Product Manufacturing Textile Product Manufacturing Textile Product Manufacturing					1 05 0 18 15 12 2 18 11 1 05 07 2 2 2 07 4 3 34 51 425 67 7 6 12 13 105 3 1 07 01 1 06 0 1 07 02 6 88 04 1 15 06 1 19 03 3 41 08 7 106 1 19 299 34 15 232 39 1 17 03 1 16 01 1 09 02 1 08 0 3 45 06 30 66 22 3 07 19 4 09 46 2 04 24 2 04 29
336 311 312 313 322 324 325 326 327 332 336 339 311 312 321 322 325 326 327 331 311 312 321 322 325 326 339 339 311 312 321 321 321 322 325 326 327 327 328 329 329 329 320 320 320 320 320 320 320 320	Transportation Equipment Manufacturing Food Manufacturing Beverage and Tobacco Product Manufacturing Textile Mills Paper Manufacturing Petroleum and Coal Products Manufacturing Chemical Manufacturing Plastics and Rubber Products Manufacturing Nonmetallic Mineral Product Manufacturing Fabricated Metal Product Manufacturing Transportation Equipment Manufacturing Miscellaneous Manufacturing Beverage and Tobacco Product Manufacturing Wood Product Manufacturing Paper Manufacturing Paper Manufacturing Plastics and Rubber Products Manufacturing Nonmetallic Mineral Product Manufacturing Primary Metal Manufacturing Primary Metal Manufacturing Fabricated Metal Product Manufacturing Electrical Equipment, Appliance, and Component Manufacturing Transportation Equipment Manufacturing Miscellaneous Manufacturing Beverage and Tobacco Product Manufacturing Transportation Equipment Manufacturing Electrical Equipment, Appliance, and Component Manufacturing Transportation Equipment Manufacturing Electrical Equipment, Appliance, and Component Manufacturing Transportation Equipment Manufacturing Electrical Equipment, Appliance, and Component Manufacturing Transportation Equipment Manufacturing Electrical Equipment, Appliance, and Component Manufacturing Transportation Equipment Manufacturing Electrical Equipment, Appliance, and Component Manufacturing Transportation Equipment Manufacturing Electrical Equipment, Appliance, and Component Manufacturing Transportation Equipment, Appliance, and Component Manufacturing Transportation Equipment, Appliance, and Component Manufacturing Transportation Equipment, Appliance, and Component Manufacturing Transportation Equipment, Appliance, and Component Manufacturing Transportation Equipment, Appliance, and Component Manufacturing Transportation Equipment, Appliance, and Component Manufacturing Transportation Equipment, Appliance, and Component Manufacturing					1 05 0 18 15 12 2 18 11 1 05 07 2 2 07 4 3 34 51 425 67 7 6 12 13 105 3 1 07 0.1 6 8 0.4 1 15 0.6 1 19 0.3 3 41 0.8 7 106 1 19 29.9 3.4 15 23.2 3.9 1 17 0.3 1 16 0.1 1 0.9 0.2 1 0.8 0 3 4.5 0.6 30 6.6 2.2 3 0.7 1.9 4 0.9 4.6 2 0.4 2.9
336 331 312 313 322 324 325 326 327 332 336 339 311 312 321 322 325 336 337 331 332 335 336 337 331 332 335 336 337 331 332 335 336 337 331 332 335 336 339 331 312 313 314 315 321 322 323 324	Transportation Equipment Manufacturing Food Manufacturing Beverage and Tobacco Product Manufacturing Textile Mills Paper Manufacturing Petroleum and Coal Products Manufacturing Chemical Manufacturing Plastics and Rubber Products Manufacturing Nonmetallic Mineral Product Manufacturing Transportation Equipment Manufacturing Transportation Equipment Manufacturing Miscellaneous Manufacturing Food Manufacturing Beverage and Tobacco Product Manufacturing Wood Product Manufacturing Paper Manufacturing Paper Manufacturing Paties and Rubber Products Manufacturing Nonmetallic Mineral Product Manufacturing Primary Metal Manufacturing Primary Metal Manufacturing Primary Metal Manufacturing Fabricated Metal Product Manufacturing Transportation Equipment Manufacturing Food Manufacturing Food Manufacturing Food Manufacturing Food Manufacturing Food Manufacturing Transportation Equipment Manufacturing Transportation Equipment Manufacturing Transportation Equipment Manufacturing Food Manufacturing Beverage and Tobacco Product Manufacturing Textile Mills Textile Product Mills Apparel Manufacturing Paper Manufacturing Paper Manufacturing Paper Manufacturing Printing and Related Support Activities Petroleum and Coal Products Manufacturing					1 05 0 18 15 12 2 18 11 1 05 07 2 2 2 07 4 3 34 51 425 67 6 12 13 105 3 1 07 01 1 06 0 0 1 07 02 6 88 04 1 15 06 1 19 03 3 41 08 7 106 1 19 299 34 15 232 39 1 17 03 1 16 01 1 09 02 1 08 0 0 2 1 08 0 0 3 45 06 22 3 07 19 4 09 46
336 331 312 313 322 324 325 326 327 332 336 339 3311 312 321 322 325 326 327 331 312 321 322 325 326 337 331 332 335 336 339 331 312 313 314 315 321 322 323 324 325	Transportation Equipment Manufacturing Food Manufacturing Beverage and Tobacco Product Manufacturing Textile Mills Paper Manufacturing Petroleum and Coal Products Manufacturing Chemical Manufacturing Plastics and Rubber Products Manufacturing Nonmetallic Mineral Product Manufacturing Fabricated Metal Product Manufacturing Transportation Equipment Manufacturing Miscellaneous Manufacturing Food Manufacturing Beverage and Tobacco Product Manufacturing Wood Product Manufacturing Paper Manufacturing Paper Manufacturing Pastics and Rubber Products Manufacturing Nonmetallic Mineral Product Manufacturing Primary Metal Manufacturing Primary Metal Manufacturing Fabricated Metal Product Manufacturing Electrical Equipment, Appliance, and Component Manufacturing Transportation Equipment Manufacturing Miscellaneous Manufacturing Beverage and Tobacco Product Manufacturing Textile Mills Textile Product Mills Apparel Manufacturing Paper Manufacturin					1 05 0 18 15 12 2 18 11 1 05 07 2 2 2 07 4 3 34 51 425 67 7 6 12 13 105 3 1 07 01 0 01 1 06 0 1 07 02 6 88 0.4 1 15 06 1 19 03 3 41 08 7 106 1 19 03 3 3 41 08 0 1 19 29 3 4 15 232 3 9 1 16 01 1 09 02 1 0 1 1 09 02 2 0 0 0 0 0 0
336 331 312 313 322 324 325 326 327 332 336 339 311 312 321 322 325 336 337 331 332 335 336 337 331 332 335 336 337 331 332 335 336 337 331 332 335 336 339 331 312 313 314 315 321 322 323 324	Transportation Equipment Manufacturing Food Manufacturing Beverage and Tobacco Product Manufacturing Textile Mills Paper Manufacturing Petroleum and Coal Products Manufacturing Chemical Manufacturing Plastics and Rubber Products Manufacturing Nonmetallic Mineral Product Manufacturing Transportation Equipment Manufacturing Transportation Equipment Manufacturing Miscellaneous Manufacturing Food Manufacturing Beverage and Tobacco Product Manufacturing Wood Product Manufacturing Paper Manufacturing Paper Manufacturing Paties and Rubber Products Manufacturing Nonmetallic Mineral Product Manufacturing Primary Metal Manufacturing Primary Metal Manufacturing Primary Metal Manufacturing Fabricated Metal Product Manufacturing Transportation Equipment Manufacturing Food Manufacturing Food Manufacturing Food Manufacturing Food Manufacturing Food Manufacturing Transportation Equipment Manufacturing Transportation Equipment Manufacturing Transportation Equipment Manufacturing Food Manufacturing Beverage and Tobacco Product Manufacturing Textile Mills Textile Product Mills Apparel Manufacturing Paper Manufacturing Paper Manufacturing Paper Manufacturing Printing and Related Support Activities Petroleum and Coal Products Manufacturing	Production	51Y9041	Extrudng/Formng/Compctng Machine Operators	54	1 05 0 18 15 12 2 18 11 1 05 07 2 2 2 07 4 3 34 51 425 67 6 12 13 105 3 1 07 01 1 06 0 0 1 07 02 6 88 04 1 15 06 1 19 03 3 41 08 7 106 1 19 299 34 15 232 39 1 17 03 1 16 01 1 09 02 1 08 0 0 2 1 08 0 0 3 45 06 22 3 07 19 4 09 46

331								
لستتنسه	Primary Metal Manufacturing					10	2 3	3 2
332	Fabricated Metal Product Manufacturing					40	89	2 9
333	Machinery Manufacturing					21	47	2 3
334	Computer and Electronic Product Manufacturing					25	5 4	28
335	Electrical Equipment, Appliance, and Component Manufacturing					9	2	3
336	Transportation Equipment Manufacturing					45	10	3 4
337	Furniture and Related Product Manufacturing					5	1	13
339	Miscellaneous Manufacturing					13	29	27
311	Food Manufacturing					127	30 3	78
312	Beverage and Tobacco Product Manufacturing					22	5 2	10 3
313	Textile Mills					1	03	13
314	Textile Product Mills		İ			1	02	0.8
321	WoodProductManufacturing		l			3	0.6	06
322	Paper Manufacturing		ļ			8	19	21
323	Printing and Related Support Activities		İ			4	09	0.8
324	Petroleum and Coal Products Manufacturing					2	04	15
325	Chemical Manufacturing	Production	51Y9111	Packaging & Filling Machine Operators & Tenders	420	50	118	6
326	Plastics and Rubber Products Manufacturing					15	36	22
327	Nonmetallic Mineral Product Manufacturing					5	13	1 2
331	Primary Metal Manufacturing					3	06	06
332	Fabricated Metal Product Manufacturing					7	16	0.4
335	Electrical Equipment, Appliance, and Component Manufacturing					2	04	0.5
336	Transportation Equipment Manufacturing					2	04	01
337	Furniture and Related Product Manufacturing					1	0.3	04
339	Miscelianeous Manufacturing					7	16	11
311	Food Manufacturing					62	109	2
312	Beverage and Tobacco Product Manufacturing					2	03	05
313	Textile Mills					1	01	04
314	Textile Product Mills					1	01	04
315	Apparel Manufacturing					1	01	02
316	Leather and Allied Product Manufacturing					1.	02	21
321	WoodProductManufacturing					10	17	11
322	Paper Manufacturing					14	24	18
323	Printing and Related Support Activities					5	09	0.5
324	Petroleum and Coal Products Manufacturing					1	02	05
325	Chemical Manufacturing	Production	51Y9199	Production Workers, All Other	570	20	35	12
326	Plastics and Rubber Products Manufacturing					14	24	1
327	Nonmetallic Mineral Product Manufacturing					12	21	13
331	Primary Metal Manufacturing					10	17	12
332	Fabricated Metal Product Manufacturing					22	38	0.7
333	Machinery Manufacturing					17	29	67
334	Computer and Electronic Product Manufacturing					7	13	04
335	Electrical Equipment, Appliance, and Component Manufacturing					8	14	11
336	Transportation Equipment Manufacturing					27	48	09
337	Furniture and Related Product Manufacturing					4	07	05
339	Miscellaneous Manufacturing					16	28	14

MANUFACTURING INDUSTRIES FOR PRINCIPAL OCCUPAT	ONS IN T	HE NORTHEAST REGION	y na vie							
Fathwey	SOC Cade	SOC TRAIN	Average Annual Ich Operings	Annial Occupation Openings in Industry	2022 Percent of Occupation that is in this Industry	2022 Percent of Employment in this Jadustry that is this Occupation	Riodian Annusi	Education Fairy teres	Experience Entry Level	Trobbing Entry Earst
Manufacturing Production Process Development	1183051		93	6 1 1 2 2 2 2 1 7 7 4 3 3 3 20 6 5 5 2 8 8 2 2 3	66 1 06 19 26 25 08 71 45 29 28 11 68 57 21 89	08 09 12 08 13 1 16 13 12 13 12 13 12 11 11 11 11	\$90.892	Bachelor s degree	1 to 5 years	None
Logistics & inventory Control	11E5071	Transportation, Storage & Distribution Managers**	120	3 1 1 2 1 1 1	23 06 06 14 09 05 66	02 03 02 02 02 01 01	\$81 823	High school diploma or equivalent	More than 5 years	None
Manufacturing Production Process Development	1169041	Engineering Managers**	151	1 3 1 1 1 3 6 17 2	04 18 08 04 04 21 41 115 12 65	08 05 03 0.2 02 03 08 25 0.8	\$123,223	Bachelor's degree	More than 5 years	None
Logislics & Inventory Control	1169199	Managers, All Other (Incl. Logistics Analysts)**	1,469	1 1 6 1 3 3 4 6	01 01 04 01 02 02 03 04	01 09 05 01 01 02 03 02	\$99,701	High school diploma or equivalent	1 to 5 years	None
Logisiks & Inventory Cantrol	1351061	Logisticians**	101	1 2 1 1 4 1 11	13 05 23 09 14 36 05 106	01 0.2 0.5 0.1 02 06 03 11	\$65 953	Bachelor's degree	1 to 5 years	None
Logatiks & Inventory Control	1361111	Management Analysts (Incl. Logistics Analysts)**	956	2 1 2 6 1 9	02 01 02 06 01 09	03 0 01 05 03 05	\$86,330	Bachelor's degree	1 to 5 years	None
Manufacturing Production Process Development	15E1132	Software Developers, Applications**	812	1 2 1 6 28 1 9	01 02 01 07 35 01 11	0.1 0 2 0 0 5 2 8 0 3 0 6	\$87,544	Bachelor's degree	None	None
Manufacturing Production Process Development	15E1133	Software Developers, Systems Software**	467	2 50 14 1	05 108 3 02	0 2 5 6 1 0 1	\$97,363	Bachelor's degree	Mone	None
Manufacturing Production Process Development	1561199	Computer Occupations, All Other**	312	1 1 3 2	02 04 04 09 05 03	01 01 01 02 01 01	\$88 096	Bachelor s deg/ee	Nane	None
Manufacturing Production Process Development	17E2071	Electrical Engineers**	94	1 4 17 3 5	06 43 18 35 5	0.1 0.7 3.3 1.9 0.6	\$91 445	Bachelor's degree	None	None

Manufacturing Production Pro	ocess Development	17E2072	Electronics Engineers, exc Computer**	94	17	185	28	\$88 723	Bachelor's degree	None	None
	-				3 1 1 2 1 8	2 15 03 07 13 06 42	02 02 07 04 09 13 13				
Manufacturing Production Pro	Gess Development	1762112	industrial Engineers**	184	3 3 10 13 22 5 32 2	14 16 56, 69 122 25 176 12	08 11 09 16 3 18 28 08	\$77, \$2 6	Bachelor's degree	None	None
Manufacturing Production Fro	ocess Development	17E2141	Mechanical Engineers * *	257	1 1 4 4 1 2 16 32 16 5 31 1	04 03 17 15 02 07 62 123 63 2 119 02	03 07 06 07 01 05 11 33 18 17 22 01	\$78 333	Bachelor's degree	None	None
Manufacturing Production Pro	Kēss Development	17£2199	Engineers, All Other (including Robotics Engineers)**	173	1 1 4 1 3 6 8 2 11	04 03 22 03 18 32 45 09 61 03	01 04 04 01 02 04 07 04 06 01	\$89 765	Bachelor's degree	None	None
Menufacturing Production Pro	cess Development	17E3023	Electrical & Electronic Engineering Technicians**	89	1 3 20 2	09 33 222 28 2	02 05 34 13 02	\$60 196	Associate's degree	None	None
Manufacturing Production Pro	cess Development	17E3029	Engineering Techs, exc Drafters, All Other**	56	1 1 1 2 2 1 3	19 2 1 16 33 37 1 46	02 01 01 02 03 02 02	\$60 259	Associate s degree	None	None
Manufacturing Production Pro	sess Development	19F2O31	Chernists**	83	1 22	1 27	09 34	\$80 340	Bachelor's degree	None	None
Manufacturing Production Pro	Cess Development	19E4031	Chemical Technicians**	69	1 1 1 16	09 12 21 231 08	01 01 14 22 01	\$46 897	Associate's degree	None	ModerateEterm onEtheEjob training
Manufacturing Production Pro	cass Development	41E4013	Sales Reps, Whis/Mfg, Tech/SciProds**	489	7 2 8 19 2 2	14 04 17 39 05 04	0.8 01 07 17 07 07	\$56 304	Bachelor's degree	None	ModerateEterm onEtheEjob training
Manufacturing Production Pro	cess Development	4154012	Sales Reps/Whitesale/Mfg & Yech/Scatifc** Dispatchers**	1 625	16 10 2 3 2 10 8 20 2 11 11 11 5 33 23 10 5 11 8	1 06 01 02 01 06 05 12 01 07 07 07 07 03 2 14 06 03 07	11 52 15 3 21 24 23 44 12 14 2 2 9 14 21 23 09 16	\$59 725	High school diploma or equivalent	None	Moderatečterm ončíhečjob training
Logistics & Inventory Control		43E5032	Uspatciers**	207	5 4	19	1 2 0 4	\$42 520	High school diploma or equivalent	None	ModerateEterm onEtheEjob training

Logistics & Inventory Control	4385051	Production, Planning & Expediting Clerks**	201	1 1 1 1 2 3 5 5 3 1 1 2 8 7 7 7 2 12 2 3	03 05 03 1 03 13 06 05 09 08 15 1 26 11 15 07 06 04 11 09 A 08 34 1 35 11 11 1 58 12 08 07	\$46 716	High school diploma or equivalent	Hone	ModerateEterm onEtheRjob training
Logistics & inventory Control	4365071	Shipping Receiving & Traffic Clerks**	682	18 1 2 1 1 2 1 1 3 6 9 1 13 12 3 5 27 17 10 5 17 5	26	\$30,693	High school diploma or equivalent	None	ShortEterm onEtheEjob training
Maintenance, Installation & Repair	4951011	IstPLine Spvrs/Mgrs, Mechanics /installers**	330	5 1 1 2 1 3 2 1 2 1 2 3 3 3 1 1 1 4 1	16 05 03 07 03 03 05 07 1 06 05 06 05 07 1 09 03 08 04 03 02 02 03 11 04	\$70 566	High school diploma or equivalent	1 to S years	None
Maintenance, installation & Repair	4989041	Industrial Machinery Mechanics**	406	37 7 4 1 6 14 2 5	91 24 17 35 09 38 03 13 15 14 34 37 05 05 12 42 53 27 34 21 17 16 38 4 45 11 5 19 11 05 06 08 49 13 06 06 06 06	556 135	High school diploma or equivalent	None	LongEterm onEtheEjob training
Maintenance, Installation & Repair	49E9043	Maintenance Workers, Machinery**	91	10 1 1 2 3 1 4	111 08 13 07 16 17 22 06 5 09 08 0.7 42 06 6 1 23 06 4 11 77 05 2 02 15 02 23 07 1 03	\$47.703	High school diploma or equivalent	None	ModerateEterm onEtheEjob training
	1			1	13 01				

Production	5163093	Food Cooking Machine Operators & Tenders ComputerPControlled Machine Tool Operators**	53	39 12 11 104 49	74 3 4 5 4 39 3 18 4	17 12 18 42 29	\$25 038 \$37 203	High school diploma or equivalent High school diploma or equivalent	Less than 1 year	ShortEterm onEtheEjob training ModerateEterm onEtheEjob training
Production	5163092	Food Batchmakers	150	3 3 32 5 10 119 2	18 14 168 25 51 793	06 13 35 21 3 56	\$27,699	High school diploma or equivalent	Less than 1 year	ShortEterm onEtheEjob training
Production	5162099	Assemblers & Fabricators, All Other**	192	2 6 1 3 2 9	13 33 07 16 31 45	03 26 03 08 08 08	\$22 106	High school diploma or equivalent	None	ModerateEterm onEtheEjob training
Production	5162092	Team Assemblers	1 322	33 4 3 1 44 8 5 3 16 48 16 48 9 97 132 48 50 268	25 03 02 01 33 06 04 02 12 36 12 07 73 10 36 38 203	19 16 29 38 91 19 1 19 1 19 1 18 65 32 22 53 107 41 128 151 99	\$24 913	High school diploma or equivalent	None	ModerateEterm onEtheEjob trzining
Production	51€2041	Structural Metal Fabricators & Fitters	87	43 11 2 10 1 5	49 1 12 7 2 6 11 8 0 6 5 7	28 11 07 07 01 09	\$37 088	High school diploma or equivalent	None	ModerateEterm onEtheEjob training
Production	51E2022	Electric/Electronic Equipment Assemblers**	88	1 5 40 15 7	06 61 458 175 8	01 11 89 101 1	\$27,642	High school diploma or equivalent	None	ShortEterm onEthrEjob training
Preduction	5161011	istPline Spyrs/Mgrs, Prod & Operating Workers**	292	23 3 2 2 1 7 6 8 3 14 13 7 8 32 17 9 5 21 7	78 09 07 07 03 25 22 29 09 49 45 23 28 111 57 31	32 28 44 43 3 37 38 39 51 39 44 33 45 43 33 19 32 29 41 35	\$56 877	Postsecondary nonEdegree award	1 to 5 years	None
Maintenance, Installation & Repair	4969071	General Maintenance & Repair Workers**	909	5 5 2 1 11 8 5 10 13 8 4 3 11 3 4 23	05 05 02 01 12 09 05 11 14 09 04 03 12 03	17 22 07 15 24 23 19 44 14 13 07 16 12 11	\$41,111	High school diploma or equivalent	None	ModerateEterm onEtheEjob training

Production	51E4031	Cutting, Punching & Press Machine Operators	80	6 5 25 8 2 2 10 2 2 2 2	76 59 315 95 25 31 129 28 29	2 2 2 8 3 6 1 6 0 4 1 6 1 5 1 3 0 9 0 4	\$27,777	High school diploma or equivalent	None	ModerateEterm onEtheEjob traming
Production	51E4033	Urind/Polish Machine Tool Setters & Operators	57	1 7 22 10 1 7 3	15 12 388 176 18 118	02 21 16 11 04 05	\$32 119	High school diploma or equivalent	None	ModerateEterm onEtheEjob training
Production	5164041	Machinists**	649	12 228 108 19 10 78 3	0.1 01 01 02 07 15 07 19 35 1 16 12 05	0 03 01 05 01 1 04 11 08 22 102 7 14 22 36 0.6	\$37,522	High school diplomà or equivalent	None	LongEterm onEtheEjisb training
Production	\$1E4081	Multiple Machine Tool Setters & Operators**	58	6 3 16 9 1 3 12 2	10 1 5 5 27 16 3 18 5 6 20 6 26 5 5	13 11 13 12 01 13 11 05	\$39,952	High school diploma or equivalent	None	Moderatečterm ončthečjob training
Production	5164121	Welders, Cutters, Solderers & Brazers**	262	1 1 3 5 64 35 4 3 3 3 2	03 02 1 19 243 132 16 11 125 09	03 01 09 2 62 49 05 13 33	\$35 479	High school diploma or equivalent	Less than 1 year	ModerateEterm onEtheEjob training
Production	5164122	Weiding/Soldering/Brazing Machine Sesters & Operators**	92	1 27 18	11 291 20 12 32 27 1.8	02 12 13 01 0.6 12 03	\$29,783	High sthool d:ploma or equivalent	None	ModerateEterm onEtheEjob training
Production	5185112	Printing Press Operators & Job Printers**	141	1 1 12 78 4	06 05 85 555 3	11 1 42 219 09	\$40,042	High school diploma or equivalent	None	ModerateEterm onEtheEjob training
Manufacturing Production Process Development	5158031	Chemical Plant & System Operators**	52	1 2 48	17 34 915	11.	\$55 723	High school diploms or equivalent	Nane	LongEterm onEtheEjob training
Production	5169011	Chemical Equipment Operators/Tenders	118	1 2 3 94 5 1	1 2 25 793 44 11 09	0 03 13 56 04 02 0	\$45,901			
Production	5119023	Mix/Blend Machine Setters, Operators & Tenders	757	18 2 1 2 4 51 7 13 1 1 6	15 18 05 2 3 425 6 105 07 06 07	12 11 07 07 34 63 12 3 01 0	\$34 186	High school diploma or equivalent	None	ModerateEterm onEtheEjob training
				1	15 19	06	i			

Moderate Bern on Ethe Fjob Training	ModerateSem onStheEjob Traning	Moderatelitern enlitheljob Laming	Moderatetterm ontibetjob training
None	None	None	None
High school diploms or equivalent	traliculus or equivalents	iliĝi school diploma or equivalent	Mgh school diploma or equivalent
\$35,023	\$34.512	\$23.403	531,298
64 19 79 14 11 17 03 11 17 03 11 10 03 11 09 02 13 45 06		30.3 5.2 0.3 0.3 1.0 0.0 0.0 0.0 0.0 0.0 0.0 0.0 0.0 0.0	62 109 2 1 0.0 0.65 1 0.1 0.4 1 0.1 0.4 1 0.1 0.2 1 0.1 0.2 10 1.7 1.1 10 1.7 1.1 14 2.4 1.8 16 2.4 1.1 17 2.4 1.1 10 1.7 1.2 10 1.7 1.2 11 2.4 1.1 12 2.5 0.7 12 3.8 0.7 17 1.3 0.4 18 1.4 1.1 27 4.8 0.9 4 2.8 1.4 16 2.8 1.4 27 4.8 0.9 4 2.8 1.4 4 2.8 1.4 4 2.8 1.4 4
Extradra_frormra_f/Competing Machine Operators	Inspectors, Testers, Socies & Weighers	Packaging & Filling Matchine Operators & Tenders	Pioduction Worker, All Other
5159041	5,159061	5169111	51E9159
Production	Manufacturing Production Process Development	Production	Production

au.	ANSPORTATION, DISTRIBUTION &	LOGISTICS						
	DUSTRIES FOR PRINCIPAL OCCUPATIONS IN TH							
HAICS	DESCRIPTION	Pathney	SOC Code	SOC Title	Averago Annual lob Openings	Assual Occupational Openings in Industry	2022 Percent of occupation	2022 Parcent of Industry
423	Merchant Wholesalers, Durable Goods		Socione	300 1100	opening)	5	5 9	0:
424	Merchant Wholesalers, Nondurable Goods	Logistics Planning and Management Services	1103061	Purchasing Managers**	78	4	4 6	0.2
425	Wholesale Electronic Markets and Agents and Brokers					1	13	0 1
423	Merchant Wholesalers, Durable Goods			L		10	6 2 8,6	
424	Merchant Wholesalers, Nondurable Goods Wholesale Electronic Markets and Agents and Brokers	-				10	14	01
481	Air Transportation	-				3	22	06
482	Rail Transportation					5	3.8	19
483	Water Transportation	Warehousing and Distribution Center Operations	1103071	Transportation, Storage & Distribution Managers**	120	1	0.5	07
484	Truck Transportation				ļ	12	10	0.7
485 488	Transit and Ground Passenger Transportation Support Activities for Transportation					1 6	12 52	0.3
492	Couriers and Messengers	1				4	31	0.0
493	Warehousing and Storage	1				11	9 1	13
424	Merchant Wholesalers, Nondurable Goods	Health, Safety and Environmental Management	1301041	Compliance Officers**	94	1	1	0 1
424	Merchant Wholesalers Nondurable Goods	Health, Salety and Living Minner management	1301041	Confinence Colfeets.	71	1	1	0 1
423	Merchant Wholesalers, Durable Goods					4	3 6	0.2
424	Merchant Wholesalers, Nondurable Goods Wholesale Electronic Markets and Agents and Brokers	1			1	1	2.3	0.2
481	Air Transportation	1		l		1	0.6	02
484	Truck Transportation	Logistics Planning and Management Services	1301081	togisticians**	101	1	1 2	0 1
488	Support Activities for Transportation	A Company of the Comp				2	1 6	0.3
492	Couriers and Messengers	****				1	0.5	01
493 423	Warehousing and Storage Merchant Wholesalers, Durable Goods		ļ			3	2 1 1 8	0.4
424	Merchant Wholesalers, Durable Goods Merchant Wholesalers, Nondurable Goods	1				1	05	0.1
425	Wholesale Electronic Markets and Agents and Brokers	Warehousing and Distribution Center Operations	1702112	Industrial Engineers (Supply Chain Engineer)	184	1	03	0.1
492	Couriers and Messengers					1	0.3	0 2
493	Warehousing and Storage					1	0.7	0 2
423 425	Merchant Wholesalers, Durable Goods Wholesale Electronic Markets and Agents and Brokers	Transportation Systems/Infrastructure Planning, Mgt. an	1703023	Electrical & Electronic Engineering Technicians**	89	5 1	5 2	03
423	Merchant Wholesalers Durable Goods					27	2.5	13
424	Merchant Wholesalers, Nondurable Goods					17	16	1 2
425	Wholesale Electronic Markets and Agents and Brokers					9	0.8	1 2
481	Air Transportation]			7	0.6	2 3
482	Rail Transportation Truck Transportation	Logistics Planning and Management Services	4301011	istNi.ine Supvrs/Mgrs, Office & Adm Support Wkrs**	1,086	1 7	0.1	0.6
484	Transit and Ground Passenger Transportation					2	0.2	0.6
488	Support Activities for Transportation					11	1	23
492	Couriers and Messengers					7	0.6	2 1
493	Warehousing and Storage					8	07	1 3
481 483	Air Transportation					38	58 2	17 2
485	Water Transportation Transit and Ground Passenger Transportation	Sales and Service	4304181	Reservation/Trans Ticket Agents & Travel Clerks	65	1	0.9	15
487	Scenic and Sightseeing Transportation			•		1	1	3 9
488	Support Activities for Transportation					3:	4 9	0.9
424	Merchant Wholesalers, Nondurable Goods					1	0.4	٥
425	Wholesale Electronic Markets and Agents and Brokers				1	1	03	9
481 482	Air Transportation Rail Transportation				}	21	9.5	2 1 0.1
483	Water Transportation	Sales and Service	4305011	Cargo & Freight Agents (Route Planners)	226	3	1 2	15
484	Truck Transportation				Ì	19	8 3	0.5
488	Support Activities for Transportation					144	63 6	B 4
492	Couriers and Messengers	•			ļ	17	76	14
493 423	Warehousing and Storage Merchant Wholesalers, Durable Goods					5	21	0.2
424	Merchant Wholesalers, Nondurable Goods			J	ł	4	19	0.2
425	Wholesale Electronic Markets and Agents and Brokers			-	į	1	0.4	0.1
481	Air Transportation				[2	8.0	0.4
482 484	Rall Transportation Truck Transportation	Transportation Operations	4305032	Dispatchers**	207	37	17 9	14
484	Transit and Ground Passenger Transportation	İ			ŀ	16	78	3 2
488	Support Activities for Transportation					16	79	2 4
492	Couriers and Messengers				į	6	3 1	13
493	Warehousing and Storage				[2	1.2	0 3
42 423	Wholesale Trade Merchant Wholesalers, Durable Goods	1		İ	}	17	8.3	0.4
424	Merchant Wholesalers, Durable Goods Merchant Wholesalers, Nondurable Goods				ŀ	5	3 5	0.4
425	Wholesale Electronic Markets and Agents and Brokers	İ				2	1 2	0.3
481	Air Transportation	Warehousing and Distribution Center Operations	4305061	Production, Planning, & Expediting Clerks**	201	1	0.6	0 4
484	Truck Transportation					1	07	0.1
488	Support Activities for Transportation				-	3	14	0.6
492 493	Couriers and Messengers Warehousing and Storage				-	1 4	21	03
493	Merchant Wholesalers, Durable Goods					92	13 5	3 2
424	Merchant Wholesalers Nondurable Goods				ŀ	53	78	27
425	Wholesale Electronic Markets and Agents and Brokers				į	18	2 7	17
481	Air Transportation					1	01	0 2
483	Water Transportation	Warehousing and Distribution Center Operations	4305071	Shipping, Receiving, & Traffic Clerks**	682	1	01	0.5
484 488	Truck Transportation Support Activities for Transportation				-	12	18	0.4
		'	ı	ı	L			

1				1)			34 5 72
1	492	Couriers and Messengers Warnhousing and Storage					
1. 1. 1. 1. 1. 1. 1. 1.							1 07 0
10 September 10	ļ		Enclish and Markin Equipment Maintenance	4903011	Aircraft Mechanics & Service Technicums	91	
10	488	Support Activities for Transportation	гасноу ано мооне сцоринен маниеньное	4203012	Parent meeting a service recinic—		
20 Ministration Chapter (Dayler Label College Coll	492	Couriers and Messengers					
1						445	
March Marc			Facility and Mobile Equipment Maintenance	4903021	Automotive Body & Related Repairers	165	
Machine Ministry Responsibility 1							
100 100	\rightarrow						
Mathematical Continues Mathematical Contin	-						2 0.3 0.2
18 18 18 18 18 18 18 18	-		# # # # # # # # # # # # # # # # # # #	4007037	Sutamatus Candas Tashalainas & Machanier##	667	3 0.5 0.2
March State Stat	485	Transit and Ground Passenger Transportation	Facility and Mobile Equipment Maintenance	4903023	Waterikeriake belaice technicists of strectionics	QO,	
Machane Waters (prefer beion Machane Waters) (prefer beion	488	Support Activities for Transportation					
Marchet Wilderstein, Goldan's Golds							
Market Wilstander, Normanic Roberts (1998) 24 32 32 32 32 32 32 32							
1.00 1.00							J
March Statementation	1						
Table Tabl	1						
A	!					107	2 09 12
	-		Facility and Mobile Equipment Maintenance	4903031	ans at Linck Wectsauttz at Diesei Fuß Strectaustz	197	
A							
Fig. Control	488	Support Activities for Transportation					
Transportation							
Facility and Machine For Impropriation Facility and Machine Educational Adeletions Facility and Machine Educational Adeletions Facility and Machine Educational Adeletions Facility and Machine Educational Adeletions Facility and Machine Educational Adeletions Facility and Machine Educational Adeletions Facility and Machine Educational Adeletions Facility and Machine Educational Adeletion Facility and Machine Educational Adeletion Facility and Machine Educational Adeletion Facility and Machine Educational Adeletion Facility and Machine Educational Adeletion Facility and Machine Educational Adeletion Facility and Machine Educational Adeletion Facility and Machine Educational Adeletion Facility and Machine Educational Adeletion Facility and Machine Educational Adeletion Facility and Machine Educational Adeletion Facility and Machine Educational Adeletion Facility and Machine Educational Adeletion Facility and Faci							
Continue C	-		Facility and Mobile Equipment Maintenance	4903043	Rail Car Repairers	52	
Color Properties Properti							
Comment with distinction Control Goods			Facility and Mobile Equipment Maintenance	4903093	Tire Repairers & Changers	99	
Text	-						
Paper	-						4 15 04
1	425	Wholesale Electronic Markets and Agents and Brokers	Missehousing and Distribution Centus Generations	5101011	1stNiuse Sunus / Mars Groot/Suerating Workers**	292	
1 1 2 3 4 5	486	Pipeline Transportation	Warehousing and distribution center Operations	3101011	Titlemesoballing Strong obsideing violeties	230	
Marchane Willowaters, Demonstrate Goods 2,0 97 0.0	488	Support Activities for Transportation					
Metaban Windowskie Customs Parkets and Agents and Bookes							
1	-						
An Transportation	_						
Math Support Addition for Transportation Warehousing and Distribution Center Operations Substitute Support Addition for Transportation Substitute Support Addition for Transportation Substitute Support Addition for Transportation Substitute Support Addition for Transportation Transportati							
Seption Analysis for Pransportation Seption Analysis of Pransportation Seption Analysis of Pransportation Seption Analysis of Pransportation Seption Analysis of Pransportation Seption Analysis of Seption Analysis o	704	711 11013901102011	Warehousing and Distribution Center Operations	5301021	1stNiLine Supvrs/Mgrs, Helpers & Laborers	232	11 10 00
1 1 1 2 3 3 3 3 3 3 3 3 3	484	Truck Transportation				l	111 49 49
Mechanis Mindesters Duralise Goods							
A	488	Support Activities for Transportation					8 35 09 22 96 36
1	488 492 493	Support Activities for Transportation Couriers and Messengers Warehousing and Storage					8 35 09 22 96 36 32 137 32
AFT A Transportation	488 492 493 42	Support Activities for Transportation Couriers and Messengers Warehousing and Storage Wholesale Trade					8 35 09 22 96 36 32 137 32 18 145 05
ABI Air Transportation	488 492 493 42 423	Support Activities for Transportation Couriers and Messengers Warehousing and Storage Wholesale Trade Merchant Wholesalers Durable Goods					8 35 09 22 96 36 32 137 32 18 145 05 6 47 03
10	488 492 493 42 423 424	Support Activities for Transportation Couriers and Messengers Warehousing and Storage Wholesale Trade Merchant Wholesalers Durable Goods Merchant Wholesalers, Nondurable Goods					8 35 09 22 96 36 32 137 32 18 145 05 6 47 03 11 8.9 09
State State Support Activities for Transportation Support Activities for Transportation Support Activities for Transportation Support Activities for Transportation Support Activities for Transportation Support Activities for Transportation Tra	488 492 493 42 423 424 425	Support Activities for Transportation Couriers and Messengers Warehousing and Storage Wholesale Trade Marchant Wholesalers Durable Goods Merchant Wholesalers, Nondurable Goods Wholesale Electronic Markets and Agents and Brokers					8 35 09 22 96 36 32 137 32 18 145 05 6 47 03 11 8.9 09 1 1 1 02
See Support Activities for Transportation See	488 492 493 42 423 424 425 481	Support Activities for Transportation Couriers and Messengers Warehousing and Storage Wholesale Trade Merchant Wholesalers Durable Goods Merchant Wholesalers, Nondurable Goods Wholesale Electronic Markets and Agents and Brokers Air Transportation	Warehousing and Distribution Center Operations			122	8 35 09 22 96 36 32 137 32 18 145 05 6 47 03 11 8,9 09 1 1 0 02 1 0 9 0.5 2 1 4 1 4
April Apri	488 492 493 42 423 424 425 481	Support Activities for Transportation Couriers and Messengers Warehousing and Storage Wholesale Trade Merchant Wholesalers Durable Goods Merchant Wholesalers, Nondurable Goods Wholesale Electronic Markets and Agents and Brokers Air Transportation Rail Transportation	Warehousing and Distribution Center Operations			122	8 35 09 22 96 36 32 137 32 18 145 05 6 47 03 11 8.9 09 1 1 1 02 1 09 0.5 2 14 14 18 146 22
All Air Transportation Transportat	488 492 493 42 423 424 425 481 482 484 485	Support Activities for Transportation Couriers and Messengers Warehousing and Storage Wholesale Trade Merchant Wholesalers Durable Goods Merchant Wholesalers, Nondurable Goods Wholesale Electronic Markets and Agents and Brokers Air Transportation Truck Transportation Truck Transportation Transit and Ground Passenger Transportation	Warehousing and Distribution Center Operations			122	8 35 09 22 96 36 32 137 32 18 145 05 6 47 03 11 8.9 09 1 1 1 02 1 09 0.5 2 1 4 14 18 146 22 6 46 19
All Air Transportation	488 492 493 42 423 424 425 481 482 484 485 488	Support Activities for Transportation Couriers and Messengers Warehousing and Storage Wholesale Trade Merchant Wholesalers Durable Goods Merchant Wholesalers, Nondurable Goods Wholesale Electronic Markets and Agents and Brokers Air Transportation Rail Transportation Transt and Ground Passenger Transportation Support Activities for Transportation	Warehousing and Distribution Center Operations			122	8 35 09 22 96 36 32 137 32 18 145 05 6 47 03 11 8.9 09 1 1 1 09 0.5 2 14 14 18 14 5 22 6 4 6 19 5 4 1 13
Main Main	488 492 493 42 423 424 425 481 482 484 485 488 492	Support Activities for Transportation Couriers and Messengers Warehousing and Storage Wholesale Trade Merchant Wholesalers Durable Goods Merchant Wholesalers, Nondurable Goods Wholesale Electronic Markets and Agents and Brokers Air Transportation Rail Transportation Truck Transportation Transt and Ground Passenger Transportation Support Activities for Transportation Coursers and Messengers	Warehousing and Distribution Center Operations			122	8 35 09 22 96 36 32 137 32 18 145 05 6 47 03 11 8.9 09 1 1 1 02 1 09 0.5 2 14 14 18 146 22 6 46 19 5 41 13 6 46 2
Ali Transportation	488 492 493 42 423 424 425 481 482 484 485 488 492	Support Activities for Transportation Couriers and Messengers Warehousing and Storage Wholesale Trade Merchant Wholesalers Durable Goods Merchant Wholesalers, Nondurable Goods Wholesale Electronic Markets and Agents and Brokers Alt Transportation Rail Transportation Truck Transportation Transt and Ground Passenger Transportation Support Activities for Transportation Couriers and Messengers Warehousing and Storage	Warehousing and Distribution Center Operations	5301031	1stNLineSupws/Mgrs, Trans Machine Operators**		8 35 09 22 96 36 32 137 32 18 145 05 6 47 03 11 8.9 09 1 1 1 02 1 09 0.5 2 14 14 18 146 22 6 46 19 5 41 13 6 46 2
Support Activities for Transportation Transportation	488 492 493 42 423 424 425 481 482 484 485 488 492 493 481	Support Activities for Transportation Couriers and Messengers Warehousing and Storage Wholesale Trade Merchant Wholesalers Durable Goods Merchant Wholesalers, Nondurable Goods Wholesale Electronic Markets and Agents and Brokers Air Transportation Rail Transportation Truck Transportation Transit and Ground Passenger Transportation Support Activities for Transportation Couriers and Messengers Warehousing and Storage Air Transportation		5301031	1stNLineSupws/Mgrs, Trans Machine Operators**		8 35 09 22 96 36 32 137 32 18 145 05 6 47 03 11 8.9 09 1 1 1 09 0.5 2 1 4 1 14 18 146 22 6 46 19 5 41 13 6 46 2 6 47 13 231 865 132
Scene and Sightseeing Transportation 196 5 2 8 16 4	488 492 493 42 423 424 425 481 482 484 485 488 492 493 481 488	Support Activities for Transportation Couriers and Messengers Warehousing and Storage Wholesale Trade Merchant Wholesalers Durable Goods Merchant Wholesalers, Nondurable Goods Wholesale Electronic Markets and Agents and Brokers Air Transportation Track Transportation Transit and Ground Passenger Transportation Support Activities for Transportation Couriers and Messengers Air Transportation Arransportation Couriers and Messengers Air Transportation Support Activities for Transportation Support Activities for Transportation	Transportation Operations	5301031	IstNLineSupvrs/Mgrs, Trans Machine Operators** Afrline Pilots, Copilots, Flight Engineers	267	8 35 09 22 96 36 32 137 32 18 47 03 11 8.9 09 1 1 1 02 1 09 0.5 2 1 4 1 14 18 14 6 22 6 4 6 19 5 4 1 13 6 4 6 2 6 4 7 13 231 86.5 132
Scena and Sightseeing Transportation 5 28 164	488 492 493 42 423 424 425 481 482 484 485 488 492 493 481 488	Support Activities for Transportation Couriers and Messengers Warehousing and Storage Wholesale Trade Merchant Wholesalers Durable Goods Merchant Wholesalers, Nondurable Goods Wholesale Electronic Markets and Agents and Brokers Air Transportation Rail Transportation Transt and Ground Passenger Transportation Support Activities for Transportation Couriers and Messengers Warehousing and Storage Air Transportation Support Activities for Transportation Support Activities for Transportation Air Transportation August Storage Air Transportation Air Transportation	Transportation Operations	5301031	IstNLineSupvrs/Mgrs, Trans Machine Operators** Afrline Pilots, Copilots, Flight Engineers	267	8 35 09 22 96 36 32 137 32 18 145 05 6 47 03 11 8,9 09 1 1 1 09 0.5 2 14 14 118 146 22 6 46 19 5 41 13 6 46 2 6 47 13 231 86.5 132 3 17 01 285 98.2 191
Merchant Wholesalers Durable Goods	488 492 493 42 423 424 425 481 482 484 485 488 492 493 481 488 481 488	Support Activities for Transportation Couriers and Messengers Warehousing and Storage Wholesale Trade Merchant Wholesalers Durable Goods Merchant Wholesalers, Nondurable Goods Wholesale Electronic Markets and Agents and Brokers Air Transportation Rail Transportation Truck Transportation Truck Transportation Support Activities for Transportation Couriers and Messengers Warehousing and Storage Air Transportation Support Activities for Transportation Air Transportation Support Activities for Transportation Support Activities for Transportation Air Transportation Support Activities for Transportation Air Transportation Support Activities for Transportation Transit and Ground Passenger Transportation	Transportation Operations Transportation Operations	5301031 5302011 5302031	1stNLineSupvrs/Mgrs, Trans Machine Operators** Afrline Pilots, Copilots, Flight Engineers Flight Attendants	267 290	8 35 09 22 96 36 32 137 32 18 145 05 6 47 03 11 8.9 09 1 1 1 09 0.5 2 14 14 18 146 22 6 46 19 5 41 13 6 46 2 6 47 13 231 66.5 132 3 12 01 285 98.2 191 1 05 01 83 423 151
Merchant Wholesalers Nondurable Goods Wholesale Electronic Markets and Agents and Brokers	488 492 493 42 423 424 425 481 482 484 485 488 492 493 481 488 481 488	Support Activities for Transportation Couriers and Messengers Warehousing and Storage Wholesale Trade Merchant Wholesalers Durable Goods Merchant Wholesalers, Nondurable Goods Wholesale Electronic Markets and Agents and Brokers Air Transportation Track Transportation Track Transportation Transit and Ground Passenger Transportation Support Activities for Transportation Couriers and Messengers Warehousing and Storage Air Transportation Air Transportation Air Transportation Support Activities for Transportation Air Transportation Support Activities for Transportation Transit and Ground Passenger Transportation Scenic and Sightseeing Transportation Scenic and Sightseeing Transportation	Transportation Operations Transportation Operations Transportation Operations	5301031 5302011 5302031 5303021	1stNlineSupvrs/Mgrs, Trans Machine Operators** Arrine Pilots, Copilots, Flight Engineers Flight Attendants Bus Drivers, Transit & Intercity	267 290 196	8 35 09 22 96 36 32 137 32 18 145 05 6 47 03 11 8.9 09 1 1 1 09 0.5 2 14 14 18 146 22 6 46 19 5 41 13 6 46 2 6 47 13 231 86.5 132 3 12 01 285 98.2 191 1 05 01 83 423 151
1,270 1,27	488 492 493 42 423 424 425 481 482 484 485 481 488 481 485	Support Activities for Transportation Couriers and Messengers Warehousing and Storage Wholesale Trade Merchant Wholesalers Durable Goods Merchant Wholesalers, Nondurable Goods Wholesale Electronic Markets and Agents and Brokers Air Transportation Track Transportation Transit and Ground Passenger Transportation Support Activities for Transportation Couriers and Messengers Warehousing and Storage Air Transportation Support Activities for Transportation Support Activities for Transportation Support Activities for Transportation Transit and Ground Passenger Transportation Support Activities for Transportation Transit and Ground Passenger Transportation Scene and Sightseeing Transportation Transit and Ground Passenger Transportation	Transportation Operations Transportation Operations Transportation Operations	5301031 5302011 5302031 5303021	1stNlineSupvrs/Mgrs, Trans Machine Operators** Arrine Pilots, Copilots, Flight Engineers Flight Attendants Bus Drivers, Transit & Intercity	267 290 196	8 35 09 22 96 36 32 137 32 18 47 03 11 8.9 09 1 1 1 02 1 09 0.5 2 1 4 14 18 14 5 22 6 4 6 19 5 4 1 13 6 4 6 2 6 4 7 13 231 86.5 132 3 12 01 285 98.2 191 1 05 01 83 423 151 5 28 164
Add Truck Transportation Transport	488 492 493 42 423 424 425 481 482 484 485 492 493 481 488 481 488 481 488 481 488	Support Activities for Transportation Couriers and Messengers Warehousing and Storage Wholesale Trade Merchant Wholesalers Durable Goods Merchant Wholesalers, Nondurable Goods Wholesale Electronic Markets and Agents and Brokers Air Transportation Rail Transportation Truck Transportation Truck Transportation Transt and Ground Passenger Transportation Support Activities for Transportation Couriers and Messengers Warehousing and Storage Air Transportation Support Activities for Transportation Air Transportation Support Activities for Transportation Transit and Ground Passenger Transportation Support Activities for Transportation Transit and Ground Passenger Transportation Transit and Ground Passenger Transportation Transit and Ground Passenger Transportation Merchant Wholesalers Durable Goods	Transportation Operations Transportation Operations Transportation Operations	5301031 5302011 5302031 5303021	1stNlineSupvrs/Mgrs, Trans Machine Operators** Arrine Pilots, Copilots, Flight Engineers Flight Attendants Bus Drivers, Transit & Intercity	267 290 196	8 35 09 22 96 36 32 137 32 18 145 05 6 47 03 11 8.9 09 1 1 1 09 0.5 2 14 14 18 146 22 6 46 19 5 41 13 6 46 2 6 47 13 231 86.5 132 231 86.5 132 231 98.2 191 1 05 01 285 98.2 191 1 05 01 283 423 151 5 28 164 189 41 241
1,270 1 0 28	488 492 493 424 423 424 425 481 482 483 485 488 481 488 481 488 485 487 487 487 487 487	Support Activities for Transportation Couriers and Messengers Warehousing and Storage Wholesale Trade Merchant Wholesalers Durable Goods Merchant Wholesalers, Nondurable Goods Wholesale Electronic Markets and Agents and Brokers Air Transportation Rail Transportation Truck Transportation Truck Transportation Support Activities for Transportation Couriers and Messengers Warehousing and Storage Air Transportation Support Activities for Transportation Support Activities for Transportation Transit and Ground Passenger Transportation Support Activities for Transportation Support Activities for Transportation Transit and Ground Passenger Transportation Transit and Ground Passenger Transportation Transit and Ground Passenger Transportation Merchant Wholesalers Durable Goods Merchant Wholesalers Nundurable Goods	Transportation Operations Transportation Operations Transportation Operations	5301031 5302011 5302031 5303021	1stNlineSupvrs/Mgrs, Trans Machine Operators** Arrine Pilots, Copilots, Flight Engineers Flight Attendants Bus Drivers, Transit & Intercity	267 290 196	8 35 09 22 96 36 32 137 32 18 145 05 6 47 03 11 8.9 09 1 1 1 09 0.5 2 14 14 18 146 22 6 46 19 5 41 13 6 46 2 6 47 13 231 86.5 13.2 3 12 01 285 98.2 191 1 05 01 83 423 151 5 28 164 189 412 411 44 3.2 2
Support Activities for Transportation 39 31 85	488 492 493 42 423 424 425 481 482 483 484 485 481 488 481 488 481 482 483 484 484 485 487 487 483 484 485	Support Activities for Transportation Couriers and Messengers Warehousing and Storage Wholesale Trade Merchant Wholesalers Durable Goods Merchant Wholesalers, Nondurable Goods Wholesale Electronic Markets and Agents and Brokers Air Transportation Rail Transportation Truck Transportation Truck Transportation Support Activities for Transportation Couriers and Messengers Warehousing and Storage Air Transportation Support Activities for Transportation Air Transportation Support Activities for Transportation Support Activities for Transportation Air Transportation Transit and Ground Passenger Transportation Transit and Ground Passenger Transportation Transit and Ground Passenger Transportation Transit and Ground Passenger Transportation Transit and Ground Passenger Transportation Merchant Wholesalers Durable Goods Merchant Wholesalers Durable Goods Wholesale Electronic Markets and Agents and Brokers	Transportation Operations Transportation Operations Transportation Operations Transportation Operations	5301031 5302031 5302031 5303022	IstNLineSupvrs/Mgrs, Trans Machine Operators** Airline Pilots, Copilots, Flight Engineers Flight Attendants Bus Drivers, Transit & Intercity School Bus Drivers	267 290 196 459	8 35 09 22 96 36 32 137 32 18 145 05 6 47 03 11 8,9 09 1 1 1 09 0.5 2 14 14 18 146 22 6 46 19 5 41 13 6 46 2 6 47 13 231 86.5 132 3 17 01 285 98.2 191 1 05 01 285 98.2 191 1 05 01 285 98.2 191 1 05 01 285 98.2 191 1 05 01 286 98.2 191 1 05 01 286 98.2 191 1 05 01 287 98.2 191 1 05 01 288 98.2 191 1 05 01 288 98.2 191 1 05 01 289 42 3 151 5 28 164 189 41 2 411 41 32 2 100 79 73 6 05 08
Warehousing and Storage 28 2 2 5 3	488 492 493 424 423 424 425 481 482 485 488 492 481 488 481 488 481 488 481 488 481 488 481 488 481 482 482 482 483 484 485 486 481 481 482 483 484 484 485 486 486 486 486 486 486 486 486 486 486	Support Activities for Transportation Couriers and Messengers Warehousing and Storage Wholesale Trade Merchant Wholesalers Durable Goods Merchant Wholesalers, Nondurable Goods Wholesale Electronic Markets and Agents and Brokers Air Transportation Track Transportation Track Transportation Track Transportation Transit and Ground Passenger Transportation Support Activities for Transportation Couriers and Messengers Warehousing and Storage Air Transportation Air Transportation Support Activities for Transportation Air Transportation Support Activities for Transportation Transit and Ground Passenger Transportation Scenic and Sightseeing Transportation Transit and Ground Passenger Transportation Merchant Wholesalers Durable Goods Merchant Wholesalers Nondurable Goods Wholesale Electronic Markets and Agents and Brokers Truck Transportation	Transportation Operations Transportation Operations Transportation Operations Transportation Operations	5301031 5302031 5302031 5303022	IstNLineSupvrs/Mgrs, Trans Machine Operators** Airline Pilots, Copilots, Flight Engineers Flight Attendants Bus Drivers, Transit & Intercity School Bus Drivers	267 290 196 459	8 35 09 22 96 36 32 137 32 18 145 05 6 47 03 11 8.9 09 1 1 1 02 1 09 0.5 2 1 4 14 18 146 22 6 46 19 5 41 13 6 46 2 6 46 2 6 47 13 231 86.5 132 3 12 01 285 98.2 191 285 98.2 191 1 05 01 83 42 3 151 5 28 164 188 41 2 41 1 41 32 2 100 79 73 6 05 08 588 46.3 597
Merchant Wholesalers, Durable Goods 58 8 4 25	488 492 493 424 425 481 482 484 485 488 481 488 481 488 481 488 481 482 483 484 484 485 484 486 487 488	Support Activities for Transportation Couriers and Messengers Warehousing and Storage Wholesale Trade Merchant Wholesalers Durable Goods Merchant Wholesalers, Nondurable Goods Wholesale Electronic Markets and Agents and Brokers Air Transportation Rail Transportation Truck Transportation Truck Transportation Transt and Ground Passenger Transportation Support Activities for Transportation Couriers and Messengers Warehousing and Storage Air Transportation Support Activities for Transportation Air Transportation Support Activities for Transportation Transit and Ground Passenger Transportation Support Activities for Transportation Transit and Ground Passenger Transportation Transit and Ground Passenger Transportation Transit and Ground Passenger Transportation Merchant Wholesalers Durable Goods Merchant Wholesalers Nondurable Goods Wholesale Electronic Markets and Agents and Brokers Truck Transportation Pipeline Transportation	Transportation Operations Transportation Operations Transportation Operations Transportation Operations	5301031 5302031 5302031 5303022	IstNLineSupvrs/Mgrs, Trans Machine Operators** Airline Pilots, Copilots, Flight Engineers Flight Attendants Bus Drivers, Transit & Intercity School Bus Drivers	267 290 196 459	8 35 09 22 96 36 32 137 32 18 145 05 6 47 03 11 8.9 09 1 1 1 09 0.5 2 14 14 18 146 22 6 46 19 5 41 13 6 46 2 6 47 13 231 86.5 132 3 12 01 285 98.2 191 1 05 01 88 42 3 151 5 28 164 189 41 2 411 41 32 2 100 79 73 6 05 08 588 46.3 597 1 01 28 39 31 85
Merchant Wholesalers, Nondurable Goods	488 492 493 424 425 481 482 484 485 488 481 488 488 488 488 488 488	Support Activities for Transportation Couriers and Messengers Warehousing and Storage Wholesale Trade Merchant Wholesalers Durable Goods Merchant Wholesalers, Nondurable Goods Wholesale Electronic Markets and Agents and Brokers Air Transportation Rail Transportation Truck Transportation Truck Transportation Support Activities for Transportation Couriers and Messengers Warehousing and Storage Air Transportation Support Activities for Transportation Support Activities for Transportation Transit and Ground Passenger Transportation Support Activities for Transportation Transit and Ground Passenger Transportation Scenic and Sightseeing Transportation Transit and Ground Passenger Transportation Merchant Wholesalers Durable Goods Merchant Wholesalers Durable Goods Merchant Wholesalers Nondurable Goods Wholesale Electronic Markets and Agents and Brokers Truck Transportation Pipeline Transportation	Transportation Operations Transportation Operations Transportation Operations Transportation Operations	5301031 5302031 5302031 5303022	IstNLineSupvrs/Mgrs, Trans Machine Operators** Airline Pilots, Copilots, Flight Engineers Flight Attendants Bus Drivers, Transit & Intercity School Bus Drivers	267 290 196 459	8 35 09 22 96 36 32 137 32 18 145 05 6 47 03 11 8.9 09 1 1 1 09 0.5 2 14 14 18 146 22 6 46 19 5 41 13 6 46 2 6 47 13 231 66.5 132 3 12 01 285 98.2 191 285 98.2 191 1 05 01 83 423 151 5 28 164 189 41 2 411 41 32 2 100 79 73 6 05 08 588 46.3 597 1 01 28 3 3 1 2 10 79 73 6 05 08 588 46.3 597
12 18 14 14 15 15 15 16 17 17 17 18 19 19 19 19 19 19 19	488 492 493 424 425 481 482 482 483 481 483 481 483 481 485 487 485 424 425 484 485 487 486 487 488 487 488 487 488 487 488 487 488 489 489 489 489 489 489 489	Support Activities for Transportation Couriers and Messengers Warehousing and Storage Wholesale Trade Merchant Wholesalers Durable Goods Merchant Wholesalers, Nondurable Goods Wholesale Electronic Markets and Agents and Brokers Air Transportation Truck Transportation Truck Transportation Truck Transportation Couriers and Messengers Warehousing and Storage Air Transportation Support Activities for Transportation Air Transportation Transit and Ground Passenger Transportation Support Activities for Transportation Air Transportation Transit and Ground Passenger Transportation Transit and Ground Passenger Transportation Transit and Ground Passenger Transportation Transit and Ground Passenger Transportation Merchant Wholesalers Durable Goods Wholesale Electronic Markets and Agents and Brokers Truck Transportation Pipeline Transportation Pipeline Transportation Support Activities for Transportation Pipeline Transportation Pipeline Transportation Support Activities for Transportation Couriers and Messengers Warehousing and Storage	Transportation Operations Transportation Operations Transportation Operations Transportation Operations	5301031 5302031 5302031 5303022	IstNLineSupvrs/Mgrs, Trans Machine Operators** Airline Pilots, Copilots, Flight Engineers Flight Attendants Bus Drivers, Transit & Intercity School Bus Drivers	267 290 196 459	8 35 09 22 96 36 32 137 32 18 145 05 6 47 03 11 8.9 09 1 1 1 09 0.5 2 14 14 18 146 22 6 46 19 5 41 13 6 6 46 2 6 47 13 231 86.5 132 3 12 01 285 98.2 191 1 05 01 83 423 151 5 28 164 189 41 2 411 41 32 2 100 79 73 6 05 08 588 46.3 597 1 01 28 39 31 85 19 15 56 28 22 53
Rail Transportation	488 492 493 424 425 481 482 484 485 488 491 488 481 488 481 485 487 486 487 486 487 486 487 487 488 487 488 489 489 489 489 489 489 489	Support Activities for Transportation Couriers and Messengers Warehousing and Storage Wholesale Trade Merchant Wholesalers Durable Goods Merchant Wholesalers, Nondurable Goods Wholesale Electronic Markets and Agents and Brokers Air Transportation Track Transportation Track Transportation Transit and Ground Passenger Transportation Support Activities for Transportation Couriers and Messengers Warehousing and Storage Air Transportation Support Activities for Transportation Air Transportation Support Activities for Transportation Transit and Ground Passenger Transportation Transit and Ground Passenger Transportation Scenic and Sightseeing Transportation Transit and Ground Passenger Transportation Merchant Wholesalers Durable Goods Merchant Wholesalers Nondurable Goods Truck Transportation Support Activities for Transportation Transit and Ground Passenger Transportation Transit and Ground Passenger Transportation Transit and Ground Passenger Transportation Merchant Wholesalers Nondurable Goods Merchant Wholesalers Transportation Support Activities for Transportation Support Activities for Transportation Support Activities for Transportation Couriers and Messengers Warehousing and Storage Merchant Wholesalers, Ourable Goods	Transportation Operations Transportation Operations Transportation Operations Transportation Operations	5301031 5302031 5302031 5303022	IstNLineSupvrs/Mgrs, Trans Machine Operators** Airline Pilots, Copilots, Flight Engineers Flight Attendants Bus Drivers, Transit & Intercity School Bus Drivers	267 290 196 459	8 35 09 22 96 36 32 137 32 18 145 05 6 47 03 11 8,9 09 1 1 4 02 1 96 36 2 14 14 18 146 22 6 46 19 5 41 13 6 46 2 6 47 13 231 86.5 132 3 17 01 285 98.2 191 1 05 01 83 42 3 151 5 2 8 164 189 41 2 411 41 32 2 100 79 73 6 05 08 588 46.3 597 1 01 28 39 31 85 19 15 56 22 52 53 58 84 25
Truck Transportation Transportation Transportation Transportation Truck Transportation Truck Transportation Truck Transportation Truck Transportation Truck Transportation	488 492 493 424 425 481 482 484 485 488 488 488 485 488 488	Support Activities for Transportation Couriers and Messengers Warehousing and Storage Wholesale Trade Merchant Wholesalers Durable Goods Merchant Wholesalers, Nondurable Goods Wholesale Electronic Markets and Agents and Brokers Air Transportation Rail Transportation Truck Transportation Truck Transportation Transt and Ground Passenger Transportation Support Activities for Transportation Couriers and Messengers Warehousing and Storage Air Transportation Support Activities for Transportation Support Activities for Transportation Transl and Ground Passenger Transportation Support Activities for Transportation Transl and Ground Passenger Transportation Scenic and Sightseeing Transportation Transl and Ground Passenger Transportation Merchant Wholesalers Durable Goods Merchant Wholesalers Nondurable Goods Wholesale Electronic Markets and Agents and Brokers Truck Transportation Pipeline Transportation Support Activities for Transportation Pipeline Transportation Support Activities for Transportation Couriers and Messengers Warehousing and Storage Merchant Wholesalers, Ourable Goods Merchant Wholesalers, Ourable Goods Merchant Wholesalers, Ourable Goods Merchant Wholesalers, Ourable Goods	Transportation Operations Transportation Operations Transportation Operations Transportation Operations	5301031 5302031 5302031 5303022	IstNLineSupvrs/Mgrs, Trans Machine Operators** Airline Pilots, Copilots, Flight Engineers Flight Attendants Bus Drivers, Transit & Intercity School Bus Drivers	267 290 196 459	8 35 09 22 96 36 32 137 32 18 145 05 6 47 03 11 8.9 09 1 1 1 02 1 05 2 14 14 18 146 22 6 46 19 5 41 13 6 46 2 6 47 13 231 86.5 132 3 12 01 285 98.2 191 1 05 01 83 423 151 5 28 164 18 41 2 411 41 32 2 100 79 73 6 05 08 18 46.3 597 1 01 28 39 31 85 19 15 56 28 22 53 39 31 85
A88 Support Activities for Transportation	488 492 493 424 425 481 482 484 485 487 488 488 487 488 487 488 487 488 489 489 492 493 424 425 484 485 487 487 488 487 487 488 487 487	Support Activities for Transportation Couriers and Messengers Warehousing and Storage Wholesale Trade Merchant Wholesalers Durable Goods Merchant Wholesalers, Nondurable Goods Wholesale Electronic Markets and Agents and Brokers Air Transportation Rail Transportation Truck Transportation Truck Transportation Support Activities for Transportation Couriers and Messengers Warehousing and Storage Air Transportation Support Activities for Transportation Support Activities for Transportation Air Transportation Support Activities for Transportation Transit and Ground Passenger Transportation Transit and Ground Passenger Transportation Transit and Ground Passenger Transportation Transit and Ground Passenger Transportation Transit and Ground Passenger Transportation Merchant Wholesalers Durable Goods Merchant Wholesalers Nondurable Goods Wholesale Electronic Markets and Agents and Brokers Truck Transportation Support Activities for Transportation Couriers and Messengers Warehousing and Storage Merchant Wholesalers, Ourable Goods Merchant Wholesalers, Ourable Goods Merchant Wholesalers, Ourable Goods Merchant Wholesalers, Ourable Goods Merchant Wholesalers, Ourable Goods Merchant Wholesalers, Ourable Goods Merchant Wholesalers, Ourable Goods Wholesale Electronic Markets and Agents and Brokers	Transportation Operations Transportation Operations Transportation Operations Transportation Operations	5301031 5302031 5302031 5303022	1stNlineSupvrs/Mgrs, Trans Machine Operators** Airline Pilots, Copilots, Flight Engineers Flight Attendants Bus Drivers, Transit & Intercity School Bus Orwers Truck Drivers, Heavy & Tractor Traller**	267 290 196 459	8 35 09 22 96 36 32 137 32 18 145 05 6 47 03 11 8,9 09 1 1 1 09 1 1 1 1 02 1 1 09 1 1 1 1 3 1 6 1 6 1 9 1 6 1 1 3 1 6 4 6 1 9 1 7 1 1 3 1 6 4 6 1 9 1 7 1 1 1 1 1 1 1 1 1 1 1 1 1 1 1 1 1 1
492 Couriers and Messengers 118 17 1 30 5 493 Warehousing and Storage 13 1 9 2 1 482 Rail Transportation Transportation Operations 53/04/21 Railroad Conductors & Yardmasters 65 57 90.1 1.73	488 492 493 424 425 481 482 483 481 488 481 483 481 483 481 483 484 485 487 487 488 487 489 492 493 484 485 487 487 488 487 488 487 488 488	Support Activities for Transportation Couriers and Messengers Warehousing and Storage Wholesale Trade Merchant Wholesalers Durable Goods Merchant Wholesalers, Nondurable Goods Wholesale Electronic Markets and Agents and Brokers Air Transportation Rail Transportation Truck Transportation Truck Transportation Support Activities for Transportation Couriers and Messengers Warehousing and Storage Air Transportation Support Activities for Transportation Air Transportation Support Activities for Transportation Air Transportation Support Activities for Transportation Air Transportation Transit and Ground Passenger Transportation Transit and Ground Passenger Transportation Transit and Ground Passenger Transportation Transit and Ground Passenger Transportation Transit and Ground Passenger Transportation Transit and Ground Passenger Transportation Transportation Proper Activities for Transportation Transportation Transportation Transportation Pipeline Transportation Pipeline Transportation Couriers and Messengers Warehousing and Storagers Warehousing and Storagers Warehousing and Storagers Rail Transportation Rail Transportation Rounders and Messengers Rail Transportation Rail Transportation	Transportation Operations Transportation Operations Transportation Operations Transportation Operations Transportation Operations	5301031 5302031 5303021 5303022	1stNlineSupvrs/Mgrs, Trans Machine Operators** Airline Pilots, Copilots, Flight Engineers Flight Attendants Bus Drivers, Transit & Intercity School Bus Orwers Truck Drivers, Heavy & Tractor Traller**	267 290 196 459	8 35 09 22 96 36 32 137 32 18 145 05 6 47 03 11 8.9 09 1 1 1 09 0.5 2 14 14 18 146 22 6 46 19 5 41 13 6 6 46 2 6 47 13 231 86.5 132 3 17 01 285 98.2 191 1 05 01 83 423 151 5 28 164 189 41 2 411 41 32 2 100 79 73 6 05 08 588 46.3 597 1 01 28 39 19 15 56 28 22 53 58 84 25 59 76 32 11 81 14
493 Warehousing and Storage 13 1 9 2 1 482 Rail Transportation Transportation Operations 53/04021 Railroad Conductors & Yardmasters 63 57 90.1 1.7 3	488 492 423 424 425 481 482 482 483 481 483 481 485 487 485 422 484 486 487 486 487 486 487 486 487 486 487 486 487 486 487 486 487 487 488 488 488 488 488 488	Support Activities for Transportation Couriers and Messengers Warehousing and Storage Wholesale Trade Merchant Wholesalers Durable Goods Merchant Wholesalers, Nondurable Goods Wholesale Electronic Markets and Agents and Brokers Air Transportation Truck Transportation Truck Transportation Truck Transportation Truck Transportation Couriers and Messengers Warehousing and Storage Air Transportation Support Activities for Transportation Air Transportation Air Transportation Transit and Ground Passenger Transportation Air Transportation Support Activities for Transportation Transit and Ground Passenger Transportation Transit and Ground Passenger Transportation Scenic and Sightseeing Transportation Transit and Ground Passenger Transportation Merchant Wholesalers Nondurable Goods Wholesale Electronic Markets and Agents and Brokers Truck Transportation Pipeline Transportation Support Activities for Transportation Couriers and Messengers Warehousing and Storage Merchant Wholesalers, Ourable Goods Merchant Wholesalers, Ourable Goods Merchant Wholesalers, Ourable Goods Merchant Wholesalers, Ourable Goods Merchant Wholesalers, Ourable Goods Merchant Wholesalers, Ourable Goods Merchant Wholesalers, Ourable Goods Merchant Wholesalers, Nondurable Goods Merchant Wholesalers, Nondurable Goods Merchant Wholesalers, Nondurable Goods Merchant Wholesalers, Nondurable Goods Merchant Wholesalers, Nondurable Goods Merchant Wholesalers, Nondurable Goods Merchant Wholesalers, Nondurable Goods Merchant Wholesalers, Nondurable Goods Merchant Wholesalers, Nondurable Goods Merchant Wholesalers, Nondurable Goods Merchant Wholesalers, Nondurable Goods Merchant Wholesalers, Nondurable Goods Merchant Wholesalers, Nondurable Goods Merchant Wholesalers, Nondurable Goods Merchant Wholesalers, Nondurable Goods Merchant Wholesalers, Nondurable Goods	Transportation Operations Transportation Operations Transportation Operations Transportation Operations Transportation Operations	5301031 5302031 5303021 5303022	1stNlineSupvrs/Mgrs, Trans Machine Operators** Airline Pilots, Copilots, Flight Engineers Flight Attendants Bus Drivers, Transit & Intercity School Bus Orwers Truck Drivers, Heavy & Tractor Traller**	267 290 196 459	8 35 09 22 96 36 32 137 32 18 145 05 6 47 03 11 8.9 09 1 1 1 09 0.5 2 14 14 18 146 22 6 46 19 5 41 13 6 6 46 2 6 46 19 5 41 13 221 86.5 132 3 12 01 225 98.2 191 1 05 01 23 42 3 151 5 28 164 189 412 411 441 32 2 100 79 73 6 05 08 588 46.3 597 1 01 28 39 31 85 19 15 56 28 22 53 58 84 25 59 76 32 12 18 14 14 10 05
Transportation Operations 5304031 Railroad Conductors & Yardmasters 63	488 492 493 424 425 481 482 484 485 488 481 488 485 481 488 485 487 481 488 485 487 487 487 487 488 487 487 488 488	Support Activities for Transportation Couriers and Messengers Warehousing and Storage Wholesale Trade Merchant Wholesalers, Durable Goods Merchant Wholesalers, Nondurable Goods Wholesale Electronic Markets and Agents and Brokers Alt Transportation Rail Transportation Truck Transportation Truck Transportation Truck Transportation Transt and Ground Passenger Transportation Support Activities for Transportation Couriers and Messengers Warehousing and Storage Air Transportation Support Activities for Transportation Support Activities for Transportation Transl and Ground Passenger Transportation Support Activities for Transportation Transl and Ground Passenger Transportation Scenic and Sightseeing Transportation Transl and Ground Passenger Transportation Merchant Wholesalers Durable Goods Merchant Wholesalers Nondurable Goods Wholesale Electronic Markets and Agents and Brokers Truck Transportation Support Activities for Transportation Pipeline Transportation Support Activities for Transportation Couriers and Messengers Warehousing and Storage Merchant Wholesalers, Nondurable Goods Merchant Wholesalers, Nondurable Goods Merchant Wholesalers, Nondurable Goods Merchant Wholesalers, Nondurable Goods Merchant Wholesalers, Nondurable Goods Merchant Wholesalers, Nondurable Goods Merchant Wholesalers, Nondurable Goods Merchant Wholesalers, Nondurable Goods Merchant Wholesalers, Nondurable Goods Merchant Wholesalers, Nondurable Goods Merchant Wholesalers, Nondurable Goods Merchant Wholesalers, Nondurable Goods Merchant Wholesalers, Nondurable Goods Merchant Wholesalers, Nondurable Goods Merchant Wholesalers, Nondurable Goods Merchant Wholesalers, Nondurable Goods Merchant Wholesalers, Nondurable Goods Merchant Wholesalers For Transportation Support Activities for Transportation	Transportation Operations Transportation Operations Transportation Operations Transportation Operations Transportation Operations	5301031 5302031 5303021 5303022	1stNlineSupvrs/Mgrs, Trans Machine Operators** Airline Pilots, Copilots, Flight Engineers Flight Attendants Bus Drivers, Transit & Intercity School Bus Orwers Truck Drivers, Heavy & Tractor Traller**	267 290 196 459	8 35 09 22 96 36 32 137 32 18 145 05 6 47 03 11 8.9 09 1 1 1 09 0.5 2 14 14 18 146 22 6 46 19 5 41 13 6 46 2 6 47 13 231 86.5 132 3 12 01 28 98.2 191 1 05 01 83 42 3 151 5 28 164 183 41 2 411 41 32 2 100 79 73 6 05 08 588 46.3 597 1 01 2 8 3 39 31 85 19 15 56 28 22 53 39 31 85 19 15 56 28 27 53 58 84 25 59 76 32 12 18 14 1 0.1 05 42 61 36 8 12 15
488 Support Activities for Transportation	488 492 493 424 425 481 482 483 481 483 483 485 487 485 487 487 487 488 489 492 493 484 485 487 487 488 488 488 488 488 489 489 489	Support Activities for Transportation Couriers and Messengers Warehousing and Storage Wholesale Trade Merchant Wholesalers, Nondurable Goods Merchant Wholesalers, Nondurable Goods Wholesale Electronic Markets and Agents and Brokers Air Transportation Rail Transportation Truck Transportation Truck Transportation Truck Transportation Support Activities for Transportation Couriers and Messengers Warehousing and Storage Air Transportation Support Activities for Transportation Support Activities for Transportation Transit and Ground Passenger Transportation Transit and Ground Passenger Transportation Transit and Ground Passenger Transportation Transit and Ground Passenger Transportation Transit and Ground Passenger Transportation Merchant Wholesalers Durable Goods Merchant Wholesalers Durable Goods Wholesale Electronic Markets and Agents and Brokers Truck Transportation Support Activities for Transportation Couriers and Messengers Warehousing and Storage Merchant Wholesalers, Nondurable Goods Merchant Wholesalers, Durable Goods Merchant Wholesalers, Durable Goods Merchant Wholesalers, Durable Goods Merchant Wholesalers, Nondurable Goods Merchant Wholesalers, Nondurable Goods Merchant Wholesalers, Nondurable Goods Merchant Wholesalers, Nondurable Goods Merchant Wholesalers, Nondurable Goods Merchant Wholesalers, Nondurable Goods Merchant Wholesalers, Nondurable Goods Merchant Wholesalers, Nondurable Goods Merchant Wholesalers, Nondurable Goods Merchant Wholesalers, Nondurable Goods Merchant Wholesalers, Nondurable Goods Merchant Wholesalers, Nondurable Goods Merchant Wholesalers, Nondurable Goods Merchant Wholesalers, Nondurable Goods Merchant Wholesalers, Nondurable Goods Merchant Wholesalers Surable Goods Merchant Wholesalers Surable Goods Merchant Wholesalers Surable Goods Merchant Wholesalers Surable Goods Merchant Wholesalers, Nondurable Goods Merchant Wholesalers, Nondurable Goods Merchant Wholesalers, Nondurable Goods Merchant Wholesalers, Nondurable Goods	Transportation Operations Transportation Operations Transportation Operations Transportation Operations Transportation Operations	5301031 5302031 5303021 5303022	1stNlineSupvrs/Mgrs, Trans Machine Operators** Airline Pilots, Copilots, Flight Engineers Flight Attendants Bus Drivers, Transit & Intercity School Bus Orwers Truck Drivers, Heavy & Tractor Traller**	267 290 196 459	8 35 09 22 96 36 32 137 32 18 145 05 6 47 03 11 8.9 09 1 1 1 02 1 09 0.5 2 14 14 18 146 22 6 46 19 5 41 13 6 46 19 5 41 13 231 66.5 132 3 12 01 285 98.2 191 285 98.2 191 1 05 01 83 423 151 5 28 164 189 41 2 411 41 32 2 100 79 73 6 05 08 588 46.3 597 1 1 01 28 33 31 85 19 15 56 28 22 53 58 84 25 59 7 6 32 12 18 14 1 0.1 05 42 61 36 8 12 15 1 18 171 305 1 18 171 305
	488 492 423 424 425 481 482 483 481 483 481 483 485 487 485 424 425 484 485 487 485 427 428 428 429 429 429 429 429 429 429 429	Support Activities for Transportation Couriers and Messengers Warehousing and Storage Wholesale Trade Merchant Wholesalers Durable Goods Merchant Wholesalers, Nondurable Goods Wholesale Electronic Markets and Agents and Brokers Air Transportation Truck Transportation Truck Transportation Truck Transportation Truck Transportation Couriers and Messengers Warehousing and Storage Air Transportation Support Activities for Transportation Air Transportation Air Transportation Support Activities for Transportation Transit and Ground Passenger Transportation Transit and Ground Passenger Transportation Transit and Ground Passenger Transportation Transit and Ground Passenger Transportation Transit and Ground Passenger Transportation Merchant Wholesalers Nondurable Goods Wholesale Electronic Markets and Agents and Brokers Truck Transportation Pipeline Transportation Support Activities for Transportation Couriers and Messengers Warehousing and Storage Merchant Wholesalers, Ourable Goods Merchant Wholesalers, Ourable Goods Merchant Wholesalers, Ourable Goods Merchant Wholesalers, Ourable Goods Merchant Wholesalers, Ourable Goods Merchant Wholesalers, Ourable Goods Merchant Wholesalers, Ourable Goods Merchant Wholesalers, Ourable Goods Merchant Wholesalers, Ourable Goods Merchant Wholesalers, Nondurable Goods Merchant Wholesalers, Nondurable Goods Merchant Wholesalers, Ourable Goods Merchant Wholesalers, Ourable Goods Merchant Wholesalers, Ourable Goods Merchant Wholesalers, Ourable Goods Merchant Wholesalers, Ourable Goods Merchant Wholesalers, Ourable Goods Merchant Wholesalers, Ourable Goods Merchant Wholesalers, Ourable Goods Merchant Wholesalers, Ourable Goods Merchant Wholesalers, Ourable Goods Merchant Wholesalers, Ourable Goods Merchant Wholesalers, Ourable Goods Merchant Wholesalers, Ourable Goods Merchant Wholesalers, Ourable Goods Merchant Wholesalers, Ourable Goods Merchant Wholesalers, Ourable Goods Merchant Wholesalers, Ourable Goods Merchant Wholesalers, Ourable Goods	Transportation Operations Transportation Operations Transportation Operations Transportation Operations Transportation Operations	5301031 5302011 5302031 5303022 5303022	1stNlineSupers/Mgrs, Trans Machine Operators** Airline Pilots, Copilots, Flight Engineers Flight Attendants Bus Drivers, Transit & Intercity School Bus Drivers Truck Drivers, Heavy & Tractor Trailer**	267 290 196 459 1,270	8 35 09 22 96 36 32 137 32 18 145 05 6 47 03 11 8.9 09 1 1 1 09 0.5 2 14 14 18 146 22 6 46 19 5 41 13 6 6 46 2 6 47 13 231 86.5 132 3 17 01 285 98.2 191 1 05 01 83 423 151 5 28 164 189 41 2 41 41 32 2 100 79 73 6 05 08 588 46.3 597 1 01 28 39 33 185 19 15 56 28 22 53 58 84 25 59 76 32 12 18 14 1 0.1 05 42 61 36 8 17 15 18 171 305 18 171 305 18 171 305

TRANSPORTATION, DISTRIBLE INDUSTRIES FOR PRINCIPAL OCCUPATION								5. 12.15.16.725.		
			Armaga Annual Juli	Avril 11 Competition						
tohury .	SOC CO de	SOC DE	Oppoint	Openings in Industry	2822 Pursess placcopalia 5		Medien Annual \$95 907	Education France	Espainance Entry (and	Theory forty love
Logistics Planning and Management Services	1173061	Porchasing Menagers *	78		1 1.	3 0 1 2 0 2	1	Bachelors degree	More than 5 yea	Tissic
				10	8:	6 05 4 01				
Warehousing and Distribution Center Operations	11F3071	Transportation Storage & Obtribution Managers**	120		1 0]	INgh school diploma or equivalent	More than 5 yea	Hone
		•		11	i 1.	0 02				
				11	5	1 07	1			
Health Safety and Environmental Management	13#1045	Compliance Officers +	94		,	1 01		Bathelors degree	None	ModerateFterm onFiheFjob training
					2	0 2	j			
Logistics Planning and Management Services	13F1081	Logisticisos**	161		1 0.0	6 02		Bachetor's degree	1 to 5 years	None
				2	0.5	6 03 5 01				
					1	6 01				
Warehousing and Distribution Center Operations	1767122	Industrial Engineers (Supply Chain Engineer)	184	1	0.1	0.1	\$77,526	Bachelor's degree	liore	None
Transportation Systems/Infrastructure Planning, Mgt. an	1773023	Electrical & Electronic Engineering Technicisms**	89	5	0. 5	02	*****	Associates degree	None	None
				27		5 13	ļ	-		
				9		12	1			
Logitika Planning and Nanagement Services	43/1011	istQline Supvrs/Mgrs, Office & Adm. Support Wkrs**	1,086	7	0.0	0 6	333 103	18gh school d'ploma or equivalent	1 to 5 years	None
				11 7		23				
				35	0.7 58.7	172				
Sales and Service	4354581	Reservation/Trans Ticket Agents & Travet Clarks	65	3	3.5			High school opioms or equivalent	None	Shortfterm onlitheljob training
	<u> </u>		···	3	45	0.9				
				21		2 1				
Sales and Service	49/5011	Cargo & Freight Agents (Route Planners)	225	3	0.3 1.7 8.3	15		High school d ploma or equivalent	None	Shortform onfisheffob training
				144	63 G	3 4 1 1 4				
				5	2.1 2.5	0.2				
				1 2	0.4	01				
Transportation Operations	4375032	Dispatchers**	207	3 37		26	S47 520	High school siploma or equivalent	None	ModerateFtermonFthefjobtralning
				16		2.4				
				17	12	0.3 0.4				
				6						
Warehousing and Oistribution Center Operations	4325061	Production, Planning, & Expediting Clerks**	201	1		04	\$46 716	High school d plama or equivalent	None	ModerateftermonFibefjobtraming
				3	1 4 0.5	0.6 0.3				
				92		3 2				
			}	18	27	17 02				
Warehousing and Dabibution Center Operations	4315071	Shipping, Receiving, & Traffic Clerks *	692	6	01 09 18	0.4		Nigh school diploma or equivalent	None	Sharifteim anfitheffah ire ang
			ļ	12 34 32	5	7.2				
FacTry and MobTe Equipment Maintenance	49F30L1	Altoraft Mechanics & Sarvice Technicians	31	1)1	D.7	0 23	\$67 122	Postsecondary non-Edegree award	None	Hone
				32		0.9				
FacErty and Mobile Equipment Maintenance	4973021	Automothe Body & Related Reprirers	165	1	0.5	0 1 G 1	\$51 224	High school d pioma or equivalent	None	Moderate Free monfthe Fjob training
				11 1 2	17 01					
Face by and Mobile Equipment Maintenance	49F3U23	Airtomothre Service Technicians & Stechanics*>	667	3	0.5 0.4	02	541 509	High school o'plama or equivalent	None	LongFterm onFtheFjob training
		ļ	į	5 1	08	0.9				
				21 5	106	01				
				1	0.7 53	0.2				
FacZity and Mobile Equipment Idaintenance	4913033	Bus & Truck Methanics & Diesel Eng. Specialists**	197	2 37	0.9 18.6	12 3.5	\$50 482	High school oʻpioma or equivalent	None	kong/term onFibeFjob trafning
	J		ŀ	10 3	16	2 6 0 6		-		

				F	4 18	u 1			
Facurty and Mobile Equipment Maintenance	43F3Q43	Rail Car Repairers	52	,,-	28 535 5	2	high school diploma or equivalent	None	largitum and the fide training
Facility and Mobile Equipment Maintenance	4953093	Tich Repairers & Changers	99	,	2 2.5 G		High school diploma or equivalent	None	ModerateFlermon/TheFjobtrain ng
Wavehousing and Dathbuton Center Operations	SIFIOIL	ls(QLinaSupros/Megs Prad/OperatingWorkers**	292	, -	8 37 0 4 1.5 0 1 0.4 0 1 0.3 0 1 0.5 0	559 877 9 559 877	Postsecondary confidence oward	1 to 5 years	Rene
Warehousing and Distribution Center Operations	5371021	IstQUine Suprity July To Holyers & Laborars	2312	<u></u>	20 4.6 0 23 9.9 0 4 1.6 0 11 0.4 0 111 A.9 0 8 3.5 0 22 9.6 3 32 1.5 7 3	9 3 2 2 551,041	15gh school diploms or equivalent	1 (o 5 years	Mone
Watehousing and Datribution Center Operations	59F1091	LatQUine Supers/Mgra Trans Asserbine Operation**	122	Ž	18 145 0 6 4.7 0 11 8.9 0 1 1 0 1 0 1 0 1 0 1 0 1 14 0 1 14 0 2 14 1 1 14 0 5 4 0 5 4 1 6 4 6	3 5 5 4 5 60 9 64 2 2 3	18gh school dydona or equivilent	£ta Syeàrs	Mone
Yransportation Operations	53F7011	Airline Pilots Copilots, Filight Engineers	267	7-	231 165 13 3 1.7 0		ligh school deplores or equivalent	1 to 5 years	Longitern onPublicab Uz ning
Transportation Operations	53F2031	Slight Atlandants	290	•-	285 982 19 1 05 0		High school diploms or equivalent	None	Moderateftermonftheljobtra n ng
Transportation Operations	53F3021	Bes Orivers Transit & intensity	196	5	83 423 15 5 28 16		High school dishoms or equivalent	None	ModeraleFtermonftheffobira n ng
Transportation Operations	53F3022	School But Drivers	459	1	189: 4L2 FL	1 \$30 403	High school if ploms or equivalent	None	Moderate flermon fiheljohtra n'ng
Transportation Operations	53F3032	Truck Orbein, Heavy & Truckor Yeafer**	1 270	,	41 32 100 7.9 7 6 0.5 0 588 46.3 59 39 32 8 45 1.5 5 2 8 2 2 5 5 2 8 12 5 5 2 8 12 5 5 2 8 12 5 5 2 8 12 5 5 5 2 8 12 5 5 5 2 8 12 5 5 5 5 2 8 12 5 5 5 5 6 12 5 5 5 6 12 5 5 5 6 12 5 5 6 12 5 5 6 12 5 5 6 12 5 5 6 12 5	545,349	Migh school diploma of equivalent	1 to 5 years	Saadikun aditeljis kui-eg
Transportation Operations		Truck Orlvers, Ughs & Delivery Services	692		53 84 2 53 76 3 12 18 1 1 0.1 0 42 6.1 3 8 12 1 118 171 39 13 1.5 2	5 5 5 5 534 141	Mgh whool diplama or equivalent	Hone	Shardlern anfithelijah Duking
Transportation Operations	53F4031	Ratinoad Conductors & Yardmesters	63	上	1 13 0		High school of pioms or equivalent	None	ModerateFlermonFlbeFjobtra ning

200	EALTH CARE NDUSTRIES FOR PRINCIPAL OCCUPATIONS IN THE NOR	ITHEASTERN REGION	je					
					Average Annusi Job	Annual Oscupation Openings in	2022 Percent of Occupation that is in this	2022 Percent of Employment in this industry that is this Occupation
NAICS 621	Duscription Ambulatory Health Care Services	Pathway	SOC Code	SOCTING	Openings	Industry 17	Industry 59	0.2
622	Hospitals	<u> </u>				17	6	03
623	Nursing and Residential Care Facilities	Health Informatics	11/3011	Administrative Services Managers **	281	7	2 5	0 2
624	Social Assistance					5	17	02
622	Hospitals		l			1	06	0
623 624	Nursing and Residential Care Facilities	Support Services	11)9051	Food Service Managers**	176	4	22	02
621	Social Assistance Ambulatory Health Care Services					90	0 3 30	0 13
622	Hospitais	1				109	36 4	21
623	Nursing and Residential Care Facilities	Health Informatics	1119111	Medical & Health Services Managers	299	32	108	11
624	Social Assistance					6	19	02
621	Ambulatory Health Care Services	-				17	29 1	0.4
622	Nursing and Residential Care Facilities	Support Services	21/1011	Substace Abuse/Bhvrl Dsrdr Counsirs**	58	5 13	8 4 22	01
524	Social Assistance	-				9	15 1	05
621	Ambulatory Health Care Services					41	30 4	0.6
622	Hospitals	Support Services	241404.4	Montal Health Courselows	125	14	10	03
623	Nursing and Residential Care Facilities	Sobbour services	21J1014	Mental Health Counselors**	135	24	17 6	07
624	Social Assistance					27	20 1	09
622 624	Hospitals Social Assistance	Support Services	21/1015	Rehabilitation Counselors	84	2 38	2 8 45 7	01
621	Social Assistance Ambulatory Health Care Services		+			38 27	25 1	18 05
622	Hospitals	1				30	28 4	08
623	Nursing and Residential Care Facilities	Support Services	21,11022	Medical Health Social Workers	106	16	15 1	07
624	Social Assistance					15	146	07
621	Ambulatory Health Care Services					21	8	0.4
622	Hospitals	Support Services	ort Services 2111093 Social & Human Services Assistants** 26	263	8	31	02	
623 624	Nursing and Residential Care Facilities Social Assistance					45 107	17 1 40 7	51
621	Ambulatory Health Care Services				107	183	01	
622	Hospitals	n	pport Services 21J1094 Community Health Workers 55		4	77	0 1	
623	Nursing and Residential Care Facilities	Support Services	pport Services 21J1094 Community Health Workers 55	3	57	01		
624	Social Assistance					16	28 7	0 4
621 622	Ambulatory Health Care Services Hospitals					5	3 2	01
623	Nursing and Residential Care Facilities	Support Services	2111099	Community/Social Services Specialists, All Other	115	4	38	01
624	Social Assistance					30	25 9	0.9
621	Ambulatory Health Care Services	Therapeutic Services	29#1011	Chiropractors	66	45	69 4	0 4
622	Hospitals	The appears of the second	257.0	- Chilophotoco	0.5	1	08	0
621	Ambulatory Health Care Services	Therapeutic Services	29/1041	Optometrists	69	53	763	0.4
622	Hospitals Ambulatory Health Care Services	<u> </u>				1 11	42	0 2
622	Hospitals	Therapeutic Services	29J1051	Pharmacists	250	63	25 3	13
623	Nursing and Residential Care Facilities					1	0.2	o
621	Ambulatory Health Care Services	Therapeutic Services	29/1071	Physician Assistants	73	52	71 4	1
622	Hospitals	•				14	196	04
621 622	Ambulatory Health Care Services Hospitals					43 29	39 9 26 2	07
623	Nursing and Residential Care Facilities	Therapeutic Services	29J1122	Occupational Therapists	109	10	9	03
624	Social Assistance		_			4	39	02
621	Ambulatory Health Care Services					225	56 3	18
622	Hospitals	Therapeutic Services	29/1123	Physical Therapists	399	100	25	1
623	Nursing and Residential Care Facilities				}	27	67	0.5
624 621	Social Assistance Ambulatory Health Care Services					5	76	01
622	Hospitals	Therapeutic Services	2911126	Respiratory Therapists	61	49	79 8	17
623	Nursing and Residential Care Facilities					3	41	01
621	Ambulatory Health Care Services					46	28 4	0 5
622	Hospitals	Therapeutic Services	29,1127	SpeechOLanguage Pathologists	163	22	13 6	0.3
623 624	Nursing and Residential Care Facilities Social Assistance			İ	}	8 7	49	02
624	Ambulatory Health Care Services					482	4 2 20 1	7.4
622	Hospitals				I	1,421	59 2	28 9
623	Nursing and Residential Care Facilities	Therapeutic Services	29J1141	Registered Nurses	2400	168	7	5 8
624	Social Assistance					22	09	08
	Ambulatory Health Care Services				Ţ	68	62	1
622	Hospitals Murcing and Pacification Cara Societies	Therapeutic Services	29J1171	Nurse Practitioners	109	28	25.4	06
	Nursing and Residential Care Facilities Social Assistance				-	3 1	24	01
			L	<u> </u>				لــــــــــــــــــــــــــــــــــــــ

t 1		ı	ı				22.2	ا مما
621 622	Ambulatory Health Care Services Hospitals	Diagnostic Services	29/2011	Med & Clinical Lab Technologists	101	33 58	32 3 57	07 16
621	Ambulatory Health Care Services		 			79	44 3	11
622	Hospitals	Diagnostic Services	29#2012	Medical & Clinical Lab Technicians	178	74	41 4	13
623	Nursing and Residential Care Facilities					1	05	0
621	Ambulatory Health Care Services					204	97 4	28
622	Hospitals	Therapeutic Services	29#2021	Dental Hyglenists	209	1	03	0
621	Ambulatory Health Care Services	Olagnostic Services	2912032	Diagnostic Medical Sanographers	65	26	39 9	0.4
622	Hospitals	Diagraper 26tAlC62	2312031	Diagnosite Medical Sullographers		36	55 8	07
621	Ambulatory Health Care Services	Diagnostic Services	29J2034	Radiologic Technologsts/Technicians	113	41	36 7	1
622	Hospitals					64	56 9	21
621	Ambulatory Health Care Services	Therapeutic Services	29J2041	Emergency Medical Techs & Paramedics	326	179 50	55	18
622	Hospitals					11	15 2 3 5	07
621 622	Ambulatory Health Care Services Hospitals	Therapeutic Services	29J2052	Pharmacy Technicians	301	49	16 2	1
623	Nursing and Residential Care Facilities	That appeare Services		,	502	1	02	0
621	Ambulatory Health Care Services					205	28 9	3
622	Hospitals	7 1	2012061	A Description	710	116	163	2 3
623	Nursing and Residential Care Facilities	Therapeutic Services	29/2061	Licensed Practical Nurses	710	278	39 1	91
624	Social Assistance					10	14	04
621	Ambulatory Health Care Services				73	35 4	0.9	
622	Hospitals	Health informatics	29/2071	Med Records & Health Info Technicians	206	77	37 6	13
623	Nursing and Residential Care Facilities					18	89	0.5
624	Social Assistance					1 69	0 4 53 4	0 05
621 621	Ambulatory Health Care Services Ambulatory Health Care Services					69	53 4	05
622	Hospitals	Health Informatics	29J2081	Opticians, Dispensing	129	1	04	0,5
622	Hospitals					1	04	0
621	Ambulatory Health Care Services				***************************************	20	30 3	01
621	Ambulatory Health Care Services	Health Informatics	29/9091	Athietic Trainers**	67	20	30 3	01
622	Hospitals	Agaith mormatics	2919031	Atmetic framers	67	8	12 6	01
622	Hospitals					8	12 6	01
621	Ambulatory Health Care Services					134	9	18
622	Hospitals	Therapeutic Services	3111014	Nursing Assistants	1491	364	24 4	66
623	Nursing and Residential Care Facilities					804 28	19	24.4
624 621	Social Assistance Ambulatory Health Care Services			***********	31	508	02	
622	Hospitals			11	17.8	01		
623	Nursing and Residential Care Facilities	Therapeutic Services	nerapeutic Services 31J2011 Occupational Therapist Assistants 61	13	20 5	02		
624	Social Assistance					2	31	0
621	Ambulatory Health Care Services					73	61 2	07
622	Hospitals	Therapeutic Services	31/2021	Physical Therapist Assistants	119	27	22 9	0.3
623	Nursing and Residential Care Facilities			,		14	12 1	03
624	Social Assistance					1	07	0
621	Ambulatory Health Care Services	Thornoute Sances	31/2022	Physical Therapist Aldes	106	72 22	67 9 21	0 5 6 2
623	Hospitals Nursing and Residential Care Facilities	Therapeutic Services	3112022	Physical Therapist Albes	100	8	73	01
621	Ambulatory Health Care Services					37	24 6	0.5
621	Ambulatory Health Care Services		31/9011			37	24 6	0.5
622	Hospitals	Health Informatics	3119011	Massage Therapists	152	1	06	0
622	Hospitals					1	06	Ð
621	Ambulatory Health Care Services	Therapeutic Services	3119091	Dental Assistants	247	236	95 4	41
622	Hospitals					2	0.7	0
621	Ambulatory Health Care Services	Health Informatics	31/9092	Medical Assistants	481	383 60	79 7 12 4	66 14
622 623	Hospitals Nursing and Residential Care Facilities	Health Informatics	2713/137	Michigal Wasiaranica	401	10	2	04
621	Ambulatory Health Care Services					39	58 9	0.9
621	Ambulatory Health Care Services]]		39	58 9	09
622	Hospitals	Health Informatics	31/9097	Phiebotomists	66	24	36 9	0.7
622	Hospitals					24	36 9	07
621	Ambulatory Health Care Services	*				49	22 5	03
622	Hospitals	Health Informatics	3119099	Healthcare Support Workers, All Other	217	74	33 9	06
623	Nursing and Residential Care Facilities					18	85	03
624 622	Social Assistance					3 11	16	01
623	Hospitals Nursing and Residential Care Facilities	Support Services	35/1012	1stOLine Svrs/Mgrs, Food Prep/Serv ** USE EMP	877	24	27	07
624	Social Assistance					4	05	01
	Ambulatory Health Care Services					55	11.8	06
621		N. M. K. C.	A217011	IIII and Account College	400	22	4 6	03
621 622	Hospitals		43J3011	Bill and Account Collectors**	468	4	08	01
	Hospitals Nursing and Residential Care Facilities	Health Informatics	ļ					
622		Health Informatics				1	02	0
622 623 624 621	Nursing and Residential Care Facilities Social Assistance Ambulatory Health Care Services	Health Informatics				368	40 6	5 3
622 623 624 621 622	Nursing and Residential Care Facilities Social Assistance Ambulatory Health Care Services Hospitals	Health Informatics	43J4171	Receptionists & Information Clerks **	907	368 34	40 6 3 7	53 06
622 623 624 621	Nursing and Residential Care Facilities Social Assistance Ambulatory Health Care Services		43J4171	Receptionists & Information Clerks **	907	368	40 6	5 3

HEALTH CARE INDUSTRIES FOR PRINCIPAL OCCUPA	TIONS IN	THE NORTHEASTERN REGION								
					2022 Percent	2022 Persont of				
Palhway	SOC Code	SOC THE	Average Annuel Job Openings	Annual Decapation Openings in Industry	of Occupation that is in this Industry	Employment in this industry that is this Occupation	Median Anaval	Education Entry Level	Expéritace Entry sevel	Training Entry Level
Health Informatics	1193011	Administrative Services Managers **	281	17 17 7 5	5 9 6 2 5 1 7	02 03 02 02	\$70,845	High school diploma or equivalen	1 to 5 years	None
Support Services	1199051	Food Service Managers**	176	1 4	0 6 2 2 0 3	0 02 0	\$48,164	High school digioma or equivalen	1 to 5 years	None
Health Informatics	1199111	Medical & Health Services Managers	299	90 109 32 6	30 36 4 10 8 1 9	13 21 11 02	\$100,758	Bachelor s degree	Моле	None
Support Services	2191011	Substnce Abuse/Bhvrl Osrdr Counsin:**	58	17 5 13	29 1 8 4 22 15 1	04 01 07 05	\$33,954	High school diploma or equivalen	None	Moderate9term on9the9job trainin
Support Services	2191014	Mental Health Counselors**	135	41 14 24 27	30 4 10 17 6 20 1	06 03 07 09	\$39,378	Master's degree	None	internship/residency
Support Services	2191015	Rehabilitation Counselors	84	38	2 8 45 7	01	\$34,975	Master's degree	Nane	None
Support Services	2191022	Medical Health Social Workers	106	27 30 16 15	25 1 28 4 15 1 14 6	05 08 07 07	\$53,590	Masser's degree	None	None
Support Services	2191093	Social & Human Services Assistants**	263	21 8 45 107	8 3 1 17 1 40 7	04 02 2 51	\$30,257	High school diploma or equivalen	None	Short9term on9the9job training
Support Services	2191094	Community Health Workers	55	10 4 3 16	18 3 7 7 5 7 28 7	01 01 01 04	\$35,788	High school diploma or equivalen	None	Short9term on9the9job training
Support Services	2191099	Community/Social Services Specialists, All Other	115	5 4 4 30	4 4 3 2 3 8 25 9	01 01 01	\$37,798	Master's degree	None	None
Therapeutic Services	2991011	Chiropractors	66	46 1	69 4 0 8	04	\$50,005	Doctoral or professional degree	None	None
Therapeutic Services	2991041	Optometrists	69	53 1	76 3 0 9	0 4 0	\$90,843	Doctoral or professional degree	None	None
The rapeutic Services	2991051	Pharmacists	250	11 63 1	4 2 25 3 0 2	02 13 0	\$121,701	Doctoral or professional degree	None	None
Therapeutic Services	2991071	Physician Assistants	73	52 14	71 4 19 6	04	\$86,551	Master's degree	None	None
Therapeutic Services	2991122	Occupational Therapists	109	43 29 10 4	39 9 26 2 9 3 9	07 06 09	\$80,670	Master's degree	None	None
Therapeutic Services	2991123	Physical Therapists	399	225 100 27 5	563 25 67	18 1 05 01	\$80,679	Doctoral or professional degree	None	None
Therapeutic Services	2991126	Respiratory Therapists	61	5 49 3	76 798 41	01 17 01	\$56,178	Associate's degree	None	Nane
Therapeutic Services	2991127	SpeechPlanguage Pathologysts	163	46 22 8 7	28 4 13 6 4 9 4 2	05 03 02 02	\$72,907	Master's degree	None	None
Therapeutic Services	2991141	Registered Nurses	2400	482 1,421 168 22	20 1 59 2 7 0 9	74 289 58 08	\$71,914	Associate's or Bachelor's degree	None	None
Therapeutic Services	2991171	Nurse Practitioners	109	68 28 3	62 25.4 2.4 0.8	1 06 01 0	\$92,698	Master's degree	Nane	None
Diagnostic Services	2992011	Med & Clinical Lab Technologists	101	33 58	32 3 57	07	\$59,681	Bachelor s degree	None	None
Diagnostic Services	2992012	Medical & Clinical Lab Technicians	178	79 74 1	44 3 41 4 0 5	11 13 0	\$42,546	Associate's degree	None	None
Therapeutic Services	2992021	Dental Hygienists	209	204	97.4 0.3	28	\$73,703	Associate s degree	None	None

	1		J	26	39.9	0.4			1	
Diagnostic Services	2992032	Diagnostic Medical Sonographers	65	36	55 8	07	\$76,570	Associate's degree	None	None
Diagnostic Services	2992034	Radiologic Technologats/Technicians	113	41 64	36 7 56 9	1 21	\$62,511	Associaté's degree	None	None
Therapeutic Services	2992041	Emergency Medical Techs & Paramedics	326	179 50	55 15 2	18 07	\$52,893	Postsecondary non9degree award	None	None
Therapeutic Services	2992052	Pharmacy Technicians	301	11 49	3 5 16 2	02	\$28,119	High school diploma or equivalen	None	Moderate9term on9the9job trainin
	ļ			205	0 2 28 9	- 0				
Therapeutic Services	2992061	Licensed Practical Nurses	710	116	16 3	23	\$48,251	Postsecondary non9degree award	None	None
				278 10	14	9 1 0 4		, , , , , , , , , , , , , , , , , , , ,	11-77-	11000
				73 77	35 4 37 6	09 13				
Health Informatics	2992071	Med Records & Health Info Technicians	206	18	89	05	\$37,419	Postsecondary non9degree award	None	None
				1 69	0 4 53 4	0				
Health Informatics	2992081	Opticians, Dispensing	129	69	53 4	0.5	\$33,556	High school diploma or equivalen	None	Long9term on9the9job training
	}			1	04	0				, ,
				20	30 3	01				
Health Informatics	2999091	Athletic Trainers**	67	20 8	30 3 12 6	01	\$42,663	Bachelor s degree	None	None
				134	12 6 9	01 18				
Therapeutic Services	3191014	Nursing Assistants	1491	364	24 4	66	\$24,449	Postsecondary non9degree award	None	None
merapedur services	3131014	(AUSING ASSISTANCE	1451	804 28	53 9 1 9	24 4 1	224,443	FUSCSECURIDATY ROHSOESIEE AWARD	Hone	None
				31	50 8	02				
Therapeutic Services	3192011	Occupational Therapist Assistants	61	11	17 8 20 5	01	\$61,757	Associate's degree	None	None
				2	3 1	0				
				73 27	61 2 22 9	07				
Therapeutic Services	3192021	Physical Therapist Assistants	119	14	121	03	\$55,267	Associate's degree	None	None
				72	07 679	05				
Therapeutic Services	3192022	Physical Therapist Aides	106	22 8	21 73	02 01	\$26,292	High school diploma or equivalen	None	Moderate9term on9the9job trainin
				37	24 6	0.5				
Health Informatics	3199011	Massage Therapists	152	37 1	24 5 0 6	0.5	\$26,951	Postsecondary non9degree award	None	None
				1	06	0				
Therapeutic Services	3199091	Dental Assistants	247	236 2	95 4	4 1 0	\$37,044	Postsecondary non9degree award	Nane	None
				383	79 7	66	Ćau aau			
Health informatics	3199092	Medical Assistants	481	10	12.4	04	\$31,227	High school diploma or equivalen	None	Moderate9term on9the9job trainin
				39 39	58 9 58 9	09				
Health Informatics	3199097	Phiebotomists	66	24	36 9	07	\$34,874	Postsecondary non9degree award	None	None
				24 49	36 9 22 5	07				
Health Informatics	3199099	Healthcare Support Workers, All Other	217	74	33.9	0.6	\$35,762	High school diploma or equivalen	None	Short9term on9the9job training
		,,,,		18 3	85 16	03	,,			
				11	12	02				
Support Services	3591012	1stPUne Svrs/Mgrs, Food Prep/Serv ** USE EMP	877	-24	27 05	07 01	\$27,939	High school diploma or equivalen	1 to 5 years	None
				55	11 8	06				
Health Informatics	4393011	Bij) and Account Collectors**	468	4	08	03 01	\$36,378	High school diploma or equivalen	None	Moderate9term pn9the9job trainin
	ļ			368	0 2 40 6	0 5 3				
Health Informatics	4394171	Receptionists & Information Clerks **	907	368	37	06	\$27,591	High school diploma or equivalen	None	Short9lerm on9the9job training
· · · · · · · · · · · · · · · · · · ·	7554174	viewel-variation or un activitibility effected	507	26 18	29	08 06	451,331	way sentest advente or edoration	.tone	элольный опринерую тапиня
	1			L						

.141		изын⊢ыч)RTHFA	ST REGION	ATTENDED TO SERVICE	100
	USTRIES FOR PRINCIPAL OCCUPATIONS I	Average Annual Job		S I REGION	Annual Occupational Openings in	2022 Perc
SOC Code	SOC TREE	Openings	HAKS	OFSCRIPTION	todustry	of occupat
	}		522	Credit intermediation and related activities	24	41
			524 551	Insurance carriers and related activities	47	8 2
		1	611	Management of companies and enterprises Educational services state, local, and private	42	73
1551121	Computer Systems Analysts	574	5241	Insurance carriers	26 42	74
			5415	Computer systems design and related services	166	28 9
		1	5416	Management scientific and technical consulting services	22	39
		1	9992	State government, excluding education and hospitals	21	36
			522	Credit Intermediation and related activities	5	83
			523	Securities, commodity contracts, and other financial investments and	3	44
			524	Insurance carriers and related activities	2	39
551122	Information Security Analysts	64	551	Management of companies and enterprises	4	67
.,,,,,,,	anorometer security Analysis	01	5221	Depository credit intermediation	4	59
		1	5231	Secumbes and commodity contracts intermediation and brokerage	2	38
			5415	Computer systems design and related services	21	32 1
		ļ <u> </u>	5416	Management, scientific and technical consulting services	4	63
		1	524	Insurance carriers and related activities	26	36
551131	Computer Brown mary	710	551	Management of companies and enterprises	25	35
.351151	Computer Programmers	718	5112 5415	Softwarepublishers Computer content declar and related reporter	39	54
		1	5415	Computer systems design and related services Employment services	292	40 6 3 9
		 	334			35
		1	524	Computer and electronic product manufacturing Insurance carriers and related activities	28 42	5 2
		1	551	Management of companies and enterprises	35	43
551132	Software Developers Applications	812	5112	Software publishers	65	80
			5241	insurancecarriers	36	4.4
			5415	Computer systems design and related services	316	98 9
			5416	Management, scientific, and technical consulting services	33	41
			334	Computer and electronic product manufacturing	50	108
			423	Merchant wholesalers durable goods	17	3 7
			5112	Softwarepublishers	32	69
551133	Software Developers, Systems Software	467	5413	Architectural, engineering, and related services	21	4 5
		Ì	5415	Computer systems design and related services	177	37.8
i			5416	Management, scientific and technical consulting services	23	4 9
			5417	Scientific research and development services	16	35
			519	Otherinformation services	6	57
			611	Educational services state local, and private	6	5 2
551134	WebDevelopers	110	813	Religious, grantmaking, civit, professional and similar organizations	5	48
			5415	Computer systems design and related services	21	19 1
			5416	Management, scientific, and technical consulting services	5	41
		l i	522	Credit intermediation and related activities	5	39
			524	Insurance carriers and related activities	8	67
. i			551	Management of companies and enterprises	8	6.6
551141	Database Administrators	120	611	Educational services state local, and private	31	8.8
			5241	Insurancecarners	6	5 4
			5415	Computer systems design and related services	24	20 4
		-	5416	Management, scientific, and technical consulting services	5	44
			517	Telecommunications	11.	39
			524 551	Insurance Carriers and related activities Management of companies and enterprises	12	4 4 5 2
S1142	Network & Computer Sys Administrators	284	611	Educational services, state local and private		10 4
			5415	Computer systems design and related services	53	18 8
			5416	Management, scientific and technical consulting services	10	35
			517	Telecommunications	12	94
}			518	Data processing, hosting and related services	5	39
İ			524	Insurance carriers and related activities	7	51
i			551	Management of companies and enterprises		49
			611	Educational services state local and private	5	3.9
51143	Computer Network Architects	129	5171	Wiredtelecommunications carriers	9	66
			5241	Insurancecarriers	6	46
			5413	Architectural engineering, and related services	5	3 5
ĺ			5415	Computer systems design and related services	41	31.8
		[5416	Management, scientific, and technical consulting services	6	50
T		T	423	Merchant wholesalers, durable goods	26	5 2
- 1			551	Management of companies and enterprises	22	44
\$1151	Computer User Support Specialists	502	612	Educational services, state, local, and private	64	12 7
-1131	**************************************	332	5112	Software publishers	22	43
		Ī	5415	Computer systems design and related services	123	24 6
			5613	Employment services	18	36
			423	Merchant wholesalers, durable goods	4	43
J			517	Telecommunications	8	73
		Ī	551	Management of companies and enterprises	5	48
51152	Computer Network Support Specialists	103	611	Educational services state focal, and private	7	70
Ì	1	[622	Hospitals state, local, and private	4	3 7
			5171	Wired telecommunications carriers	5	5 1
Ī	1		5415	Computer systems design and related services		25 2

MANUFACTURING

NORTHEAST REGION EDUCATIONAL SUPPLY DATA - TOP OCCUPATIONS WITH OPENINGS IN COMBINED INDUSTRIES

		MALSUFFLY DATA — FOR OCCUPATIONS WITH OFENI		
Occupation	Program Code (CIP)	Program Title	FY 2014 Completers	Degree Type
Team Assemblers	No Related	Program of Study for This Occupation		_
	48.0501	Machine Tool Technology		
		Callege of Lake County	6	< 1Yr Cert
		College of Lake County	1	Associate
Machinists**	Community	Elgin CC	2	112 Yr Cert
ComputerSControlled Machine Tool	Colleges	cigni CC	1	Associate
Operators**		Kankakee CC	2	112 Yr Cert
		Prairie State College	2	112 Yr Cert
	48.0503	Mach Shop Technology	No	Programs in this EDR*
Packaging & Filling Machine Operators & Tenders	No Related	Program of Study for This Occupation		
Food Batchmakers	No Related	Program of Study for This Occupation		
	11.0102	Artificial Intelligence	No	Programs in this EDR*
	11.0103	Information Technology		
S. 6		CCC1Harold Washington College	4	Associate
Software Developers, Systems Software**		CCC1Truman College	6	Associate
		CCC1Kennedy1King College	4	Associate
	1	CCC10live Harvey College	7	Associate
		CCC1Daley College	3	Associate
	Community	CCC_Wright College	6	Associate
	Colleges	College of Lake County	3	Associate
		Kankakee CC	1	Associate
		McHenry County College	6	Associate
`\		Morton College	1	Associate
		Oakton CC	2	Associate
		Prairie State College	7	Associate
	Public Universities	Northern IL University	36	Masters

	DePaul University	24	Bachelor			
	Elmhurst College	8	Bachelor			
	IL Institute of Technology	24	Bachelor			
Independent Not For Profit Universities	В	95	Masters			
Onversions .	Loyola University of Chicago	22	Masters			
	Robert Morris of IL	32	Bachelor			
	University of St Francis	5	Bachelor			
		220	Bachelor			
Independent	American Intercontinental University Online	102	Masters			
For Profit Universities	Confued Down ACharacter	3	Associate			
	Sanford Brown1Chicago	5	Bachelor			
11.0102	Artificial intelligence	No Programs in this EDR*				
11.0201	Computer Programming, General					
	Harper College	25	< 1 Yr Cert			
	Joliet Junior College	10	Associate			
	Kıshwaukee College	1	< 1 Yr Cert			
	McHenry County College	1	112 Yr Cert			
Community Colleges	Moraine Valley CC	7	< 1 Yr Cert			
	Oakton CC	1	Associate			
	Prairie State College	3	< 1 Yr Cert			
	Waubonsee CC	4	< 1 Yr Cert			
	wauuonsee CC	3	< 1 Yr Cert			
Independent	De Paul Hauseren	42	Bachelor			
Not For Profit Universities	DePaul University	10	Masters			
Out of State Universities	University of Phoenix (AZ)	3	Bachelor			
11.0202	Computer Programming, Specific Applications					
	Callage of Dullage	22	< 1 Yr Cert			
1,777	College of DuPage	5	Associate			
Community	College of Lake County	5	< 1 Yr Cert			
• • •						

Colleges	College of Lake County	2	Associate
	McHenry County College	2	<1 Yr Cert
1	Moraine Valley CC	11	< 1 Yr Cert
Independent		1	Bachelor
Not For Profit Universities	DePaul University	12	Masters
11.0401	Information Science/Studies		
	CCC1Washington College	27	< 1 Yr Cert
		32	< 1 Yr Cert
1	CCC1Truman College	6	112 Yr Cert
Ī	CCC1Kennedy1King College	17	< 1 Yr Cert
	CCC1Maicolm X College	3	< 1 Yr Cert
	coctol 41 Cillian	17	< 1 Yr Cert
	CCC10Ive1Harvey College	6	112 Yr Cert
Community	CCC1Daley College	25	< 1 Yr Cert
Colleges		39	< 1 Yr Cert
	CCC1Wright College	6	112 Yr Cert
Ī	Harper College	11	Associate
	Oakton CC	9	< 1 Yr Cert
	Co. Culturbus Coll of Control	27	< 1 Yr Cert
	So. Suburban Coll of Cook County	4	Associate
	Table College	2	< 1 Yr Cert
	Triton College	2	Associate
	Benedictine University	4	Bachelor
Ī		18	Bachelor
	DePaul University	154	Masters
	Elmhurst College	4	Bachelor
Independent Not For Profit Universities	National1Louis University	1	Bachelor
	Alasthuustava Hausester	5	Bachelor
	Northwestern University	57	Masters

	Oliver Nazarene University	5	Bachelor
	University of Illinois Chicago	33	Bachelor
11.0701	Computer Science		
	Chicago State I Invigrenty	6	Bachelor
	Chicago State University	18	Masters
	Courses State Hause-th	27	Bachelor
	Governors State University	10	Masters
	North cost on II display to	49	Bachefor
Public Universities	Northeastern IL University	15	Masters
	Northern II Hansaratti	64	Bachelor
	Northern IL University	62	Masters
		73	Bachelor
	University of IL Chicago	110	Masters
		11	Dr Research
	Aurora University	10	Bachelor
	Benedictine University	3	Bachelor
		56	Bachelor
	DePaul University	66	Masters
		4	Dr Research
	Dominican University	9	Bachelor
7,000	Elmhurst College	9	Bachelor
		26	Bachelor
	IL Institute of Technology	177	Masters
		3	Dr Research
	Lake Forest College	5	Bachelor
Ī	Lewis University	24	Bachelor
	Loyola University of Chicago	11	Masters
Independent Not For Profit	North Central College	13	Bachelor
- F		29	

]	Northwestern University	45	Masters		
			9	Dr Research		
		Olivet Nazarene University	4	Bachelor		
			24	Bachelor		
		Roosevelt University	2	Masters		
	1	St Xavier University	12	8achelor		
		Trınıty Christian College	2	Bachelor		
			18	Bachelor		
		University of Chicago	76	Masters		
			5	Dr Research		
		University of St Francis	2	Bachelor		
		Wheaton College	1	Bachelor		
	14.0901	Computer Engineering, General				
	Public Universities	University of IL Chicago	22	Bachelor		
	Independent Not For Profit Universities	t For Profit	31	Bachelor		
			16	Masters		
			2	Dr Research		
			15	Bachelor		
			16	Masters		
			2	Dr Research		
Software Developers, Systems Software**	14.0903	Computer Software Engineering	No Programs in this EDR*			
Jystemis software	15.1204	Computer Software Technology				
	Community	Oakton Community College	3	< 1 Yr Cert		
	Colleges	Prairie State College	2	< 1 Yr Cert		
Chemical Plant &	41.0301	Chemical Technology				
System Operators**	Community Colleges	CCC1Truman College	1	Associate		
Inspectors, Testers,	15.0702	Quality Control Technology				
Sorters & Weighers	Community Colleges	CCC1Daley College	2	< 1 Yr Cert		
	47.0303	Industrial Mechanics & Maint Technology				
		Industrial Mechanics & Maint Technology				

		CCC4Dalay Callege	1	< 1 Yr Cert	
		CCC1Daley College	3	Associate	
		College of Lake County	1	< 1 Yr Cert	
		Flan Community College	39	< 1 Yr Cert	
	Community Colleges	Elgin Community College	2	Associate	
		Joliet Junior College	6	< 1 Yr Cert	
Industrial Machinery			6	112 Yr Cert	
Mechanics**			7	Associate	
		Kankakee CC	2	< 1 Yr Cert	
		NOTINGAGE CC	1	112 Yr Cert	
			Moraine Valley CC	1	112 Yr Cert
		Prairie State College	5	112 Yr Cert	
			36	< 1 Yr Cert	
		Waubonsee Community College	1	112 Yr Cert	
			1	Associate	

Notes: Kankakee Community College overlaps with the East Central EDR
* Potential supply. College of Lake County, Elgin Community College, Kankakee Community College, Moraine Valley Community College, Oakton Community College, Prairie State College, So Suburban College of Cook County, Triton College, and Waubonsee College reported enrollment in 48 9999 (< 1 Yr Cert) of 130 students
** denotes occupations which occur in multiple clusters/pathways

TRANSPOR	TATION	I, DISTRIBUTION & LOGISTI	cs		
NORTHEAST REC	ION EDU	CATIONAL SUPPLY DATA TOP OCCUPATION	ONS WITH	OPENINGS IN COMBIN	IED INDUSTRIES
Occupation	Program Code (CIP)	Program Title	FY 2014 Completers	Degree Type	WIOA Eligible Training Providers
Truck Drivers, Heavy & Tractor Trailer**	49 0205	Truck/Bus Driver/Comm'l Vehicle Oper			
Truck Drivers, Light & Delivery Services	Community	CCC"Olive Harvey College	2,973*	< 1 Yr Cert	
School Bus Drivers	Colleges	Elgin Community Cailege	38	< 1 Yr Cert	
Flight Attendants	49 0106	Alriine Flight Attendant	No	Programs in this EDR	
Shipping, Receiving, & Traffic Clerks**	No Ref	ated Program of Study for This Occupation			
	52 0408	Gen'i Office Occs/Clarical Services			
		Kishwaukee	11	1"2 Yr Cert	
Cargo & Freight Agents (Route Planners)	Community Colleges	Morton	4	< 1 Yr Cert	
		Eigin CC	2	< 1 Yr Cert	
	52,0410	Traffic/Customs/Transp Clerk/Tech	No	programs in the EDR	

HEALTH C		ucational supply data — Top Occupa	TIONS WIT	H OPENINGS IN COME	INED INDU	JATRIES		
Occupation	Program Code (CIP)	Program Title	FY 2014 Completers	Degree Τγρο	Program Code (CIP)	Frogram Yitle	FY 2014 Completers	Degree Type
	51,3801	Registered Hursing Related Programs						
		CCC"Truman Coli	143	Associate	DePaul Unit	*		
		CCC MakedmiX	62	Associate	51.3804	Norse Avesthelist	94	Masters
		ccc Daley Coll	74	Associate	51 3805	Family Practice Nursing	10	Post Mistr Cest
		CCC"Wright Coll	45	Associate	51 3818	Mursing Practice	1	Dr Profil Prac
		Coll of DuPage	115	Associate	Elmhurst Co	Stege		
		Coll of Lake County	BS	Associate	51 3813	CEnical Hurse Specialist	62	Bachelor
		Ωpn ¢¢	96	Associate	51 3820	Clirical Hurse Leader	24	Masters
		Harper College	101	Associate	Layofa IAVV	Chkago		
		Johet Jr Callege	125	Associate	51 3502	Noise Administration	12	Masters
	Community Colleges	Kankakee CC	49	Associate	51 9803	Adult Health Mursing	15	Mesters
		Kishwaukee College	66	Associate			37	Masters
		McHenry County College	35	Associate	51 3805	Family Practice Nursing	6	Post Mistr Cert
		Moraline Valley CC	82	Associate	51.3608	Hursing Science	5	Dr Research
		Morton College	22	Associate	51 3818	Hursing Practice	,	Dr Research
		Oakton CC	80	Associate	\$1 3813	Clincal Hurse Specialist	9	Masters
		Praine State College	60	Associate	51.3814	Critical Care Horsing	11	Masters
		So. Suburban Coti ol Cook Co.	29	Associate	51 3818	Women's Health Nursing	2	Alasters
		Traton Codege	n	Associate	51.3822	Women's Health Mussing	2	Masters
	}	Waubornee CC	87	Associate	51 3899	Reg Hursing, Nursing Admin, Hursing	3	Past Mstr Cert
			28	Bachelor	51 9999	Health Profs & Related Clinical Sciences Other	1	Masters
		Chicago State Urzv	1	Masters	Univ of SL F	nrv of SL Frances		
	Pubix	Gavernors State Univ	66	Bachelor	51 3802			Masters
	Universities	Northern It Univ	227	Bachelor	l			
		Univ of IE Chicago	212	Bachelor	51 3818	Mursing Practice	2	Doctoral Other
glsteredNurses			114	Bachelor		Governors State Uppy		· · · · · · · · · · · · · · · · · · ·
		Aurora Ursv	6	Masters	51.3605	Family Practice Hursing	10	Post Mair Cert
		Benedichne Urav	123	8achelor	51 3808	Nursing Science	73	tdasters
		Concorda Uray Chkago	0	Bachelor	\$1 3818	Mursing Practice	12	Dr Prof Practice
		DePaul Univ	94	Masters		Houthern It Univ		Di Fior Freder
		Elenhurst Coll	0	Bachelor	51.3808	Nursing Science	62	Masters
			203	Bachelor	ļ		• • • • • • • • • • • • • • • • • • • •	
>		tens thre			Unity of it Ch	mato.		
		Loyola Univ Chicago	279	Bachelor			1	Post BA Cert
			9	Masters	51.3808	Hursing Science	193	Masters
	independera Not For Profit	March Park Univ	107	Bachelor			12	Dr Research
	Universities	Olivet Rezerone	191	Bachelor	51 3818	Mursing Practice	17	Dr Profil Prac
			154	Masters	51 9999	Health Profs & Related Clinical Sciences, Other	32	Musters
		Resurrection Univ	158	Bachelor	tawis Univ			
			51	Masters	51.3803	Adult Health Mursing	1	Post Mstr Cert
		Robert Morns	*	Associate	North Park U	Inv		
		St Xaver	125	Bachelor	51 3805	Family Practice Nursing	1	Post Mate Cert
		Trinty Christian Coll	40	Bachelor	51 3808	Hursing Science	18	Masters
			111	Bachelor	51-3821	Gerlatric Rutsing	1	Post Matr Cert
		Unive of St. Francis	1	Post BA Cert	51 3808	thursing Science	152	Masters
			62	Musters	Rosalind Fran	nitan		***************************************
		gneruli To BoD studenA	38	Associate	51 3804	Nurse Anesthelist	22	Masters
ĺ	Independent for Profit	Horthwestern Coll * Southwest	1?	Associate	51.3805	Family Practice Hursing	16	Post Mstr Cert
l	Universities	Chamberlain Coll of Hursing*	4 286	Bachelor	51 3508	Mursing Science	64	Masters
ļ			656	Masters	No Shores H	ith Sys Sch of Husse Anesth		
	Out of State	ITT Tech Institute Oxland Pack	79	Associate	51.3604	Nurse Anesthetist	19	Past BA Cert

HEALTH CARE

NORTHEAST REGION EDUCATIONAL SUPPLY DATA - TOP OCCUPATIONS WITH OPENINGS IN COMBINED INDUSTRIES

Occupation	Program Code (CIP)	Program Title	FY 2014 Completers	Degree Type
	51.2601	Health Aide		
	-	Coll of DuPage	47	< 1Yr Cert
	Community Colleges	Moraine Valley CC	14	< 1Yr Cert
		Oakton CC	1	< 1Yr Cert
	51.3902	Nurse Aide		
		Coll of DuPage	334	< 1Yr Cert
		Coll of Lake County	670	< 1Yr Cert
		Elgan CC	57	< 1Yr Cert
		Harper College	696	< 1Yr Cert
		Joliet	4	< 1Yr Cert
Nursing Assistants	Community Calleges		10	< 1Yr Cert
		Kankakee CC	37	1D2YrCert
		Kıshwaukee Coilege	181	1D2YrCert
		McHenry Co Coll	287	1D2YrCert
		Morton College	39	1D2YrCert
		Oakton CC	147	1D2YrCert
!		Prairie State College	104	1D2YrCert
		Triton College	123	1D2YrCert
		Waubonsee CC	279	1D2YrCert
	Indep For	Midwestern Career Coll	10	1D2YrCert
	Profit	Solex College	16	1D2YrCert
	51.0710	Med Office Asst/Specialist	Programs in this EDR	
	51.0712	Medical Reception/Receptionist.		
	Community	Coll of Lake County	48	<1 Yr Cert
	Colleges	Morton College	9	<1 Yr Cert
	51 0713	Medical Insurance Coding Specialist/Coder		

	CCCDTruman College	40	<1 Yr Cert
	CCCDDaley Coffege	16	<1 Yr Cert
	College of DuPage	18	<1 Yr Cert
	Harper College	27	1D2YrCert
	Johet Jr College	29	1D2YrCert
Community	Kankakee CC	16	1D2YrCert
Colleges	Kıshwaukee College	4	<1 Yr Cert
	McHenry Co College	23	<1 Yr Cert
	Moraine Valley CC	25	1D2YrCert
	Oakton CC	19	<1 Yr Cert
	So. Suburban Coll of Cook Co	20	1D2YrCert
	Waubonsee CC	9	1D2YrCert
51.0716	Med Admin/Exec Assistant & Med Secretary.		
	CCCDTruman College	3	<1 Yr Cert
Community	Harper College	12	<1 Yr Cert
Colleges	ugi hei CoueRe	20	Associate
	Waubonsee CC	17	<1 Yr Cert
51.0801	Med/Clinical Assistant		
:	CCCDOlive Harvey	23	<1 Yr Cert
	CCCDWright	12	1D2YrCert
	Coll of DuPage	13	1D2YrCert
	Call of Lake County	18	1D2YrCert
Community Colleges	Coll of Lake County	10	Associate
	Harper College	38	1D2YrCert
	Moraine Valley CC	25	1D2YrCert
	So Suburban Coll of Cook Co.	17	1D2YrCert
	Waubonsee CC	6	1D2YrCert
ndep Not For	Robert Morris Univ	66	Associate
	Coyne College	28	1D2YrCert

Medical Assistants

		Coyne College	33	Associate
		Fox College		1D2YrCert
				Associate
		Lincoln Coll of Technology	91	1D2YrCert
	Indep For	Midwestern Career Coll	21	Associate
	Profit	Northwestern CollDChicago	21	Associate
		Northwestern CollDSouthwest	24	Associate
		Westwood CollDChicago Loop	49	1D2YrCert
		WestwoodCollDDuPage	37	1D2YrCert
		Westwood Coll DO'Hare	49	1D2YrCert
		Westwood CollDRiver Oaks	89	1D2YrCert
	Out of State	Chicago ORT Tech Institute	16	<1 Yr Cert
	51.0809	Anesthesiologist Asst	No Programs in this EDR	
	51.0813	Chiropractic Asst/Technician	No Programs in this EDR	
	51.3901	Licensed Practical Nursing	*	
		CCCDWright Coil	81	1D2YrCert
		Coll of DuPage	37	1D2YrCert
		Elgin CC	107	1D2YrCert
Licensed Practical	Community	Harper College	17	1D2 Yr Cert
Nurses	Colleges	Joliet Jr College	98	1D2YrCert
		Kankakee CC	18	1D2YrCert
		Moraine Valley CC	18	1D2YrCert
		Morton College	39	1D2YrCert
	Indep For Profit	Ambria Coll of Nursing	95	1D2YrCert
Receptionists & Information Clerks **	52.0406	Receptionist	No	Programs in this EDR